

Lao People's Democratic Republic *Prime Minister Office*

National Leading Committee for Rural Development and Poverty Eradication

Poverty Reduction Fund

Quarterly Progress Report April - June 2011

Nahaidiew Rd, P.O. Box 4625 Vientiane, Lao PDR

Tel: 021 261479 021 261480 Fax: 021 261481

Website: <u>www.prflaos.org</u> Mail: <u>prflao@laotel.com</u> **Program Management Team**

Prepared by: Monitoring and Evaluation Team Vientiane, August 2011

1. Sub	projects Planning and Implementation	1
1.1	Cycle VII implementation Progress	1
1.2	Main issues	2
1.3	Cycle VIII Implementation Progress	4
1.4	Analysis and Comparison between Cycle VIII and Previous Cycles	5
1.5	Main issues	7
2. Fee	dback and Resolution Mechanism	7
3. Dis	aster Risk Management (DRM)	8
4. PRI	F Assessments	8
5. Coo	operation and Coordination Agreement with lines ministries and agencies	
6. Coo	pperation and Partnerships	
6.1	Preparation of the PRF II	
6.2	Japan Social Development Fund (JSDF)	11
6.3	The Lao Uplands Food Security Improvement Project (LUFSIP)	
6.4	Global Fund for Disaster Risks Recovery (GFDRR)	
7. Spe	cific activities during the reporting period	14
7.1	Monitoring and Evaluation	14
7.1.1	Management and Information System (MIS)	14
7.1.2	Reporting System	
7.1.3	Other issues	
7.2	Community Development	15
7.2.1	Information Education and Communication (IEC)	15
7.2.2	Local institution capacity building	
7.2.3	Community Capacity Building	
7.3	Technical Assistant	16
7.4	Administration and Finance	
7.4.1	Procurement	
7.4.2	Finance	
7.4.3	Human Resources	
8. Pla	nned Activities for next quarter (July – September 2011)	
8.1	Monitoring and Evaluation	19

Contents

	8.2	Technical Assistance	. 20
	8.3	Community Development	. 21
	8.3.1	Information Education and Communication (IEC)	. 21
	8.3.2	Local institution capacity building	. 21
	8.3.3	Community Capacity Building	. 21
	8.4	Administration and Finance	. 21
	8.4.1	Procurement	. 21
	8.4.2	Finance	. 21
	8.4.3	Human Resources	. 21
A	NNEX	ES	. 23

LIST OF TABLES

Table 1: Summary of cycle VII sub-projects progress	
Table 2: Summary of budget transferred to koumban (%) 2	
Table 3: Cycle VII Sub-projects completion during the quarter compared to Cycle VI Sub-projects	
completion (Apr - Jun 2010)4	
Table 4: Summary of Cycle VIII sub-projects progress4	
Table 5: Summary of Cycle VIII budget transferred (%) 5	
Table 6: Comparison Cycle VIII/Cycle VII Sub-projects completion during the same period (Apr - Jun	
2010) 6	
Table 7: Comparison Cycle VIII/Cycle VII Sub-projects inactive during the same period (Apr - Jun 2010)	
Table 8: 3a Infrastructure sub-projects progress as of June 2011 12	
Table 9: 3a Training sub-projects progress as of June 2011 12	
Table 10: 3b sub-projects progress as of June 2011 13	
Table 11: 3a Training sub-projects progress as of June 2011 13	

LIST OF FIGURES

Figure 1: Summary of budget transferred to koumban	. 2
Figure 2: Status sub-projects Cycle VII (Apr - Jun 2011)	. 3
Figure 3: Comparaison Cycle VII/Cycle VI completion (Apr-Jun 2010 & 2011)	. 3
Figure 4: Summary of cycle VIII budget transferred	. 5
Figure 5: Comparison Cycle VIII/Cycle VII Sub-projects completion during the same period (Apr - Jun	
2010)	.6
Figure 6: Comparison Cycle VIII/Cycle VII Sub-projects inactive during the same period (Apr - Jun	
2010)	. 7

LIST OF ANNEXES

Annex 1: Overview of Project Coverage from Cycle I-VIII (2003-2011)
Annex 2: Subprojects matching priority needs expressed by communities during VNPA Cycle I-VIII24
Annex 3: Number of villages per poverty grading by province and district, Cycle VIII25
Annex 4: Number of subprojects per poverty grading by province and district, Cycle VIII26
Annex 5: PRF Budget into infrastructure subprojects benefiting poor and better off villages Cycle VIII.27
Annex 6: Lao Literacy in villages where subprojects are implemented Cycle VIII
Annex 7: Number of subprojects classified by ethnicity of benefiting villages Cycle VIII
Annex 8: Subprojects (infrastructure and training) approved before and after DDM Cycle VIII
Annex 9: Poverty Targeting of PRF Infrastructure Subprojects Cycle VIII
Annex 10: Number of subprojects and budget per sector and per province - Cycle I-VIII (2003-2010) 32
Annex 11: Community Contribution Budget by sector and by province - Cycle I-VIII (2003-2010)33
Annex 12: Sub-projects completion by sector VII
Annex 13: Subprojects Completion by Province and District Cycle VII as of June 2011
Annex 14: Sub-projects completion by sector VIII (Normal PRF & LUFSIP 3a)
Annex 15: Subprojects Completion by Province and District Cycle VIII as of June 2011
Annex 16: Subprojects implementation status as of 30 June 2011
Annex 17: Budget transfers to PRF provincial bank accounts and to communities Koumban accounts (end
of June 2011) cycle VII 40
Annex 18: Budget transfers to PRF provincial bank accounts and to communities Koumban accounts (end
of June 2011) cycle VIII
Annex 19: Number of sub-project proposals submitted and approved by gender Cycle VIII (add data)42
Annex 20: PRF staff at National, province, and district levels
Annex 21: Numbers and percentage of PRF staff turnover during Apr - Jun 2011
Annex 22: PRF's Expenditures (US\$) (Apr - Jun 2011)45
Annex 23: Procurement Monitoring Report- as of June 2011
Annex 24: Sub-projects Procurement Monitoring Report- as of June 2011 (PRF)
Annex 25: Sub-projects Procurement Monitoring Report- as of June 2011 (LUFSIP 3a)
Annex 26: Sub-projects Procurement Monitoring Report- as of June 2011 (LUFSIP 3b)55
Annex 27: Sub-projects Procurement Monitoring Report- as of June 2011 (SDC)
Annex 28: Sub-projects Procurement Monitoring Report- as of June 2011 (GFDRR)
Annex 29: PRF II Targetting61

List of Abbreviation

AusAID	Australian Agency for International Development
CD	Community Development
CDD	Community Driven Development
CDE	Centre of Development and Environment
CRPF	Compensation and Resettlement Policy Framework
ЕСОР	Environmental Code Of Practices
EGPF	Ethnic Groups Policy Framework
ESMF	Environment and Social Management Framework
DRM	Disaster Risk Management
EOI	Expression of Interest
FA	Financial and Administration
FCRM	Feedback and Conflict Resolution Mechanism
FRM	Feedback Resolution Mechanism
FMR	Financial Monitoring Report
JSDF	Japanese Social Development Fund
GoL	Government of the Lao PDR
GFDRR	Global fund for Disaster Risk Recovery
IDA	International Development Association (World Bank)
IEC	Information, Education and Communication
LECS	Lao Expenditure and Consumption Survey
LONG	Livelihood Opportunity and Nutritional Gains
LUFSIP	Lao Uplands Food Security Improvement Project
MAF	Ministry of Agriculture and Forestry
MOF	Ministry of Finance
M&E	Monitoring and Evaluation unit
MIS	Management Information System
MoF	Ministry of Finance
NCCR	National Center of Competence in Research
NT2	Nam Theun 2
NLCRDPE	National Leading Committee for Rural Development and Poverty Eradication
NSEDP	National Socio-Economic Development Plan
O&M	Operation and Maintenance
ORAF	Operational Risk Assessment Framework
PDO	Project Development Objective
РМТ	PRF Project Management Team
РМР	Pests Management Plan
PRF	Poverty Reduction Fund

PWT	Public Work and Transportation
SESG	Social and Environmental Safeguards Guideline
SDC	Swiss Agency for Development and Cooperation
SoE	Statement of Expenditure
ТА	Technical Assessment
ToR	Terms of Reference
US\$	Dollar of the United States of America
WB	World Bank

Executive Summary

The quarterly report presents the progress on project cycle implementation from April - June 2011 as well as the main events that occurred during this period. In addition, the work plan for the next quarter (July - September 2011) has been included in the last section of the report.

The implementation of Cycle VII by the end of June 2011, 459 out of 463 sub-projects have been launched in all targeted villages with 452 sub-projects completed, 6 sub-projects initiated with a completion rate above 50% and 1 sub-project with a completion rate under 50%. The rest of 4 sub-projects are cancelled due to the infeasibility.

Concerning the implementation of the cycle VIII, despite good progress during the end of last quarter, the completion rate of cycle VIII is quite lower in percentage if to compare to the same period of Cycle VII. With additional fund, PRF is able to support and implement more sub-projects, on the other hand, is a big challenge since cycle VIII is the last cycle of PRF I and that all sub-projects need to be completed before the project ends in September 2011.

By the end of the reporting period, 424 sub-projects (95%) started in which 368 sub-projects were completed, 50 sub-projects have a completion rate above 50%, and 6 sub-projects have a completion rate below 50%.

As part of the implementation of the cycle VIII, LUFSIP (sub-component 3a) is implemented simultaneously. Out of 448 sub-projects implemented in cycle VIII, 194 are those funded by the LUFSIP (sub-component 3a). Regarding the implementation progress, by the end of June 2011, 179 sub-projects launched with the completion of 172 sub-projects (89%), 6 sub-projects initiated with the completion rate above 50%, 1 sub-project with under 50% completion rate and the rest of 15 sub-projects are inactive still. In terms of budgeting, by the end of the reporting period, 5.83 billion kip have been transferred to the koumban bank accounts to support the implementation.

For the LUFSIP (sub-component 3b), out of the 77 sub-projects selected for implementing, 65 sub-projects started, in which 18 sub-projects were completed while 26 sub-projects have a completion rate above 50% and 21 sub-projects implemented with under 50% completion.

The training on the new PRF Feedback and Resolution Mechanism (FRM) was held during March 4-8, 2011 in Khoun District of Xiengkhouang province. The main purpose of the training is to encourage better understanding towards the new PRF FRM. The Monitoring and Evaluation and the Community Development team have worked closely on the use of hotline (161) and the improvement of the data management. In promoting the new FRM, radio spot and posters have been produced and disseminated particularly in the two pilot districts (Khoun and TaOy districts)

Following the damages caused by the Ketsana cyclone in 2009, great attention has been put into the development of Disaster Risk Management (DRM). Consultant on DRM has been employed to prepared the guideline that will be adopted in all sub-projects implemented by the PRF. During the quarter, the guideline has been developed and submitted to the World Bank for comments.

Regarding the PRF assessments, all assessments have been launched, reports of two assessments have been submitted to the World Bank for comments and one assessment is under progress and it is expected to complete by September 2011.

- *Participatory Planning Assessment:* An initial draft report has been shared with the World Bank and the SDC for comments.
- *Technical, Utilization and Beneficiary Satisfaction Assessment.* An initial draft report has been shared with the World Bank and the SDC for comments.
- *Building of Local Institutions Assessment:* After the re-advertisement, the ICON Institute is selected. The initial stage of the assessment has been undertaken.

To enhance better cooperation and coordination between the PRF and the line ministries, agreements on the matter have been prepared by the PRF consultant. The PRF and line ministries with countersign of the National Leading Committee for Rural Development and Poverty Eradication will sign the Agreements. Line ministries include (i) Ministry of Public Works and Transportation; (ii) Ministry of Agriculture and Forestry; (iii) Ministry of Education and Sport; (iv) Ministry of Public Health; (v) Ministry of Energy and Mines; (vi) Ministry of Industry and Commerce; and (vii) National Regulatory Authority for UXO/Mine Action (NRA).

In course of PRF II funds, authorization from the Government of Lao PDR in accepting funds from donors has been given as well as the confirmation on the government's contribution has also been officially proposed. The budget envelop for the PRF II comprises of

1.	World Bank	US\$25 million
2.	SDC	US\$10 million
3.	AusAID	US\$12 million
4.	JSDF	US\$2.6 million
5.	Government of Lao PDR	US\$10 million

A technical preparation mission led by the World Bank regarding the JSDF's Grant for the amount of US\$2,612,500 was organized from 9-20 May 2011. The objectives of the mission is to (i) identify the scope and implementation arrangements for the JSDF Livelihood Improvement Pilot; (ii) establish linkages to rural finance institutions and identify how the pilot best fits given the rural finance landscape in Lao PDR; (iii) identify how nutrition and wellbeing aspects can be integrated and addressed in the pilot; and (iv) identify next steps, resources needed and timeline for implementation. Following the mission, the Subsidiary Agreement between the PRF and

Ministry of Finance was signed as a pre-requisition for the implementation under the GFDS support.

The Global Fund for disaster Risks Recovery (GFDRR) is providing a grant for the amount of US\$410,000 to the rehabilitation of PRF's sub-projects impacted by the Ketsana cyclone. The Subsidiary Agreement between the PRF and the Ministry of Finance was signed on April 4, 2011. Regarding the actual implementation, all sub-projected have been started, 6 of those are completed while 7 sub-projects launched with the completion rate above 50%, 1 under 50%.

1. Subprojects Planning and Implementation

1.1 Cycle VII implementation Progress

By the end of April 2011, out of 463 sub-project selected for implementation, 459 sub-projects have been initiated with the completion of 452 sub-projects, 4 sub-projects have a completion rate above 50%, 3 sub-project have a completion rate under 50% and the rest of 4 sub-projects are cancelled. In terms of budget, 40.67 billion kip has been transferred to koumban account to support sub-projects implementation, which contributed to 78.7% of the overall budget available for this cycle.

At the end of May 2011, the number and progression of sub-projects were stable representing 452 sub-projects completed, 4 sub-projects with over 50% completion and 3 sub-projects under 50% completion while 4 sub-projects are infeasible and hence cancelled. By the end of this period, 41.09 billion kip (79.5%) has been transferred to koumban account to support the implementation.

By the end of June 2011, the number of completed sub-projects was constant (452 sub-projects) while 6 sub-projects were launched with the completion rate above 50% (2 sub-projects were added up from previous month) and 1 sub-project implemented with under 50% completion. By the end of the reporting period, 41.23 billion kip has been transferred to koumban account (79.8%) (Figure 1 and annex 16).

Period	0%	<50%	50%	100%
April 2011	0	3	4	452
May 2011	0	3	4	452
June 2011	0	1	6	452

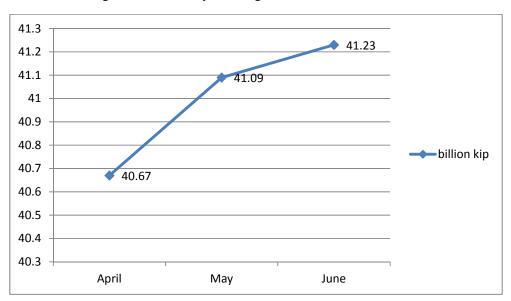
Table 1: Summary of cycle VII sub-projects progress

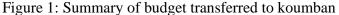
Source: Monitoring and Evaluation Unit July 2011

Period Budget transferred to Koumban bank account			
April 2011	78.7		
May 2011	79.5		
June 2011	79.8		

Table 2: Summary of budget transferred to koumban (%)

Source: Monitoring and Evaluation Unit July 2011





Source: Provincial Monitoring and Evaluation Unit July 2011

1.2 Main issues

To describe the trend, the progress of the implementation during the reporting period seems to be paused as it can be seen that the progress during the first two months were stable while only 2 sub-projects proceed from under 50% to over 50% by the end of the quarter. It can be explained that the remaining sub-projects are those facing most difficulties and on the one hand almost impracticable due to the remoteness of the location where transportation is impossible during the rainy season. In responding, the discussion amongst the PMT was held and has proposed to wait until the dry season when the transportation is possible.

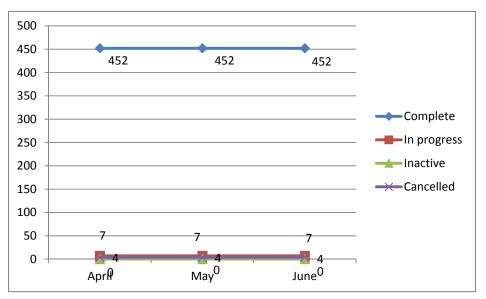
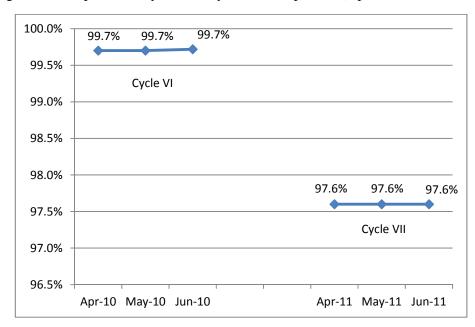


Figure 2: Status sub-projects Cycle VII (Apr - Jun 2011)

Source: Provincial Monitoring and Evaluation Unit July 2011

Compare to the same period (Apr-Jun 2010), all sub-projects from the cycle VI were completed since the end of previous quarter (excluding one sub-project cancelled), while 2.4% of cycle VII sub-projects are still under construction and tend to be prolonged. The implementation of remain sub-projects are at the moment very slow in progress and may be paused for sometimes due to the poor condition of road access.

Figure 3: Comparaison Cycle VII/Cycle VI completion (Apr-Jun 2010 & 2011)



Source: Provincial Monitoring and Evaluation Unit July 2011

	Cycle VI (2010)		Cycle VII (2011)	
	SP	%	SP	%
April	354	99.7%	452	97.6%
May	354	99.7%	452	97.6%
June	354	99.7%	452	97.6%

Table 3: Cycle VII Sub-projects completion during the quarter compared to Cycle VI Subprojects completion (Apr - Jun 2010)

Source: Provincial Monitoring and Evaluation Unit July 2011

1.3 Cycle VIII Implementation Progress

At the end of April, 349 sub-projects (78%) were launched with 202 sub-projects completed. 134 sub-projects started with the completion rate above 50%, 13 sub-projects were under 50% completion. Regardless of its huge progression to previous quarter, 99 sub-projects (22%) were still inactive. In terms of budgeting, 16.33 billion kip (40%) has been transferred to the Koumban bank account to support the sub-projects implementation.

By the end of May 2011, 396 sub-projects (88%) were initiated; including 301 sub-projects completed. 82 sub-projects have a completion rate above 50% and 13 sub-projects have a completion rate under 50%. Besides the launching of most of sub-projects, 52 sub-projects (11%) were still inactive. Regarding the supporting budget, 24.30 billion kip (60%) has been transferred to koumban bank account.

By the end of the reporting period, 424 sub-projects (95%) started in which 368 sub-projects were completed, 50 sub-projects have a completion rate above 50%, and 6 sub-projects have completion rate below 50%. 24 sub-projects were still inactive. In order to support the sub-projects implementation, 26.01 billion kip (64%) were transferred to koumban bank account.

Period	0%	<50%	50%	100%
April 2011	99	13	134	202
May 2011	52	13	82	301
June 2011	24	6	50	368

 Table 4: Summary of Cycle VIII sub-projects progress

Source: Provincial Monitoring and Evaluation Unit July 2011

Period	Budget transferred to Koumban bank account (%)
April 2011	40
May 2011	60
June 2011	66

Table 5: Summary of Cycle VIII budget transferred (%)

Source: Provincial Monitoring and Evaluation Unit July 2011

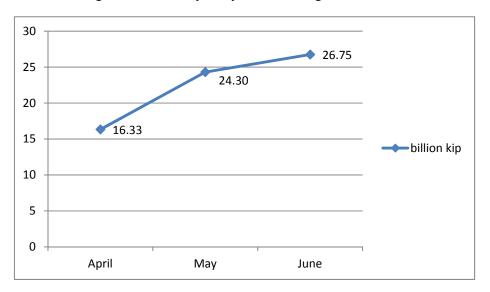


Figure 4: Summary of cycle VIII budget transferred

Source: Provincial Monitoring and Evaluation Unit July 2011

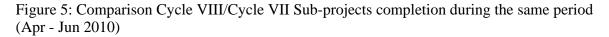
1.4 Analysis and Comparison between Cycle VIII and Previous Cycles

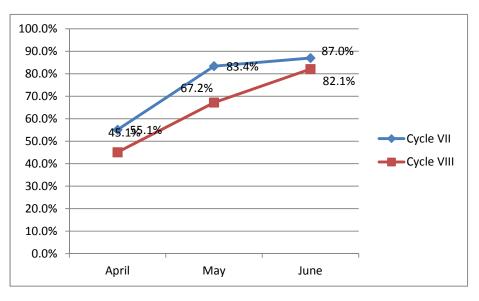
In contrast to previous quarter, cycle VIII shows lower percentage in terms of sub-projects completion to Cycle VII of the same period. At the same time, percentage of inactive sub-projects remains higher for the Cycle VIII than for the Cycle VII (Table 7) and found explanations with the number of additional sub-projects being implemented during the same period through LUFSIP and GFDRR.

Table 6: Comparison Cycle VIII/Cycle VII Sub-projects completion during the same period (Apr
- Jun 2010)

	Cycle V	/II (2010)	Cycle VIII (2011)		
	SP %		SP	%	
April	255	55.1%	202	45.1%	
May	386	83.4%	301	67.2%	
June	403	403 87.0%		82.1%	

Source: Provincial Monitoring and Evaluation Unit April 2011





Source: Provincial Monitoring and Evaluation Unit July 2011

Table 7: Comparison Cycle VIII/Cycle VII Sub-projects inactive during the same period (Apr - Jun 2010)

	Cycle V	VII (2010)	Cycle VIII (2011)		
	SP	%	SP	%	
April	45	9.7%	99	22.1%	
May	22	4.8%	52	11.6%	
June	18	3.9%	24	5.4%	

Source: Provincial Monitoring and Evaluation Unit July 2011

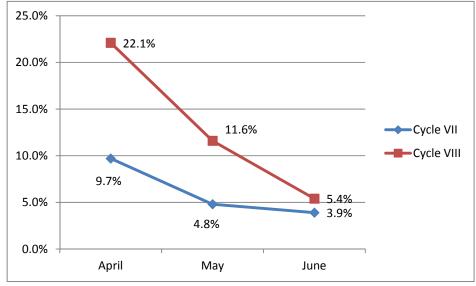


Figure 6: Comparison Cycle VIII/Cycle VII Sub-projects inactive during the same period (Apr - Jun 2010)

Source: Provincial Monitoring and Evaluation Unit July 2011

1.5 Main issues

During the procurement process, some sub-projects bidding prices were much higher than the PRF estimated especially those located in Savannakhet. After the survey, it is found that difficulties in transportation are the main reason that makes the price exceeds what has been estimated. In this regard, the PRF team has decided to increase the unit cost of sub-projects implemented in the area and organized a third bidding process; the sub-projects did not get much attention still.

PRF I will be end by September 2011 and all disbursement must be done prior to the closing, this has requested an immediate launch of all delayed sub-projects if to complete on time. The team is considering of cancelling the sub-projects, however, this will be done in accordance to all principles and regulations available. Actions taken will be reported in the next quarterly report.

2. Feedback and Resolution Mechanism

On March 4-8, 2011, the training on the new PRF Feedback and Resolution Mechanism was held in Khoune District of Xiengkhouang province. The objective of the training is to encourage better understanding towards the new PRF Feedback and Resolution Mechanism as well as to improve the mechanism itself to be more comprehensive and better fit to the pilot areas. The emphasis of the training is putting on the responsibilities of the committees and the use of related forms to ensure that all forms are used correctly without confusion.

During the discussion, some comments to improve the FRM have been raised as follow:

- Aspects relating to the land and health (dispensaries) should be included and explained clearly;
- Signatures under some forms should be clearly defined;

Following the adoption of the new FRM in the pilot areas, Monitoring and Evaluation team and the Community Development team have closely coordinated particularly related to the use of hotline 161 and the improvement of the data management. To this end, the Monitoring and Evaluation team has collected and consolidated all comments sent through the comments box and via hotline. These will then serve as information in evaluating the new FRM.

Additionally, the team has completed the following tasks:

- Complete the production of the radio spot on FRM in Khmu language, and the spots is being disseminated on two pilot districts ((Khoun district of Xiengkhouang province and Ta Oy district of Saravanh province);
- Complete the production of the new FRM posters;

3. Disaster Risk Management (DRM)

Consultant on the Disaster Risk Management has been hired to prepare the guideline to be adopted into the implementation of the PRF II. To this extent, the DRM consultant together with the Technical Assistant Team visited the Ketsana cyclone affected areas in 3 provinces (Saravanh, Sekong and Attapeu) where damages are left behind and rehabilitation is needed.

The draft guideline on Disaster Risk Management is already prepared and submitted to the World Bank for comments. The DRM guideline is developing from the experience of PRF I when Ketsana Cyclone in 2009 has severely destroyed numbers of its sub-projects. With this guideline in which DRM concerns are mainstreamed into the project, PRF, at some extent, will be able to effectively manage the pre- and post- disaster incidents.

4. PRF Assessments

Participatory Planning Assessment: After receiving comments on the structure and the contents of the report, the consultancy company in charge of the assessment has proceeded on the improvement accordingly and it is now under consideration of the World Bank and SDC before the draft is finalized.

Technical, Utilization and Beneficiary Satisfaction Assessment: An initial draft report has been shared with the World Bank and the SDC for comments. The followings are some findings after the assessment:

• Technical Assessment

The construction and installation of sub-projects are mostly met standard, specification and bill of quantity of the construction contract prepared by PRF. Regarding sustainability, except for road construction and some type of weirs, the sub-projects are functioning well still.

However, the limitation of the budget is still an issue. Sub-projects relating the construction of buildings and some items, for example, school ceiling, had to be taken out of the construction contracts. Moreover, for large sub-projects such as road and irrigation weirs, the lacking of information regarding condition of the implemented area during the survey and design resulted in the low quality of the construction.

• Beneficiaries' satisfaction Assessment

Over all, both district authority and local community satisfy the coverage with quick action of implementation of sub-projects since the PRF's activities are in concordance with the social and economic development of the province and district; and the demand of local community which covered all basic needs of the population such as road access, health care, education and income generation. Moreover, most of the sub-projects were implemented in a very poor rural remote area where other ODA could not reach.

However, there are a number of the villagers who do not satisfy with the rejection of their projects at the Koumban level due to the limitation of PRF fund. Additionally, there is concerning about the sustainability of the sub-project related to maintenance issues.

• Utilization Assessment

The construction and installation of sub-projects generally have wide impact on improving living condition of villagers. The major impacts from the road and bridge construction are the increased local production and trade. Villagers have better access to education, sanitation and health care. However, there are some sub-projects in some location do not fully utilize due to lack of staff such as health centers and schools.

• Recommendation

It is recommended to improve the planning process of the PRF in terms of sub-project cycles especially large those sub-projects such as road construction and irrigation. These sub-projects' cycles should be at least 3 years in order to gain enough time for conducting proper survey, design and evaluation. It is also recommended to enhance post construction monitoring and training activities for sustainability of the sub-projects.

Building of Local Institutions Assessment: ICON Institute, consultancy company, has proceeded the initial stage of the assessment where the targets have been selected. The report is expected to be completed by September 2011.

5. Cooperation and Coordination Agreement with lines ministries and agencies

To enhance better cooperation and coordination with concerned ministries and agencies regarding the technical standards and responsibilities, PRF, with the assistance of the consultant, prepared agreement on Cooperation and Coordination to be signed by the PRF and each lines ministry under the auspices of the National Leading Committee for Rural Development and Poverty Eradication.

The objective of the agreement is to ensure coherence in cooperation and coordination at all levels. Additionally, the agreement has also defined on each party's responsibility towards each other. Lines Ministries include:

- (i) Ministry of Public Works and Transportation;
- (ii) Ministry of Agriculture and Forestry;
- (iii) Ministry of Education and Sport;
- (iv) Ministry of Public Health;
- (v) Ministry of Energy and Mines;
- (vi) Ministry of Industry and Commerce;
- (vii) National Regulatory Authority for UXO/Mine Action (NRA).

Even the former cooperation started at the beginning of the implementation from local to central levels; the official agreement was not presented. This, sometimes, prevents the smoothness of the process and may sometimes contribute to conflicts since official reference is not available and that different views have been brought up.

All agreements are expected to be reached and signed by the next quarter before the launching of the PRF II to ensure better cooperation and coordination as well as to ensure same understanding towards the technical standard of the PRF constructions. Importantly, is to avoid any conflicts that may occur during the implementation that will slow down the process.

6. Cooperation and Partnerships

6.1 Preparation of the PRF II

To officially receive and utilize the PRF II fund provided by the donors, the endorsement from the Government of Lao PDR is required and mandated. In this regard, the Ministry of Planning and Investment representing the National Leading Committee for Rural Development and Poverty Eradication has prepared and submitted the letter of request to the Prime Minister of the Lao PDR and has been authorized accordingly.

List of the donors and fund provided for the implementation of PRF II are as follow:

1.	World Bank	US\$25,000,000
2.	Swiss Agency for Development and Cooperation	US\$10,000,000

3. Australian Agency for International Development	US\$12,000,000
4. Japan Social Development Fund	US\$ 2,600,000
<u>Total:</u>	<u>US\$49,600,000</u>

In addition to the above donors' fund, the government of the Lao PDR has put a critical contribution into the implementation of the PRF II where US\$10,000,000 is allocated and this has added up the PRF II budget to **US\$59,600,000**. The available budget will be invested in 274 koumban, 38 districts of 10 provinces according to the Agreement on the implementing targets of the PRF II no.126/NLCRDPE, dated March 22, 2011. (See Annex 29 for details)

Negotiations between the Lao People's Democratic Republic and the International Development Association regarding the Poverty Reduction Fund II Project were held at the World Bank's office in Vientiane on April 8, 2011 where the delegations took note of the letters on the Government Contribution as well as the approval on receiving all funds.

It is important to note that the financing agreement will become effective only when (i) the Subsidiary Agreement has been signed; (ii) the Project Operation Manual has been adopted and satisfactory to the donors; and (iii) a Memorandum of Understanding between the project and the Ministry of Finance on the disbursement procedures has been signed.

6.2 Japan Social Development Fund (JSDF)

Japan Social Development Fund's Grant Agreement for the amount of US\$2,621,500 was signed on April 22, 2011, a signing ceremony hosted by the Ministry of Finance. In addition to the Grant Agreement, two mandatory conditions were put forward including (i) co-signing by Ministry of finance and the PRF of a Project Subsidiary Agreement, and (ii) submission to the World Bank of an operation manual.

Following the Project and Grant Agreement, a technical preparation mission led by the World Bank was taken place in Lao PDR during May 9-20, 2011 to prepare the implementation of the Mobilizing Ethnic communities for Improved Livelihoods and Wellbeing Project. The objectives of the project is "to pilot an innovative livelihood focused community driven development (CDD) program for five poverty reduction priority districts within Huaphan (Zamtai, Viengthong and Xiengkhor districts) and Savannakhet provinces (Nong and Sepone districts) enabling 28,800 household in rural areas to improve their livelihoods and wellbeing through group-based activities".

During the mission, the team has worked thoroughly on (i) identifying the scope and implementation arrangements for the JSDF livelihood Improvement Pilot; (ii) establishing linkages to rural finance institutions and identifying how the Pilot best fits given the rural finance landscape of Lao PDR; (iii) identifying how nutrition and wellbeing aspects can be integrated and addressed in the pilot; and (iv) identifying next steps, resources needed and time-line for implementation.

Some urgent tasks to be completed during the quarter include (i) Drafting of TORs for PRF national project coordinator and international technical advisor; (ii) Drafting of TOR for other functionaries; and (iii) Signing of Subsidiary Agreement.

The Subsidiary Agreement between the PRF and the Ministry of Finance was signed and officially dated on July 8, 2011.

6.3 The Lao Uplands Food Security Improvement Project (LUFSIP)

Sub-component 3a

Out of 448 sub-projects selected for the implementation in Cycle VIII, 194 sub-projects are supported by the Lao Upland Food Security Improvement Project – component 3a (Provide rural basic infrastructure in which related to the agriculture as to improve the living standard of the community).

By June 2011, out of the 83 infrastructure sub-projects selected, 72 were initiated with 68 subprojects are completed, 4 sub-projects are under progress and the rest of 11 sub-projects are still inactive (Table 8).

Regarding the implementation of the training sub-projects, as of June 2011, out of the 111 subprojects identified, 107 were active (of which 104 are already completed, 3 completed at more than 50%), while 4 sub-projects are still inactive (Table 9).

Province	0%	<50%	>50%	100%	Total
Luangnamtha	0	0	1	12	15
Huaphanh	0	0	0	30	30
Xiengkhouang	0	0	0	10	10
Savannakhet	6	1	0	15	19
Sekong	5	0	2	1	9
Total	<u>11</u>	<u>1</u>	<u>3</u>	<u>68</u>	<u>83</u>

Table 8: 3a Infrastructure sub-projects progress as of June 2011

Source: Provincial Monitoring and Evaluation Unit July 2011

Table 9: 3a Tra	ining sub-proj	jects progress as	of June 2011
-----------------	----------------	-------------------	--------------

Province	0%	<50%	>50%	100%	Total
Luangnamtha	0	0	3	19	22
Huaphan	0	0	0	40	40
Xiengkhouang	0	0	0	13	13
Savannakhet	0	0	0	16	16
Sekong	4	0	0	16	20
Total	<u>4</u>	<u>0</u>	<u>3</u>	<u>104</u>	<u>111</u>

Source: Provincial Monitoring and Evaluation Unit July 2011

As of June 10, 2011, 5.83 billion kip have been transferred to the koumban bank accounts to support the implementation of the sub-projects of component 3a.

The implementation of training sub-projects showing a great progress where more than 96% of all sub-projects proceeded with more than 93% completion. To explain the status, training sub-projects are those topics performed from cycle to cycle and that the implementers do have experiences relating the topics as well as the process of organizing the trainings. These have boosted up the implementation in some ways.

Sub-component 3b

Total

The below table shows the progress of the 3b sub-projects implementation as of June 2011 where 18 sub-projects are completed, 26 sub-projects are launched with over 50% completion while 21 sub-projects started with under 50% completion up to date. Despite its good progress, 12 sub-projects are still inactive. The bad weather and poor road condition are accounted for the delay.

D	Percentage of Completion						
Province	0%	<50%	>50%	100%	Total		
Saravanh	2	2	7	7	18		
Sekong	5	7	6	6	24		
Attapeu	5	12	13	5	35		
Total	<u>12</u>	<u>21</u>	<u>26</u>	<u>18</u>	<u>77</u>		

Source: Provincial Monitoring and Evaluation Unit July 2011

6.4 Global Fund for Disaster Risks Recovery (GFDRR)

0

The GFDRR Grant Agreement for the amount of US\$410,000 to finance the rehabilitation of 14 sub-projects (Saravanh and Toumlan districts of Saravanh province) damaged by Ketsana Cyclone was signed on December 8, 2010 while the Subsidiary Agreement between the PRF and the Ministry of Finance was signed on April 4, 2011. PRF, as an implementing agency, will support the community-led recovery and strengthen its overall Disaster Risk Management and Response capabilities in Lao PDR.

By the end of June 2011, every sub-project has launched, 6 of which were completed while 7 sub-projects started with the completion rate above 50% and 1 under 50%.

Percentage of Completion District 0% <50% >50% 100% Total Saravanh 0 0 4 1 3 Toumlan 0 1 3 6 10

1

Table 11: 3a Training sub-projects progress as of June 2011

Source: Provincial Monitoring and Evaluation Unit July 2011

7

6

14

7. Specific activities during the reporting period

7.1 Monitoring and Evaluation

7.1.1 Management and Information System (MIS)

On April 29, 2011 the specialist from the World Bank visited the PRF, one of the tasks is to discuss on the coverage of the sampling for the Impact Evaluation, and forms used for data collection since data that has been collected but not used should be re-evaluated to see if it is actually needed.

As the preparation for the PRF II, the team is preparing for the MIS improvement with refer to the outcome of the discussion between World-Bank's M&E specialist and the Project Management Team as well as the change of PRF II program cycle and forms for data collection.

7.1.2 Reporting System

During the quarter, the team has prepared various reports, one of which is a report to the 17th PRF Administrative Board Meeting which will be held next quarter. The report is describing a progress made from the last meeting and the result of the meeting will be reported in the 2011 Annual Report.

Regarding the regular reports prepared to the donors, for the new phase of the PRF it is suggested to only prepare the semi and annual reports and make them more analytical, focusing upon issues and trends. To this end, the format of the report will be finalized once the donors have discussed and agreed upon.

7.1.3 Other issues

- Continue following up with Physical and Disbursement Progress of cycle VII VIII;
- Coordinate with the Senior Advisor to prepare the PRF II Manual of Operation, especially regarding the Monitoring and Evaluation System;
- Establish new data collection forms, especially the form that captures the needs and subprojects priorities at koumban level;
- Prepare for the internal Monitoring and Evaluation Unit workshop to improve the MIS and the Reporting system for PRF II;
- Support and encourage the provincial M&E team to enhance and strengthen the capacity on better management information system.
- Continue discussion on draft outline of the MIS to record more concise detailed data such as number of students, area and hectare of the watered of irrigation, length of the road and etc...
- Discuss with World-Bank's specialist on project impact evaluation before the activities of cycle IX and PRF start.

• Discuss Control and Treatment area for PRF II with World-Bank's specialist for better implementation of Baseline Survey.

7.2 Community Development

7.2.1 Information Education and Communication (IEC)

Public information

- (1) The PRF newsletter No.02 March-May 2011 was completed and distributed to the following:
 - Key ministries (Public Works and Transportation, Agriculture and Forest, Health, Education).
 - Key government agencies (Lao embassy in Thailand, Washington D.C., and Japan, Lao Representative's Office to the UN head quarter, etc.).
 - International donors (World Bank, UNDP, UNICEF, UNIAP, Friend and International, World Vision, Village Focus International, AFESIP, etc.).
 - All journalists in Laos.
- (2) PRF webpage has been regularly updated on a weekly basis. Additionally, the team is now developing a webpage in Lao language; this will widen the reading target who finds English difficult to understand.
- (3) Cooperation Agreement on the PRF's information dissemination with the National Radio program "Rural Development and Poverty Alleviation" has been signed. Through the radio, the following information has been broadcasted:
 - New mechanism for feedback and resolution of PRF II.
 - Four new policies of PRF II.
 - PRF II's project areas.
 - PRF's newsletter March/May 2011.

Community Education

- The MOU between the PRF and the Community Radios in two pilot districts of FRM have been signed and the FRM information has been broadcastd in two pilot districts (Khoun district of Xiengkhouang province and Ta Oy districts of Saravanh province) via the community radio station in each district;
- Cooperate with the local media to provide information about the PRF especially on social safeguard;
- Prepared IEC Tools for the Livelihood Opportunities and Nutritional Gains (LONG) project;
- Developed the Participatory planning tools and some IEC materials to support participatory Planning for PRF II (brochures, booklets, posters, guideline; etc.)

7.2.2 Local institution capacity building

- Organized a study visit for the provincial local authorities between Huaphan and Champasak provinces, Luangnamtha and Xiengkuang provinces;
- Completed a plan for the Cross Koumban monitoring.

7.2.3 Community Capacity Building

- Organized the Koumban accountability meeting in Sekong province, the objective of the meeting is to observe and assess the capacity of the PRF staffs and plan for additional trainings;
- Completed the training on cattle raising in Savannakhet province, additionally, a study visit on how to produce Biogas will also be organized;
- Completed the Operation and Maintenance Training of Infrastructures sub-project cycle 8 in some districts of PRF's targeted provinces such as Huaphan 40 sub-projects from 78, Xiengkhaung 32 sub-projects from 36, Luangnamtha 34 sub-projects from 54, Savannakhet 12 sub-projects from 48, and Champasak 17 sub-projects from 17;
- Completed the implementation of 188 training sub-projects in cycle 8. Out of 188 subprojects, 186 have completed the first payment, and 2 sub-projects were under process for second payment, and will be completed at the end of July 2011.

7.3 Technical Assistant

• Monitor the implementation of Cycle 8 sub-projects, LUFSIP sub-projects and other additional sub-projects to guarantee the quality of the construction. Those sub-projects are already inspected at local level by the district authorities and technical sectors. The monitoring teams are divided into three teams in which composed of staff from central PRF, staff from technical sectors and the Leading Committee. The teams need to ensure that the quality of the work and the inspection of local authority are met the PRF's requirements.

During the inspection, the team found that the quality of sub-projects constructed in Attapeu province is quite low in quality and under the standard design. It can be explained that Attapeu is new for the PRF implementation, hence, the team may lack of experiences in supervising the implementation which may resulted in the non-standard construction. In responding, the technical assistant team from Champasack province is assigned to assist the Attapeu team relating the matter. Moreover, the company was asked to mend all problems raised. The back-to-office report will be sent to the province and district for reference and further actions.

• Following the field visit to the three Ketsana impacted provinces, all irrigation subprojects are reviewed by DRM consultant. The consultation meeting with sectors concerning the disaster will be organized very soon where various issues will be discussed and developed in the operation manual of DRM and will be applied in PRF II. The big sub-projects in Attapeu province are under reviewing and will be finalized for the bidding process next quarter.

7.4 Administration and Finance

7.4.1 Procurement

> <u>PFR</u>

- Capacity Building of Local Institution Assessment Completed the evaluation of the technical and financial proposals of consulting services submitted by ICON Institute GmbH & Co. KG. in consortium with Enterprise & Development Consultants Co.; Ltd. The contract negotiation was held on 10 June 2011 and the contract was signed on 24 June 2011.
- System to receive feedback and conflict resolution mechanism in pilot districts -Completed the procurement and installation of the hot line no. 161, the contract was signed in 26 May 2011 and the installation was expected to complete by 10 July 2011.
- ACCPAC accounting software upgrade and training Completed the selection of consultant firm services using single source selection method. The selected consultant firm was Motive Solution (LAO) Co.; Ltd. The request for proposals was sent to the selected firm on 25 July 2011 and the deadline of the submission has been schedule on 10 August 2011.
- Joined with the World Bank Team for sub-project post review assessment of the procurement process under LUFSIP component 3a & 3b from 31 March 11 April 2011 in Savannakhet, Salavan, Sekong and Attapeu provinces.
- Jointed with the World Bank Procurement Training Workshop at Donchan Palace held in 7-9 June 2011.

> <u>LUFSIP</u>

- **TA Tools** - After the Request for Quotation (RFQ) was posted in the national newspapers as well as the PRF website and Ministry of Finance website (Procurement Monitoring Office), 6 suppliers contacted PRF Office for more information and requested for the RFQ. However, on the actual bid opening day on 1 June 2011, only one Bidder showed up and submitted their quotation. The Bidding Committee thereby decided to proceed further so as not to delay the process as the announcement was widely processed. After the bid evaluation, the Bidder was accepted and the contract signed in 21 June 2011 and all goods were expected to deliver by 20 July 2011.

SUB-PROJECT GRANT

- After having conducted the re-bidding several times and subsequently increasing the estimated unit cost in transportation to the present market value, 5 sub-projects in Savannakhet Province under LUFSIP have been cancelled and postponed to the next PRF cycle IX, due to lack of bidders who re-submitted their bids and due to the onset of the wet season. 5 sub-projects were cancelled (1 was in Attapeu due to complicated bill of quantity; 1 was in Sekong Province due to the relocation of all the village; 1 was in LuangNamtha because the project coincided with the one that was undertaken by the government; 1 was in Svannakhet and 1 was in Salavan as no bidders resubmitted their bids.
- Completed the bid opening and evaluation process for the remaining fund of 7 subprojects under LUFSIP - component 3b in Salavan, Sekong and Attapue provinces for which most of the contracts were signed during June 2011 after receiving the approval from the PRF Central Office.
- Completed with delivery of education materials (school books) for sub-project in cycle VIII under PRF and LUFSIP which were authorized to the PRF national office by the Khoumban representative team for Champasack and Salavan Provinces.
- Completed with delivery and installation of solar cells for sub-project under LUFSIP which were authorized to the PRF national office by the Khoumban representative team in Attapeu provinces
- Completed with delivery of medical equipment for sub-project in cycle VIII under PRF and LUFSIP which were authorized to the PRF national office by the Khoumban representative team in LuangNamtha, Xiengkhoua, Sekong and Attapeu provinces

7.4.2 Finance

• Preparation of finance supervision mission in 8 Provinces for finance document during October 2010 – March 2011 of fiscal year 2011.

During the quarter, under the workload of the financial team, the preparation of the finance supervision mission is postponed to next quarter, and it will be the last supervision for PRF I.

 Preparation on FMR (second quarterly report FY 2010 "January - March 2011) and SOE # 0025-0027 for April - June 2011)

The PRF office has submitted the FMR to IDA and SDC on time. For the financial report of the second quarter has covered the implementation progress of Cycle 08 and SOE (Replenishment Application) # 0025, 0026 and 0027 for period April – June 2011 were submitted and approved by World Bank office in Philippine. The total of three replenishment requests is approximately US\$925,245.83.

• PRF finance staff will join Finance Management Training organized by World Bank Office in Vientiane.

The participants of the training consist of the Audit Institutions (KPMG, EY and PWC), Government staff from the MOF and Project Implementing Unit. During the training, the Audition methodologies were presented by the auditors while financial policies were introduced by the MOF. In this regard, Project Implementing Units have also exchanged and shared lessons and experiences.

7.4.3 Human Resources

- The following positions have been fulfilled:
 - Data Analysis and Evaluation Officer in PRF central office
 - Five Agricultural Officers under LUFSIP 3a have been recruited in 5 provinces (Luang Namtha, Houaphan, Xiengkhouang, Savannakhet and Attapeu).
 - The National Coordinator for LONG Project under JSDF was advertised and interviewed in April, 2011. Unfortunately, the PRF could not find the appropriate and qualified candidate to be placed. According to the work plan, the position as well as the International Technical Advisor for LONG Project will be advertised in August recommended by the donor.
- Staff performance review for PRF II
 - Completed the budget plan of consultancy for 18 months;
 - With reference to the discussion and negotiation of the PRF II preparation between the WB and PMT relating to the staffing arrangement, the PRF would possibly assess the existing staff and automatically extend the contract for next year without readvertise for all positions. However, the PRF has to receive the No-Objection Letter from the donors before taking action.

8. Planned Activities for next quarter (July – September 2011)

8.1 Monitoring and Evaluation

- Follow-up with the sub-projects implementation in all provinces for disbursement and physical progress which should be completed during Sept 2011;
- Follow-up with donors' input and comments on Participatory Approach Assessment and Technical, Beneficiary Satisfactory and Utilization Assessment report;
- Contract and follow-up with ICON-Institution GmbH & Co.KG to conduct the Local Institution Capacity Building Assessment which aims to finalize by mid Sept 2011;
- Prepare 8 year report for PRF I according to the consultation with project management team (PMT) and donors which will combine all annual reports and other key issue concern to PRF I;

- Continue to discuss with PMT and donors to establish new data collection forms, especially the forms that will be capture the needs and subprojects at koumban level;
- Continue to Prepare the Management Information System (MIS) and Reporting System improvement according out-come of the discussion between World-Bank's M&E specialist and PMT and any change of PRF II program cycle and form data collection;
- Continue to discuss with World-Bank's specialist on project impact evaluation before the activities of cycle IX and PRF start;
- Continue to discuss Control and Treatment area for PRF II with World-Bank's specialist for better implementation of Baseline Survey;
- Continue to coordinate and cooperate together with Community Development Division (CDD) for better implementation of Feedback and Resolution Mechanism (FRM), especially in the area of hot line and data arrangement;
- Discuss among PMT and donors to develop operation manual (OPM), especially Monitoring and Evaluation part with will not cover by external consultant;
- Prepare a study visit to Indonesia for Monitoring and Evaluation good practice to adjust to PRF II implementation, especially in the field of "Livelihood and Nutrition";
- Cooperate and coordinate with donors' expert to organize a field pilot test for impact evaluation in the northern and southern of Lao that will be happen during August 16-20, 2011;
- Prepare a report and presentation for 17th board meeting that will be during August 3-5, 2011 at Xiengkuang province;
- Prepare a report and topics to be discusses including agenda for M&E workshop that will be organize during August 9-12, 2011 at Luang Prabang province.

8.2 Technical Assistance

- Follow up the incomplete sub-projects to ensure a timely completion as the project account will be closed before September 2011;
- Follow up the sub-projects of cycle 8, LUFSIP and additional fund;
- Inspect the request for payment from the provinces;
- Follow up on the reviewing of the irrigation sub-projects from DRM consultant and MAF;
- Prepare for the study tour to Vietnam where the construction of suspension bridge will be a focus of the study tour;
- Prepare for the organization of the staff training and retreatment training for PRF II;
- Review staff performance for PRF II;
- Revise all designs approved by the line ministries;
- Finalize all agreements with line ministries.

8.3 Community Development

8.3.1 Information Education and Communication (IEC)

- Follow up and keep track the broadcasting of the PRF information through the provincial radios especially those related to the new PRF FRM in two pilot districts;
- Cooperate with the local media to provide information about the PRF especially on social safeguard;

8.3.2 Local institution capacity building

- Follow up the application of the new Feedback and Resolution Mechanism in two pilot districts of Khoun and Ta Oy districts;
- Organize the Cross Koumban monitoring meeting.

8.3.3 Community Capacity Building

- Follow up the application of the new Feedback and Resolution Mechanism in two pilot districts of Khoun and Ta Oy districts;
- Organize the Operation and Maintenance Training of Infrastructures sub-project cycle 8 in some districts of PRF's targeted provinces;
- Complete the implementation of Training sub-projects cycle.

8.4 Administration and Finance

8.4.1 Procurement

The procurement team plan to carry out the following activities:

- Conduct the evaluation of request for technical and financial proposals submitted by Motive Solution (LAO) Co.; Ltd for ACCPAC accounting software upgrade and training. If acceptable to PRF, will then be invited for negotiation and signing of the contract;
- Monitor and follow up on the sub-project grants for which the contracts have not been completed as yet.

8.4.2 Finance

- Prepare the ACCPAC software programmer Recruitment;
- Prepare the organization of Finance and Accounting Training for PRF Provincial Finance staff;
- Manage to complete the finance and accounting processes of the PRF I.

8.4.3 Human Resources

• Follow up the training plan which will be held before PRF II start;

- Assess the existing staff performance to be basis of extension contract;
- Carry on revising and drafting ToR for existing and new positions;
- Recruit the remain vacant positions in central, province and district levels.

ANNEXES

	Cycle I	Cycle II	Cycle III	Cycle IV	Cycle V	Cycle VI	Cycle VII	Cycle VIII
	2003-	2004-	2005-	2006-	2007-	2008-	2009-	2010-
	2004	2005	2006	2007	2008	2009	2010	2011
Provinces	3	3	5	5	5	6	7	7
District	10	14	20	21	21	19	21	21
Khet / Koumban	121	188	239	252	161	195	214	213*
Villages	913	1,412	1,913	1,880	1,268	1,458	1,567	1551**
Poor villages	666	1,089	1,464	1,499	985	994	1,194	1,102
	73%	77%	77%	80%	78%	68%	76%	71%

Annex 1: Overview of Project Coverage from Cycle I-VIII (2003-2011)

Note:

* Koumban have been merged (koumban in Nonghaed district, Xiengkhouang province)

** Villages have been merged or moved out therefore the number of villages were reduced from 1,567 in cycle VII to 1,551 in cycle VIII

Subproject coming from priorities expressed at:	Cycle I		Cycle II		Cycle III		Cycle IV		Cycle V		Cycle VI		Cycle VII		Cycle VIII		Total	
Community Level	212	85%	307	71%	359	67%	340	62%	233	76%	308	87%	400	86%	417	93%	2576	77%
Koumban Level	23	9%	85	20%	46	9%	30	5%	9	3%	41	12%	57	12%	27	6%	318	10%
District Level	13	5%	39	9%	128	24%	178	32%	65	21%	6	2%	6	1%	4	1%	439	13%
Total	248		431		533		548		307		355		463		448		3333	

Annex 2: Subprojects matching priority needs expressed by communities during VNPA Cycle I-VIII

Note: All subprojects were selected from VNPA level; however, some subprojects priorities were changed during koumban and district meetings

(expressed in percentage in the table above). The main reasons behind this change are implementation issue, budget constraint or other agencies support

Annex 3: Number of villages per poverty grading by province and district, Cycle VIII




Annex 4: Number of subprojects per poverty grading by province and district, Cycle VIII

Annex 5: PRF Budget into infrastructure subprojects benefiting poor and better off villages Cycle VIII



Annex 6: Lao Literacy in villages where subprojects are implemented Cycle VIII



Annex 7: Number of subprojects classified by ethnicity of benefiting villages Cycle VIII



Annex 8: Subprojects (infrastructure and training) approved before and after DDM Cycle VIII

Annex 9: Poverty Targeting of PRF Infrastructure Subprojects Cycle VIII




Annex 10: Number of subprojects and budget per sector and per province - Cycle I-VIII (2003-2010)

S	Cycle I		Cycle II		Cycle III		Cycle IV		Cycle V		Cycle VI	Cycle VII		Cycle VIII		Total	
Sectors	# of subprojects	%	# of subprojects	%	# of subprojects	%	# of subprojects	%	# of subprojects	%	# of subprojects 9	# of subprojects	%	# of subprojects	%	# of subprojects	%
Education	72	29%	141	33%	146	27%	134	24%	87	28%	65 18	87	19%	84	19%	816	24%
Public Work and Transportation	39	16%	92	21%	131	25%	99	18%	85	28%	63 18		16%	57	13%	640	
Health	107	43%	129	30%	143	27%	102	19%	76	25%	80 23		21%	80	18%	816	
Agricultural Infrastructure	19	8%	26	6%	26	5%	35	6%	12	4%	15 49		4%	39	9%	189	
Capacity Building/ITE	11	4%	43	10%	87	16%	178	32%	47	15%	132 37		40%	188	42%		26%
Total	248		431		533		548		307		355	463		448		3333	
Percentage of subprojects by		le I-V	TII (2003-2011)								26%						
Sector	% by sector				30% -	24	% 19%	2	24%		20%						
Education	24%				20% -												
Public Work and Transportation	19%				10% -				6%								
Health	24%																
Agricultural Infrastructure	6%				0% +4			1									
Capacity Building/ITE	26%					Educat	ion Public Work and Transportation		alth Agricultura Infrastructur		ipacity ding/ITE						
Total	100%						nansportation		init asci decidi	ie ban	ung/itz						
	Cycle I		Cycle II		Cycle III		Cycle IV		Cycle V		Cycle VI	Cycle VII		Cycle VIII		Total	
Provinces	# of subprojects	%	# of subprojects	%	# of subprojects	%	# of subprojects	%	# of subprojects	%	# of subprojects 9	# of subprojects	%	# of subprojects	%	# of subprojects	%
Luangnamtha	0	0%	0	0%	0	0%	0	0%	0	0%	65 18	6 75	16%	82	18%	222	7%
Huaphanh	82	33%	244	57%	192	36%	230	42%	112	36%	91 26	6 137	30%	137	31%	1225	37%
Xiengkhuang	0	0%	0	0%	96	18%	79	14%	41	13%	44 12	6 53	11%	52	12%	365	11%
Savannakhet	60	24%	104	24%	96	18%	93	17%	59	19%	71 20	6 73	16%	74	17%	630	19%
Saravanh	0	0%	0	0%	63	12%	52	9%	52	17%	36 10	6 36	8%	29	6%	268	8%
Champasack	106	43%	83	19%	86	16%	94	17%	43	14%	48 14	6 44	10%	36	8%	540	16%
Sekong	0	0%	0	0%	0	0%	0	0%	0	0%	0 09	45	10%	38	8%	83	2%
Total	248		431		533		548		307		355	463		448		3333	
			401				540		307		300	403		448			
	240		431				548		307		355	403		448		5555	
	Cycle I		431 Cycle II		Cycle III		Cycle IV		Cycle V		Cycle VI	403 Cycle VII		Cycle VIII		Total	
Subproject implementation		%		%	1	%	1	%		%		Cycle VII	9⁄0		%		9⁄0
	Cycle I	% 67%	Cycle II	% 79%	Cycle III	% 65%	Cycle IV	% 70%	Cycle V		Cycle VI	Cycle VII # of subprojects		Cycle VIII	9⁄0	Total	% 65%
Subproject implementation	Cycle I # of subprojects		Cycle II # of subprojects		Cycle III # of subprojects		Cycle IV # of subprojects		Cycle V # of subprojects		Cycle VI # of subprojects %	Cycle VII # of subprojects	54%	Cycle VIII # of subprojects	9⁄0	Total # of subprojects	
Subproject implementation Community Force Account	Cycle I # of subprojects	67%	Cycle II # of subprojects	79% 0%	Cycle III # of subprojects 346	65%	Cycle IV # of subprojects 385	70%	Cycle V # of subprojects	51% 0%	Cycle VI # of subprojects % 217 61	Cycle VII # of subprojects 6 250 1 1	54% 8 4%	Cycle VIII # of subprojects Pending	9⁄0	Total # of subprojects 1,861	65% 5%
Subproject implementation Community Force Account Joint Investment	Cycle I # of subprojects 165 0	67% 0%	Cycle II # of subprojects 340 0	79% 0%	Cycle III # of subprojects 346 78	65% 15%	Cycle IV # of subprojects 385 43	70% 8%	Cycle V # of subprojects 158 1	51% 0%	Cycle VI # of subprojects 9 217 61 12 39 126 35	Cycle VII # of subprojects 6 250 1 1	54% 8 4%	Cycle VIII # of subprojects Pending Pending	9⁄0	Total # of subprojects 1,861 152	65% 5%
Subproject implementation Community Force Account Joint Investment Contractor	Cycle I # of subprojects 165 0 83	67% 0%	Cycle II # of subprojects 340 0 91	79% 0%	Cycle III # of subprojects 346 78 109	65% 15%	Cycle IV # of subprojects 385 43 120 548	70% 8% 22%	Cycle V # of subprojects 158 1 148	51% 0%	Cycle VI # of subprojects 9 217 61 12 39 126 35	Cycle VII # of subprojects 6 25(1 6 19	54% 8 4% 5 42%	Cycle VIII # of subprojects Pending Pending	9⁄0	Total # of subprojects 1,861 152 872	65% 5%
Subproject implementation Community Force Account Joint Investment Contractor	Cycle I # of subprojects 165 0 83 248	67% 0%	Cycle II # of subprojects 340 0 91 431	79% 0% 21%	Cycle III # of subprojects 346 78 109 533	65% 15% 20%	Cycle IV # of subprojects 385 43 120 548 PRF Bt	70% 8% 22%	Cycle V # of subprojects 158 1 148 307 ycle I-VIII	51% 0%	Cycle VI # of subprojects 9, 217 61 12 39 126 35 25 3	Cycle VII # of subprojects 6 25(1 6 19	54% 4% 42% 463	Cycle VIII # of subprojects Pending Pending Pending		Total # of subprojects 1,861 152 872	65% 5%
Subproject implementation Community Force Account Joint Investment Contractor Total	Cycle I # of subprojects 165 0 83	67% 0%	Cycle II # of subprojects 340 0 91	79% 0% 21%	Cycle III # of subprojects 346 78 109	65% 15% 20%	Cycle IV # of subprojects 385 43 120 548 PRF Bt Cycle IV	70% 8% 22%	Cycle V # of subprojects 158 1 1 48 307 cycle I-VIII Cycle V	51% 0% 48%	Cycle VI # of subprojects 9 217 61 12 39 126 35 Cycle VI	Cycle VII # of subprojects 6 250 1 1 6 19 55 Cycle VI	1 54% 8 4% 5 42% 463	Cycle VIII # of subprojects Pending Pending Pending Cycle VIII		Total # of subprojects 1,861 152 872 2885 Total	65% 5% 30%
Subproject implementation Community Force Account Joint Investment Contractor Total Sector Education	Cycle I # of subprojects 165 0 83 248 Cycle I 2,923,386,450	67% 0% 33% 26%	Cycle II # of subprojects 340 91 431 Cycle II 9,467,951,674	79% 0% 21% 30%	Cycle III # of subprojects 346 78 109 533 Cycle III 11,230,338,876	65% 15% 20%	Cycle IV # of subprojects 385 43 120 548 PRF Bt Cycle IV 13,537,819,259	70% 8% 22% adget of 30%	Cycle V # of subprojects 158 1 148 307 cycle I-VIII Cycle V 11,261,232,579	51% 0% 48% 32%	Cycle VI # of subprojects 9, 217 61 12 39 126 35 Cycle VI Cycle VI 15,108,831,415 37	Cycle VII # of subprojects 6 25(1 6 19 55 Cycle VI 6 18,958,682,117	54% 8 4% 5 42% 463 I 37%	Cycle VIII # of subprojects Pending Pending Pending Cycle VIII 15,500,640,890	[38%	Total # of subprojects 1,861 152 872 2885 2885 Total 97,988,883,260	65% 5% 30% 33%
Subproject implementation Community Force Account Joint Investment Contractor Total Sector Education Public Work and Transportation	Cycle I # of subprojects 165 0 83 248 Cycle I 2,923,386,450 2,445,253,465	67% 0% 33% 26% 22%	Cycle II # of subprojects 340 91 431 Cycle II 9,467,951,674 13,070,091,993	79% 0% 21% 30% 41%	Cycle III # of subprojects 346 78 109 533 Cycle III 11,230,338,876 18,707,183,942	65% 15% 20% 20%	Cycle IV # of subprojects 385 43 120 548 PRF Bt Cycle IV 13,537,819,259 16,327,345,968	70% 8% 22% idget c 30% 36%	Cycle V # of subprojects 158 1 148 307 yycle I-VIII Cycle V 11,261,232,579 14,319,560,627	51% 0% 48% 32% 41%	Cycle VI # of subprojects 9, 217 61 12 35 126 35 Cycle VI Cycle VI 15,108,831,415 37 11,073,324,108 27	Cycle VII # of subprojects 6 250 6 19 55 Cycle VII 6 18,958,682,117 6 18,958,682,117 6 11,081,897,440	54% 8 4% 5 42% 463 I 1 37% 21%	Cycle VIII # of subprojects Pending Pending Pending Cycle VIII 15,500,640,890 9,996,375,878	1 38% 25%	Total # of subprojects 1,861 152 872 2885 Total 97,988,883,260 97,021,033,421	65% 5% 30% 33% 32%
Subproject implementation Community Force Account Joint Investment Contractor Total Sector Education Public Work and Transportation Health	Cycle I # of subprojects 165 0 83 248 Cycle I 2,923,386,450 2,445,253,465 4,879,149,317	67% 0% 33% 26% 22% 44%	Cycle II # of subprojects 340 0 91 431 Cycle II 9,467,951,674 13,070,091,993 5,957,927,559	79% 0% 21% 30% 41% 19%	Cycle III # of subprojects 346 78 109 533 Cycle III 11,230,338,876 18,707,183,942 9,058,391,661	65% 15% 20% 26% 43% 21%	Cycle IV # of subprojects 385 43 120 548 PRF Bt Cycle IV 13,537,819,259 16,327,345,968 8,739,412,897	70% 8% 22% adget c 30% 36% 19%	Cycle V # of subprojects 158 1 1 148 307 yycle I-VIII Cycle V 11,261,232,579 14,319,560,627 6,489,796,041	51% 0% 48% 32% 41% 18%	Cycle VI # of subprojects 9, 217 61 12 35 126 35 217 61 126 35 217 126 126 35 217 126 15,108,831,415 37 11,073,324,108 27 10,210,519,823 25	Cycle VII # of subprojects 6 250 1 1 6 19 55 Cycle VII 1 6 18,958,682,117 6 11,081,897,444 6 15,584,604,645	54% 8 4% 5 42% 463 I 37% 21% 30%	Cycle VIII # of subprojects Pending Pending Pending Cycle VIII 15,500,640,890 9,996,375,878 8,414,530,862	38% 25% 21%	Total # of subprojects 1,861 152 872 2885 Total 97,988,883,260 97,021,033,421 69,334,32,805	65% 5% 30% 33% 32% 23%
Subproject implementation Community Force Account Joint Investment Contractor Total Sector Education Public Work and Transportation Health Agricultural Infrastructure	Cycle I # of subprojects 165 0 0 83 248 Cycle I 2,923,386,450 2,445,253,465 4,879,149,317 791,674,164	67% 0% 33% 26% 22% 44% 7%	Cycle II # of subprojects 340 0 91 431 Cycle II 9,467,951,674 13,070,091,993 5,957,927,559 1,659,395,685	79% 0% 21% 30% 41% 19% 5%	Cycle III # of subprojects 346 78 109 533 Cycle III 11,230,338,876 18,707,183,942 9,058,391,661 1,993,290,440	65% 15% 20% 20% 26% 43% 21% 5%	Cycle IV # of subprojects 385 43 120 548 PRF Bt Cycle IV 13,537,819,259 16,537,345,968 8,739,412,897 1,451,142,077	70% 8% 22% adget c 30% 36% 19% 3%	Cycle V # of subprojects 158 307 yycle I-VIII Cycle V 11,261,232,579 14,319,560,627 6,489,796,041 603,963,099	51% 0% 48% 32% 41% 18% 2%	Cycle VI # of subprojects 9, 217 61 12 39 126 35 Cycle VI Structure Cycle VI 15,108,831,415 37 10,73,324,108 27 10,210,519,823 25 1,941,310,011 55	Cycle VII # of subprojects 6 250 1 10 55 10 Cycle VI 10 6 19 55 10 6 18,958,682,11 6 11,081,897,440 6 15,584,604,643 2,333,098,200 2,333,098,200	54% 8 4% 5 42% 463 I 37% 1 21% 30% 5	Cycle VIII # of subprojects Pending Pending Pending 15,500,640,890 9,996,375,878 8,414,530,862 2,847,768,444	I 38% 25% 21% 7%	Total # of subprojects 1,861 152 872 2885 Total 97,988,883,260 97,021,033,421 69,334,332,805 13,621,642,129	65% 5% 30% 33% 32% 23% 5%
Subproject implementation Community Force Account Joint Investment Contractor Total Sector Education Public Work and Transportation Health Agricultural Infrastructure Capacity Building/ITE	Cycle I # of subprojects 165 0 83 248 Cycle I 2,923,386,450 2,445,253,465 4,879,149,317 791,674,164 84,828,785	67% 0% 33% 26% 22% 44% 7% 1%	Cycle II # of subprojects 340 0 91 431 Cycle II 9,467,951,674 13,070,091,993 5,957,927,559 1,659,395,685 1,676,671,851	79% 0% 21% 30% 41% 19% 5%	Cycle III # of subprojects 346 78 109 533 Cycle III 11,230,338,876 18,707,183,942 9,058,391,661 1,993,290,440 2,732,990,356	65% 15% 20% 20% 26% 43% 21% 5% 6%	Cycle IV # of subprojects 385 43 120 548 PRF Bt Cycle IV 13,537,819,259 16,327,345,968 8,739,412,897 1,451,142,077 4,804,352,982	70% 8% 22% adget c 30% 36% 19% 3% 11%	Cycle V # of subprojects 158 307 cycle I-VIII Cycle V 11,261,232,579 14,319,560,627 6,489,796,041 603,963,099 2,600,232,336	51% 0% 48% 32% 41% 18% 2% 7%	Cycle VI # of subprojects 9 217 61 12 39 126 35 Cycle VI Cycle VI 15,108,831,415 37 11,073,324,108 27 10,210,519,823 25 1,941,310,011 57 2,495,344,473 65	Cycle VII # of subprojects 6 250 1 10 5 5 Cycle VI Cycle VI 6 18,958,682,111 6 11,081,897,444 6 15,584,604,644 6 2,333,098,203 3,734,519,366 3,734,519,366	54% 8 4% 5 42% 463 1 37% 1 21% 30% 5	Cycle VIII # of subprojects Pending Pending Pending 15,500,640,890 9,996,375,878 8,414,530,862 2,847,768,444 3,666,518,620	38% 25% 21%	Total # of subprojects 1,861 152 872 2885 Total 97,988,883,260 97,021,033,421 69,334,332,805 13,621,642,129 21,735,458,771	65% 5% 30% 33% 32% 23% 5% 7%
Subproject implementation Community Force Account Joint Investment Contractor Total Sector Education Public Work and Transportation Health Agricultural Infrastructure	Cycle I # of subprojects 165 0 0 83 248 Cycle I 2,923,386,450 2,445,253,465 4,879,149,317 791,674,164	67% 0% 33% 26% 22% 44% 7% 1%	Cycle II # of subprojects 340 0 91 431 Cycle II 9,467,951,674 13,070,091,993 5,957,927,559 1,659,395,685	79% 0% 21% 30% 41% 19% 5%	Cycle III # of subprojects 346 78 109 533 Cycle III 11,230,338,876 18,707,183,942 9,058,391,661 1,993,290,440	65% 15% 20% 20% 26% 43% 21% 5% 6%	Cycle IV # of subprojects 385 43 120 548 PRF Bt Cycle IV 13,537,819,259 16,537,345,968 8,739,412,897 1,451,142,077	70% 8% 22% adget c 30% 36% 19% 3% 11%	Cycle V # of subprojects 158 307 yycle I-VIII Cycle V 11,261,232,579 14,319,560,627 6,489,796,041 603,963,099	51% 0% 48% 32% 41% 18% 2% 7%	Cycle VI # of subprojects 9, 217 61 12 39 126 35 Cycle VI Structure Cycle VI 15,108,831,415 37 10,73,324,108 27 10,210,519,823 25 1,941,310,011 55	Cycle VII # of subprojects 6 250 1 10 55 10 Cycle VI 10 6 19 55 10 6 18,958,682,11 6 11,081,897,440 6 15,584,604,643 2,333,098,200 2,333,098,200	54% 8 4% 5 42% 463 1 37% 1 21% 30% 5	Cycle VIII # of subprojects Pending Pending Pending 15,500,640,890 9,996,375,878 8,414,530,862 2,847,768,444	I 38% 25% 21% 7%	Total # of subprojects 1,861 152 872 2885 Total 97,988,883,260 97,021,033,421 69,334,332,805 13,621,642,129	65% 5% 30% 33% 32% 23% 5% 7%
Subproject implementation Community Force Account Joint Investment Contractor Total Sector Education Public Work and Transportation Health Agricultural Infrastructure Capacity Building/ITE	Cycle I # of subprojects 165 0 83 248 Cycle I 2,923,386,450 2,445,253,465 4,879,149,317 791,674,164 84,828,785	67% 0% 33% 26% 22% 44% 7% 1%	Cycle II # of subprojects 340 0 91 431 Cycle II 9,467,951,674 13,070,091,993 5,957,927,559 1,659,395,685 1,676,671,851 31,832,038,7	79% 0% 21% 30% 41% 5% 5% 5%	Cycle III # of subprojects 346 78 109 533 Cycle III 11,230,338,876 18,707,183,942 9,058,391,661 1,993,290,440 2,732,990,356 43,722,195,2	65% 15% 20% 26% 43% 21% 5% 6% 74	Cycle IV # of subprojects 385 43 120 548 PRF Bt Cycle IV 13,537,819,259 16,527,345,968 8,739,412,897 1,451,142,077 4,804,352,982 44,860,073,11	70% 8% 22% adget c 30% 36% 19% 3% 11%	Cycle V # of subprojects 158 307 yycle I-VIII Cycle V 11,261,232,579 14,319,560,627 6,489,796,041 603,963,099 2,600,232,336 35,274,784,6	51% 0% 48% 32% 41% 18% 2% 7%	Cycle VI # of subprojects 9, 217 61 12 33 126 35 3 3 Cycle VI 15,108,831,415 37 10,210,519,823 25 1,941,310,011 55 2,495,344,473 69 40,829,329,832 40	Cycle VII # of subprojects 6 250 1 10 5 5 Cycle VI Cycle VI 6 18,958,682,111 6 11,081,897,444 6 15,584,604,644 6 2,333,098,203 3,734,519,366 3,734,519,366	54% 8 4% 5 42% 463 1 37% 21% 30% 5% 7%	Cycle VIII # of subprojects Pending Pending Pending 15,500,640,890 9,996,375,878 8,414,530,862 2,847,768,444 3,606,518,620 40,365,834,694	38% 25% 21% 7% 9%	Total # of subprojects 1,861 152 872 2885 Total 97,988,883,260 97,021,033,421 69,334,332,805 13,621,642,129 21,735,458,771	65% 5% 30% 33% 32% 23% 5% 7%
Subproject implementation Community Force Account Joint Investment Contractor Total Sector Education Public Work and Transportation Health Agricultural Infrastructure Capacity Building/ITE Total	Cycle I # of subprojects 165 0 83 248 Cycle I 2,923,386,450 2,445,253,465 4,879,149,317 791,674,164 84,828,785 11,124,292,18	67% 0% 33% 26% 22% 44% 7% 1%	Cycle II # of subprojects 340 0 91 431 Cycle II 9,467,951,674 13,070,091,993 5,957,927,559 1,659,395,685 1,676,671,851	79% 0% 21% 30% 41% 5% 5% 5%	Cycle III # of subprojects 346 78 109 533 Cycle III 11,230,338,876 18,707,183,942 9,058,391,661 1,993,290,440 2,732,990,356	65% 15% 20% 26% 43% 21% 5% 6% 74	Cycle IV # of subprojects 385 43 120 548 PRF Bt Cycle IV 13,537,819,259 16,327,345,968 8,739,412,897 1,451,142,077 4,804,352,982	70% 8% 22% adget c 30% 36% 19% 3% 11%	Cycle V # of subprojects 158 307 cycle I-VIII Cycle V 11,261,232,579 14,319,560,627 6,489,796,041 603,963,099 2,600,232,336	51% 0% 48% 32% 41% 18% 2% 7%	Cycle VI # of subprojects 9 217 61 12 39 126 35 Cycle VI Cycle VI 15,108,831,415 37 11,073,324,108 27 10,210,519,823 25 1,941,310,011 57 2,495,344,473 65	Cycle VII # of subprojects 6 250 1 1 6 19 55 1 6 18,958,662,117 6 11,081,897,440 6 15,584,604,643 2,333,098,200 3,734,519,366 51,692,801,778 1 Cycle VI Cycle VI	54% 8 4% 5 42% 463 I 1 21% 1 21% 1 30% 5 5% 7% 7%	Cycle VIII # of subprojects Pending Pending Pending 15,500,640,890 9,996,375,878 8,414,530,862 2,847,768,444 3,666,518,620	38% 25% 21% 7% 9%	Total # of subprojects 1,861 152 872 2885 Total 97,988,883,260 97,021,033,421 69,334,332,805 13,621,642,129 21,735,458,771 299,701,350,3	65% 5% 30% 33% 32% 23% 5% 7%
Subproject implementation Community Force Account Joint Investment Contractor Total Sector Education Health Agricultural Infrastructure Capacity Building/ITE Total Provinces	Cycle I # of subprojects 165 0 83 248 Cycle I 2,923,386,450 2,445,253,465 4,879,149,317 791,674,164 84,828,785 11,124,292,18	67% 0% 33% 26% 22% 44% 7% 1% 31	Cycle II # of subprojects 340 0 91 431 Cycle II 9,467,951,674 13,070,091,993 5,957,927,559 1,659,395,685 1,676,671,851 31,832,038,7	79% 0% 21% 30% 41% 19% 5% 5% 62	Cycle III # of subprojects 346 78 109 533 Cycle III 11,230,338,876 18,707,183,942 9,058,391,661 1,993,290,440 2,732,990,356 43,722,195,2	65% 15% 20% 26% 43% 21% 5% 6% 74	Cycle IV # of subprojects 385 43 120 548 PRF Bt Cycle IV 13,537,819,259 16,527,345,968 8,739,412,897 1,451,142,077 4,804,352,982 44,860,073,11	70% 8% 22% 30% 36% 19% 3% 11% 83	Cycle V # of subprojects 158 307 yycle I-VIII Cycle V 11,261,232,579 14,319,560,627 6,489,796,041 603,963,099 2,600,232,336 35,274,784,6	51% 0% 48% 32% 41% 18% 2% 7% 82	Cycle VI # of subprojects 9, 217 61 12 35 126 35 Cycle VI 37 15,108,831,415 37 10,210,519,823 25 1,941,310,011 59 2,495,344,473 66 40,829,329,832 Cycle VI	Cycle VII # of subprojects 6 250 10 19 55 Cycle VI 6 18,958,682,111 6 11,081,897,440 6 15,584,604,643 2,333,098,200 3,734,519,360 51,692,801,778 Cycle VI 6 5,877,999,912	54% 54% 8 4% 5 42% 463 1 1 1 1 30% 5% 7% 1 11%	Cycle VIII # of subprojects Pending Pending Pending Pending 15,500,640,890 9,996,375,878 8,414,530,862 2,847,768,444 3,606,518,620 40,365,834,694	1 38% 25% 21% 7% 9%	Total # of subprojects 1,861 152 872 2885 Total 97,988,883,260 97,021,033,421 69,334,332,805 13,621,642,129 21,735,458,771 299,701,350,3 Total	65% 5% 30% 32% 23% 5% 7% 86
Subproject implementation Community Force Account Joint Investment Contractor Total Sector Education Public Work and Transportation Health Agricultural Infrastructure Capacity Building/ITE Total Provinces Luangnamtha	Cycle I # of subprojects 165 0 83 248 Cycle I 2,923,386,450 2,445,253,465 4,879,149,317 791,674,164 84,828,785 11,124,292,18 Cycle I	67% 0% 33% 26% 22% 44% 7% 1% 31	Cycle II # of subprojects 340 0 91 431 Cycle II 9,467,951,674 13,070,091,993 5,957,927,559 1,659,395,685 1,676,671,851 31,832,038,7 Cycle II	79% 0% 21% 30% 41% 19% 5% 5% 5% 62	Cycle III # of subprojects 346 78 109 533 Cycle III 11,230,338,876 18,707,183,942 9,058,391,661 1,993,290,440 2,732,990,356 43,722,195,2 Cycle III	65% 15% 20% 26% 43% 21% 5% 6% 74	Cycle IV # of subprojects 385 43 120 548 PRF Bt Cycle IV 13,537,819,259 16,327,345,968 8,739,412,897 1,451,142,077 4,804,352,982 44,860,073,1 Cycle IV	70% 8% 22% adget c 30% 36% 19% 3% 11% 83	Cycle V # of subprojects 158 307 yycle I-VIII Cycle V 11,261,232,579 14,319,560,627 6,489,796,041 603,963,099 2,600,232,336 35,274,784,6	51% 0% 48% 32% 41% 18% 2% 7% 82	Cycle VI # of subprojects 9, 217 61 12 39 126 35 Cycle VI 15,108,831,415 37 10,73,324,108 27 10,210,519,823 25 2,495,344,473 69 40,829,329,832 Cycle VI 8,091,156,640 20	Cycle VII # of subprojects 6 250 1 19 55 Cycle VI 6 18,958,682,111 6 11,081,897,444 6 15,584,604,644 6 3,734,519,366 51,692,801,778 Cycle VI 6 51,7999,911 6 5,877,999,914 6 14,092,405,843	54% 8 4% 5 42% 463 I 37% 121% 30% 5% 7% I 11% 11% 27%	Cycle VIII # of subprojects Pending Pending Pending 15,500,640,890 9,996,375,878 8,414,530,862 2,847,768,444 3,606,518,620 40,365,834,694 Cycle VIII 5,061,794,445	[38% 25% 21% 7% 9%	Total # of subprojects 1,861 152 872 2885 Total 97,988,883,260 97,021,033,421 69,334,332,805 13,621,642,129 21,735,458,771 299,701,380,3 Total 19,030,950,999	65% 5% 30% 32% 23% 5% 7% 86
Subproject implementation Community Force Account Joint Investment Contractor Total Sector Education Public Work and Transportation Health Agricultural Infrastructure Capacity Building/ITE Total Provinces Luangnamtha Huaphanh	Cycle I # of subprojects 165 0 83 248 Cycle I 2,923,386,450 2,445,253,465 4,879,149,317 791,674,164 84,828,785 111,124,292,18 Cycle I - 3,556,199,010	67% 0% 33% 26% 22% 44% 7% 1% 81 0% 81	Cycle II # of subprojects 340 0 91 431 Cycle II 9,467,951,674 13,070,091,993 5,957,927,559 1,659,395,685 1,676,671,851 31,832,038,7 Cycle II - 16,520,478,892	79% 0% 21% 30% 41% 19% 5% 5% 5% 5% 5% 5% 5% 0%	Cycle III # of subprojects 346 78 109 533 Cycle III 11,230,338,876 18,707,183,942 9,058,391,661 1,993,290,440 2,732,990,356 43,722,195,2 Cycle III	65% 15% 20% 26% 43% 21% 5% 6% 74	Cycle IV # of subprojects 385 43 120 548 PRF Bt Cycle IV 13,537,819,259 16,527,345,968 8,739,412,897 1,451,142,077 4,804,352,982 44,860,073,1 Cycle IV	70% 8% 22% 30% 36% 19% 3% 11% 83	Cycle V # of subprojects 158 11 148 307 cycle I-VIII Cycle V 11,261,232,579 14,319,560,627 6,489,796,041 603,963,099 2,600,232,336 35,274,784,6 35,274,784,6 Cycle V	51% 0% 48% 48% 41% 18% 2% 7% 82 0% 38% 16%	Cycle VI # of subprojects 9 217 61 12 33 126 35 3 126 12 33 126 35 3 126 12 33 126 35 3 126 12 33 126 35 3 126 3 126 15,108,831,415 37 10,210,519,823 25 1,941,310,011 59 2,495,344,473 69 40,829,329,832 25 Cycle VI 8,091,156,640 20 10,438,746,508 26 5,694,478,240 14	Cycle VII # of subprojects 6 250 1 1 6 19 55 Cycle VI 6 18,958,682,117 6 15,584,604,645 2,333,098,200 3,734,519,366 51,692,801,778 Cycle VI 6 58,7699,801,789 6 5,877,999,911 6 14,092,405,842 6 7,240,782,203	54% 8 49% 5 42% 463 I 37% 121% 30% 5% 7% I 11% 11% 11% 14%	Cycle VIII # of subprojects Pending Pending Pending 15,500,640,890 9,996,375,878 8,414,530,862 2,847,768,444 3,666,518,620 40,365,834,694 Cycle VIII 5,001,794,445 9,724,584,076	[38% 25% 21% 7% 9% 9%	Total # of subprojects 1,861 152 872 2885 Total 97,988,883,260 97,021,033,421 69,334,332,805 13,621,642,129 21,735,458,771 299,701,350,3 Total 19,030,950,999 102,775,125,789	65% 5% 30% 32% 23% 5% 7% 86
Subproject implementation Community Force Account Joint Investment Contractor Total Sector Education Health Agricultural Infrastructure Capacity Building/ITE Total Provinces Luangnamtha Huaphanh Xiengkhuang Savannakhet	Cycle I # of subprojects 165 0 83 248 Cycle I 2,923,386,450 2,445,253,465 4,879,149,317 791,674,164 84,828,785 11,124,292,18 Cycle I - 3,556,199,010	67% 0% 33% 26% 22% 44% 7% 1% 1% 81	Cycle II # of subprojects 340 0 91 431 Cycle II 9,467,951,674 13,070,091,993 5,957,927,559 1,659,395,685 1,676,671,851 31,832,038,7 Cycle II	79% 0% 21% 41% 19% 5% 5% 62	Cycle III # of subprojects 346 78 109 533 Cycle III 11,230,338,876 18,707,183,942 9,058,391,661 1,993,290,440 2,732,990,356 43,722,195,2 Cycle III 	65% 15% 20% 26% 43% 21% 5% 6% 74 0% 38% 19% 21%	Cycle IV # of subprojects 385 43 120 548 PRF Bt Cycle IV 13,537,819,259 16,327,345,968 8,739,412,897 1,451,142,077 4,804,352,982 44,860,073,1 Cycle IV 	70% 8% 22% 30% 36% 19% 3% 11% 83 0% 41% 19% 20%	Cycle V # of subprojects 158 307 yycle I-VIII Cycle V 11,261,232,579 14,319,560,627 6,489,796,041 603,963,099 2,600,232,336 35,274,784,66 35,274,784,65 Cycle V 	51% 0% 48% 48% 41% 18% 2% 7% 82 0% 38% 16% 22%	Cycle VI # of subprojects 9, 217 61 12 35 126 35 126 35 127 126 128 32 129 32 11,073,324,108 27 10,210,519,823 25 1,941,310,011 59 2,495,344,473 69 40,829,329,832 20 Cycle VI 8,091,156,640 20 10,438,746,508 26 5,694,478,240 14 9,188,430,832 23 23	Cycle VII # of subprojects 6 250 1 1 6 19 55 Cycle VII 1 6 19 55 Cycle VI 1 6 19,958,682,117 6 15,584,604,644 2,333,098,208 3,734,519,366 51,692,801,778 Cycle VI 6 6 5,877,999,911 6 14,092,405,644 6 14,092,405,644 51,692,801,778 Cycle VI 6 6 14,092,405,644 6 14,092,405,644 6 14,092,405,644 6 14,092,405,644 6 14,018,202,603 6 10,169,762,098 6 10,169,762,098	54% 8 4% 5 42% 463 1 37% 1 30% 5 5% 7% 1 11% 11% 11% 14% 20%	Cycle VIII # of subprojects Pending Pending Pending 15,500,640,890 9,996,375,878 8,414,530,862 2,847,768,444 3,606,518,620 40,365,834,694 Cycle VIII 5,061,794,445 9,724,584,076 5,127,527,966 8,504,380,860	[38% 25% 21% 7% 9% 9% [13% 24% 13%	Total # of subprojects 1,861 152 872 2885 7001 97,928,883,260 97,021,033,421 69,334,332,805 13,621,642,129 21,735,458,771 299,701,350,3 Total 19,030,950,999 102,775,125,789 40,489,678,763 68,822,959,674	65% 5% 30% 32% 23% 5% 7% 86 6% 34% 14%
Subproject implementation Community Force Account Joint Investment Contractor Total Sector Education Health Agricultural Infrastructure Capacity Building/ITE Total Provinces Luangnamtha Huaphanh Xiengkhuang Savannakhet Savannak	Cycle I # of subprojects 165 0 83 248 Cycle I 2,923,386,450 2,445,253,465 4,879,149,317 791,674,164 84,828,785 11,124,292,18 Cycle I - 3,556,199,010 - 4,025,700,875 -	67% 0% 33% 26% 22% 44% 7% 1% 1% 81	Cycle II # of subprojects 340 0 91 431 Cycle II 9,467,951,674 13,070,091,993 5,957,927,559 1,659,395,685 1,676,671,851 31,832,038,7 Cycle II - 16,520,478,892 - -	79% 0% 21% 30% 41% 19% 5% 5% 5% 5% 62	Cycle III # of subprojects 346 78 109 533 Cycle III 11,230,338,876 18,707,183,942 9,058,391,661 1,993,290,440 2,732,990,356 43,722,195,2 Cycle III - - 16,811,761,284 8,344,024,546 9,072,684,999 5,409,224,442	65% 15% 20% 20% 20% 20% 21% 5% 6% 74 0% 38% 19% 21% 12%	Cycle IV # of subprojects 385 43 120 548 PRF Bt Cycle IV 13,537,819,259 16,327,345,968 \$,739,412,897 1,451,142,077 4,804,352,982 44,860,073,1 Cycle IV 	70% 8% 22% 30% 36% 19% 3% 11% 83 0% 41% 19% 20% 12%	Cycle V # of subprojects 158 307 yycle I-VIII Cycle V 11,261,232,579 14,319,560,627 6,489,796,041 603,963,099 2,600,232,336 35,274,784,6 Cycle V 	519% 0% 48% 48% 41% 18% 2% 7% 82 0% 38% 16% 22% 15%	Cycle VI # of subprojects 9, 217 61 12 39 126 35 Cycle VI 15,108,831,415 37 11,073,324,108 27 10,210,519,823 25 1,941,310,011 59 2,495,344,473 61 40,829,329,832 40,829,329,832 Cycle VI 8,091,156,640 20 10,438,746,508 26 5,694,478,240 14 9,188,430,832 23 4,216,501,230 10	Cycle VII # of subprojects 6 250 1 1 6 19 55 5 Cycle VI 6 18,958,662,111 6 11,081,897,440 6 15,584,604,643 2,333,098,200 3,734,519,366 3,734,519,366 51,692,801,778 Cycle VI 6 5,877,999,914 6 14,092,405,843 6 7,240,782,099 6 14,052,405,421,403 6 7,240,782,099 6 14,052,414,03 6 7,240,782,099 6 14,052,414,03	54% 54% 8 4% 5 463 I 37% 21% 30% 5% 7% I 11% 11% 11% 11% 20% 8%	Cycle VIII # of subprojects Pending Pending Pending Pending 15,500,640,890 9,996,375,878 8,414,530,862 2,847,768,444 3,606,518,620 40,365,834,694 Cycle VIII 5,061,794,445 9,724,584,076 5,127,527,966 8,504,380,860 3,736,457,446	38% 25% 21% 7% 9% 13% 24% 13% 21%	Total # of subprojects 1,861 152 872 2885 Total 97,988,883,260 97,021,033,421 69,334,332,805 13,621,642,129 21,735,458,771 299,701,350,3 Total 19,030,950,999 102,775,125,789 40,489,678,763 68,822,959,674 28,182,959,315	65% 5% 30% 32% 23% 5% 7% 86 6% 34% 14% 23% 9%
Subproject implementation Community Force Account Joint Investment Contractor Total Sector Education Public Work and Transportation Health Agricultural Infrastructure Capacity Building/ITE Total Provinces Luangnamtha Huaphanh Xiengkhuang Savannakhet Saravanh Champasack	Cycle I # of subprojects 165 0 83 248 Cycle I 2,923,386,450 2,445,253,465 4,879,149,317 791,674,164 84,828,785 111,124,292,18 Cycle I - 3,556,199,010	67% 0% 33% 22% 22% 44% 7% 1% 1% 81 0% 32% 0% 33%	Cycle II # of subprojects 340 0 91 431 Cycle II 9,467,951,674 13,070,091,993 5,957,927,559 1,659,395,685 1,676,671,851 31,832,038,7 Cycle II - 16,520,478,892	7996 0% 21% 30% 41% 19% 5% 5% 62	Cycle III # of subprojects 346 78 109 533 Cycle III 11,230,338,876 18,707,183,942 9,058,391,661 1,993,290,440 2,732,990,356 43,722,195,2 Cycle III 	65% 15% 20% 20% 43% 21% 6% 6% 74 	Cycle IV # of subprojects 385 43 120 548 PRF Bt Cycle IV 13,537,819,259 16,327,345,968 8,739,412,897 1,451,142,077 4,804,352,982 44,860,073,1 Cycle IV 	70% 8% 22% 30% 36% 19% 3% 11% 83 0% 11% 83	Cycle V # of subprojects 158 307 yycle I-VIII Cycle V 11,261,232,579 14,319,560,627 6,489,796,041 603,963,099 2,600,232,336 35,274,784,66 35,274,784,65 Cycle V 	519% 0% 48% 48% 18% 2% 7% 82 0% 38% 16% 22% 15% 9%	Cycle VI # of subprojects 9 217 61 12 39 126 35 Cycle VI 15,108,831,415 37 10,73,324,108 27 10,210,519,823 25 2,495,344,473 69 40,829,329,832 40,829,329,832 Cycle VI 8,091,156,640 20 10,438,746,508 26 5,694,478,240 14 9,188,430,832 23 4,216,501,230 10 3,200,016,377 85	Cycle VII # of subprojects 6 250 1 10 6 19 55 Cycle VI 6 18,958,682,11 6 11,081,897,440 6 15,584,690,464 7 2,333,098,200 3,734,519,368 51,692,801,778 Cycle VI 6 5,877,999,912 6 14,092,405,843 6 7,240,782,209 6 10,169,762,098 6 4,059,421,402 6 4,059,421,402 6 4,059,421,402	54% 54% 8 49% 5 42% 463 I 37% 21% 30% 5% 7% I 11% 27% 14% 20% 8% 12%	Cycle VIII # of subprojects Pending Pending Pending 15,500,640,890 9,996,375,878 8,414,530,862 2,847,768,444 3,606,518,620 40,365,834,694 Cycle VIII 5,061,794,445 9,724,584,076 5,127,527,966 8,504,380,860 3,736,457,446 4,519,268,657	[38% 25% 21% 9% 9% 13% 24% 13% 24% 13% 21% 9%	Total # of subprojects 1,861 152 872 2885 Total 97,988,883,260 97,021,033,421 69,334,332,805 13,621,642,129 21,735,458,771 299,701,350,3 Total 19,030,950,999 102,775,125,789 40,489,678,763 68,822,959,674 28,182,959,315 32,663,538,232	65% 5% 30% 32% 23% 5% 7% 86 6% 34% 14% 23% 23% 9%
Subproject implementation Community Force Account Joint Investment Contractor Total Sector Education Public Work and Transportation Health Agricultural Infrastructure Capacity Building/ITE Total Provinces Luangnamtha Huaphanh Xiengskhuang Savannakhet Saravanh	Cycle I # of subprojects 165 0 83 248 Cycle I 2,923,386,450 2,445,253,465 4,879,149,317 791,674,164 84,828,785 11,124,292,18 Cycle I - 3,556,199,010 - 4,025,700,875 -	67% 0% 33% 26% 22% 44% 1% 1% 31 0% 32% 0% 32% 0% 32% 0%	Cycle II # of subprojects 340 0 91 431 Cycle II 9,467,951,674 13,070,091,993 5,957,927,559 1,659,395,685 1,676,671,851 31,832,038,7 Cycle II - 16,520,478,892 - -	7996 0% 21% 30% 41% 19% 5% 5% 5% 62	Cycle III # of subprojects 346 78 109 533 Cycle III 11,230,338,876 18,707,183,942 9,058,391,661 1,993,290,440 2,732,990,356 43,722,195,2 Cycle III - - 16,811,761,284 8,344,024,546 9,072,684,999 5,409,224,442	65% 15% 20% 20% 26% 43% 5% 6% 6% 6% 6% 12% 19% 21% 21% 9% 0% 0% 0%	Cycle IV # of subprojects 385 43 120 548 PRF Bt Cycle IV 13,537,819,259 16,327,345,968 \$,739,412,897 1,451,142,077 4,804,352,982 44,860,073,1 Cycle IV 	70%6 8%6 22%6 30%6 36%6 19%6 3%7 11%6 88 8 8 3 9%6 11%6 19%6 20%6 12%6 0%6	Cycle V # of subprojects 158 307 yycle I-VIII Cycle V 11,261,232,579 14,319,560,627 6,489,796,041 603,963,099 2,600,232,336 35,274,784,6 Cycle V 	51% 0% 48% 48% 41% 18% 2% 7% 82 82 0% 5% 5% 0% 0%	Cycle VI # of subprojects 9, 217 61 12 39 126 35 Cycle VI 15,108,831,415 37 11,073,324,108 27 10,210,519,823 25 1,941,310,011 59 2,495,344,473 61 40,829,329,832 40,829,329,832 Cycle VI 8,091,156,640 20 10,438,746,508 26 5,694,478,240 14 9,188,430,832 23 4,216,501,230 10	Cycle VII # of subprojects 6 250 1 10 6 19 55 Cycle VI 6 18,958,682,11 6 11,081,897,440 6 15,584,690,464 7 2,333,098,200 3,734,519,368 51,692,801,778 Cycle VI 6 5,877,999,912 6 14,092,405,843 6 7,240,782,209 6 10,169,762,098 6 4,059,421,402 6 4,059,421,402 6 4,059,421,402	54% 54% 8 4% 5 42% 463 I 37% 121% 30% 5% 7% I 11% 27% 14% 20% 8%	Cycle VIII # of subprojects Pending Pending Pending Pending 15,500,640,890 9,996,375,878 8,414,530,862 2,847,768,444 3,606,518,620 40,365,834,694 Cycle VIII 5,061,794,445 9,724,584,076 5,127,527,966 8,504,380,860 3,736,457,446	38% 25% 21% 7% 9% 13% 24% 13% 21%	Total # of subprojects 1,861 152 872 2885 Total 97,988,883,260 97,021,033,421 69,334,332,805 13,621,642,129 21,735,458,771 299,701,350,3 Total 19,030,950,999 102,775,125,789 40,489,678,763 68,822,959,674 28,182,959,315	65% 5% 30% 32% 23% 5% 7% 86 6% 34% 14% 23% 9%

Annex 11: Community Contribution Budget by sector and by province - Cycle I-VIII (2003-2010)





Cycle VII (04/2011)											
Sector	Subprojects Implementation progress										
Sector	0%	≤50	≥50	100%	Total						
Education	0	1	1	85	87						
Public work and transportation	0	0	1	73	74						
Health	4	2	0	93	99						
Agriculture Infrastructure	0	0	0	17	17						
Capacity Building	0	0	2	184	186						
Total	4	3	4	452	463						

Annex 12: Sub-projects completion by sector VII

Cycle VII (05/2011)										
Sector	Subprojects Implementation progress									
Sector	0%	≤50	≥50	100%	Total					
Education	0	1	1	85	87					
Public work and transportation	0	0	1	73	74					
Health	4	2	0	93	99					
Agriculture Infrastructure	0	0	0	17	17					
Capacity Building	0	0	2	184	186					
Total	4	3	4	452	463					

Cycle VII (06/2011)										
Sector	Subprojects Implementation progress									
Sector	0%	≤50	≥50	100%	Total					
Education	0	1	1	85	87					
Public work and transportation	0	0	2	72	74					
Health	4	0	2	93	99					
Agriculture Infrastructure	0	0	0	17	17					
Capacity Building	0	0	1	185	186					
Total	4	1	6	452	463					



Annex 13: Subprojects Completion by Province and District Cycle VII as of June 2011


Cycle VIII (04/2011)											
S = = 4 = =	Subprojects Implementation progress										
Sector	0%	≤50	≥50	100%	Total						
Education	11	4	45	24	84						
Public work and transportation	13	1	16	27	57						
Health	11	3	40	25	79						
Agriculture Infrastructure	3	2	13	22	40						
Capacity Building	61	3	20	104	188						
Total	99	13	134	202	448						

Cycle VIII (05/2011)											
Sector	Subprojects Implementation progress										
Sector	0%	≤50	≥50	100%	Total						
Education	5	7	33	39	84						
Public work and transportation	12	0	8	37	57						
Health	5	2	18	54	79						
Agriculture Infrastructure	2	2	2	34	40						
Capacity Building	28	2	21	137	188						
Total	52	13	82	301	448						

Cycle VIII (06/2011)											
Sector	Subprojects Implementation progress										
Sector	0%	≤50	≥50	100%	Total						
Education	4	4	18	58	84						
Public work and transportation	9	0	4	44	57						
Health	5	1	16	57	79						
Agriculture Infrastructure	2	0	2	36	40						
Capacity Building	4	1	10	173	188						
Total	24	6	50	368	448						

Annex 15: Subprojects Completion by Province and District Cycle VIII as of June 2011

Annex 16: Subprojects implementation status as of 30 June 201	Annex	16: \$	Subprojec	ts implei	nentation	status as	of 30	June 201
---	-------	--------	-----------	-----------	-----------	-----------	-------	----------



Annex 17: Budget transfers to PRF provincial bank accounts and to communities Koumban accounts (end of June 2011) cycle VII



Annex 18: Budget transfers to PRF provincial bank accounts and to communities Koumban accounts (end of June 2011) cycle VIII




Province /	Tot	tal	Ban		Koumban		District		Province		Higher	
District	Pending	Solved	Pending	Solved	Pending	Solved	Pending	Solved	Pending	Solved	Pending	Solved
Total			0	0	0	0	0	0	0	0	0	0


Annex 19: Number of sub-project proposals submitted and approved by gender Cycle VIII (add data)

Annex 20: PRF staff at National, province, and district levels





Annex 21: Numbers and percentage of PRF staff turnover during Apr - Jun 2011



Annex 22: PRF's Expenditures (US\$) (Apr - Jun 2011)

]	Go	ods																			
									Bidding	Bidding Process				Bidding Process Contract							
s	r.	Descriptions	QTY	Contract No.	Proc. Method	Bank	Estimated Costs USD	Bank NOL	RFQ Preparation	Pre- qualification	Submission Deadline		Bid Evalustion	Bank Submitted & Received	Contract Amount in LAK	Contractor Name	Notification of Award/ Purchase Order	Contract Signed			
1	Aut	to Answering Machine	1 set	PRF/Auto.answering-NS/2011	NS	Post	3,000	5-May-11	6-May-11	No	16-May-11	-	19-May-11	-	17,754,000	DCom Shop	20-May-11	26-May-11			
2	PRF	F Documentary	15 minutes	PRF/Documentary-NS/2011	NS	Post	3,000	24-May-11	25-May-11	No	6-Jun-11	-	17-Jun-11	-	24,153,000	Ms. Vongmany Thepphavong	-	28-Jun-11			
Ι	I <u>Co</u>	onsultant Service																			
								Express	of Interest		Requ	est for Propo	sal			Contract					
s	r. Con	nsultant	QTY	Contract No.	Proc. Method	Bank	Estimated Costs (USD)	TOR Approval	EOI Preparation	Advertised/ Invitation	Deadline	Shortlisted	Bank Submitted & Received	RFP submitted	Contract Amount in USD	Contractor Name	Negotiation Date	Contract Signed			
4		sessment on Capacity ilding of Local Institutions	Firm	1430/PRF.11	CQS	Post	40,000	14-Sep-10	21-Oct-10	25, 27-Oct-10	15-Nov-10	4-May-11	-	16-May-11	48,000	ICON-Institute in consortium with EDC	10-Jun-11	24-Jun-11			

Annex 23: Procurement Monitoring Report- as of June 2011

						В	idding Proces	s	Contractor	/Suplier Contract		Community C	Contract	
No.	Province District	Khoum Ban	Village	Contract No.	Project Name	Bid Opening Date	Bid Evaluation Date	Bank's NOL Submitted & Received	Contractor/Supplier's Name	Amount as Submitted (LAK)	Contract Awarded	Amount (LAK)	Contract Signed	Remarks
1		Marrie Diana	Houa Xieng	PRF/W-S/HM/01.10	School construction	4-Nov-10	5-Nov-10		Hounsuan Xamneua	151,515,910	151,515,910	161.236.129	17-Dec-10	Work Done
2		Meuang Phem		PRF/G-S/HM/02.10				-		6,600,000	6,600,000	6,600,000	17-Dec-10 17-Dec-10	
3		Khang Khao Meuang-Or	Tow Hin Houay Hou	PRF/G-S/HM/02.10 PRF/W-S/HM/03.10	Provide school furniture School construction	4-Nov-10 19-Nov-10	5-Nov-10 19-Nov-10	21-Oct-10	Maneephone Furnitrure Thavixay Const.	236,902,580	236,902,580	247,529,539	1/-Dec-10 16-Jan-10	Work Done Work Done
4	and a set of the set o	Lane Xieng	Had Kay	PRF/W-S/HM/04.10	School construction	4-Nov-10	5-Nov-10	12-Jan-11	Chalemzum Const.	169,378,810	169,378,810	180,459,139	17-Dec-10	Work Done
5		Na Laeng	Pa Ka Tai	PRF/W-S/HM/05.10	School construction	4-Nov-10	5-Nov-10		Lienphonexay Const.	157,956,250	157,956,250	168,129,839	17-Dec-10	Work Done
6	100	Meuang Phan	Done	PRF/W-S/HM/06.10	School construction	4-Nov-10	5-Nov-10		Mingkhamdang Const.	180,982,330	180,982,330	192,062,659	17-Dec-10	Work Done
7	Ξ	Meuang Bor	That Pha Tung	PRF/W-S/HM/07.10	Dispensary construction	4-Nov-10	5-Nov-10		Lienphonexay Const.	194,947,040	194,947,040	206,480,739	17-Dec-10	Work Done
8		Song Khao	Na Ngew	PRF/W-S/HM/09.10	Lower secondary school construction	4-Nov-10	5-Nov-10		Dok keo Const.	157,598,400	157,598,400	169.585.468	17-Dec-10	Work Done
°		Song Khao	Iva Ivgew	PRP/W-3/PLV/09.10	Sub total (Houanueng):	4-1807-10	3-1809-10		Dok keo Const.	1,255,881,320	1,255,881,320	1,332,083,512	17-Dec-10	work Done
9		Vieng Thong	Na Thown	PRF/W-S/VT/01.10	Kindergarten construction	1-Nov-10	3-Nov-10		Khounkham Const.	116,890,800	116.890.800	123.095.800	22-Dec-10	Work Done
10	9	Tad Sah Ban	Phieng Don	PRF/G-S/VT/02.10		1-Nov-10	3-Nov-10 3-Nov-10	-	Ms. Khampout Shop	63,215,000	63,215,000	72,905,000	22-Dec-10 22-Dec-10	Work Done
11		Done Khoun			Spring gravity fed system construction	1-Nov-10		-	SMP Co.	73,537,000	73,537,000	83,742,000		Work Done
12	5	Ban Vat	Hat Sa Vath	PRF/G-S/VT/03.10 PRF/W-S/VT/04.10	Spring gravity fed system construction + additional pipe	1-Nov-10 1-Nov-10	3-Nov-10 3-Nov-10	-		130.615.042	130,735,800	83,742,000 140.255,800	22-Dec-10 22-Dec-10	Work Done Work Done
12			Son Nuea	PRF/W-S/V1/04.10 PRF/W-S/VT/05.10	Primary school construction	1-Nov-10 1-Nov-10	3-Nov-10 3-Nov-10	-	Dok keo Const.	130,015,042	130,733,800	140,235,800	22-Dec-10 22-Dec-10	Work Done Work Done
15	>	Son Nuea	Son Nuea	PRF/W-8/V1/05.10	Primary School construction	1-Nov-10	3-Nov-10	-	Viengxay Chalem Const.				22-Dec-10	Work Done
			-		Sub total (Viengthong):					518,848,542	518,969,300	564,424,300		
14		Thad sah banh	Poum	PRF/W-S/VX/01.10	Primary school construction	11-Dec-10	12-Nov-10	-	Viengxaychalemn Const.	154,199,210	154,199,210	160,797,610	20-Dec-10	Work Done
15		Tong	Long Lao	PRF/G-S/VX/02.10	Spring gravity fed system construction	11-Dec-10	12-Nov-10	-	Air Tong Shop	66,129,000	66,130,000	75,477,900	20-Dec-10	Work Done
16		Poun	Som	PRF/G-S/VX/03.10	Spring gravity fed system construction	11-Dec-10	12-Nov-10	21-Oct-10 2- Jan-11	Ms. Porm Shop	55,365,000	55,365,000	64,638,600	16-Jan-10	Work Done
17		Home Thong	Phieng Ka	PRF/G-S/VX/04.10	Spring gravity fed system construction	11-Dec-10	12-Nov-10	-	Ms. Khamphut Shop	88,155,000	88,615,000	97,888,600	20-Dec-10	Work Done
18		Son Phet	Houay Ya	PRF/G-S/VX/05.10	Spring gravity fed system construction	11-Dec-10	12-Nov-10	-	Souksavanh Shop	75,855,000	75,855,000	85,303,800	20-Dec-10	Work Done
19	6	Soi	Na Hor	PRF/G-S/VX/06.10	Spring gravity fed system renovation (additional taps)	11-Dec-10	12-Nov-10	-	Ms. Bouaphad Shop	20,501,000	20,501,000	21,501,000	20-Dec-10	Work Done
20 21	20	Meuang Kaang	Bor	PRF/W-S/VX/07.10	Primary school construction	11-Dec-10	12-Nov-10	-	Keomany Const.	156,399,750	156,399,750	166,322,950	20-Dec-10	Work Done
21		Xieng Man	Kor	PRF/G-S/VX/08.10	Provide school fumiture	11-Dec-10	12-Nov-10	-	Bounlerd Furniture	23,200,000	23,200,000	29,798,400	20-Dec-10	Work Done
22	-		Vieng	PRF/G-S/VX/09.10	Spring gravity fed system construction	11-Dec-10	12-Nov-10		Ms. Anouseng Shop	74,642,000	74,642,000	\$4,090,800	20-Dec-10	Work Done
22 23		Chard	Yea	PRF/G-S/.VX/10.10	Spring gravity fed system construction	11-Dec-10	12-Nov-10		Khounaly Shop	74,907,000	74,907,000	80,355,800	20-Dec-10	Work Done
24	E	Nam Xang	Phieng Xai	PRF/W-S/VX/11.10	Primary school construction	11-Dec-10	12-Nov-10		Saychalem Const.	145,621,610	145,621,610	155,544,810	20-Dec-10	Work Done
24 25	Houaphan	Nam Nga	Na Ham	PRF/G-S/VX/12.10	Spring gravity fed system construction	11-Dec-10	12-Nov-10		Khounaly Shop	78,597,000	78,597,000	88,544,300	20-Dec-10	Work Done
26		Xieng Luang	Phone Xai	PRF/G-S/VX/13.10	Spring gravity fed system construction	11-Dec-10	12-Nov-10		Thiphaphone Shop	75,900,000	79,100,000	\$8,548,800	20-Dec-10	Work Done
	ž	Theng Loung	Those Ma	110/0-0/10/10/10	Sub total (Vingxay):	The Decent	12-1101-10	-	Thiphaphone Shop	1,089,471,570	1,093,132,570	1,198,813,370	20-20-10	WOIK DOIN
27		Na Tong	Phouk	PRF/G-S/XK/01.10	Spring gravity fed system construction	8-Nov-10	9-Nov-10		Souksavanh Shop	68,904,000	68,904,000	77,949,846	24-Dec-10	Work Done
27 28		Sob Pin	Sob Pin	PRF/W-S/XK/02.10		8-Nov-10	9-Nov-10 9-Nov-10	-	Thiphomyong Const.	149,999,999	149,999,999	160.636.922	24-Dec-10 24-Dec-10	Work Done
29		Sob Sane	Pieng Hom	PRF/W-S/XK/03.10	Dispensary construction Primary school construction	8-Nov-10	9-Nov-10	-		149,892,900	149,892,900	159,802,438	24-Dec-10 24-Dec-10	Work Done
29		Xieng Kor	Sob Vaan	PRF/W-S/XK/04.10	Installation electric line system	8-Nov-10	9-Nov-10		Thang Kong Const. Souksangdeuan Const.	23.592.584	223 362 549	231.544.703	24-Dec-10 24-Dec-10	Work Done
30 31	5		Kong Kham, Phone Na, Ngouam, Nong Kieng	PRF/W-S/XK/05.10		8-Nov-10 8-Nov-10	9-Nov-10 9-Nov-10	-	Ms. Bouaphad Shop	51,200,500	51,260,500	59,260,500	24-Dec-10 24-Dec-10	Work Done
22	공	Ngouam	Ta-on (Sob Poung)	PRF/G-S/XK/06.10	Spring gravity fed system renovation	8-Nov-10	9-Nov-10	-	Ms. Kounaly Shop	61,337,000	61,337,000	71,155,462	24-Dec-10 24-Dec-10	Work Done
22	5	Sob Mone	Sob Mone		Spring gravity fed system construction	8-Nov-10		-		19,411,000		22.411.000	24-Dec-10 24-Dec-10	Work Done
32 33 34	×	Phonh Thong		PRF/G-S/XK/07.10 PRF/W-S/XK/08.10	Spring gravity fed system renovation	8-Nov-10	9-Nov-10 9-Nov-10	-	Ms. Heuangphan Shop	151.415.600	19,411,000 151,415,600	160.961.446	24-Dec-10 24-Dec-10	Work Done
35			Phone Thong		Secondary school construction			-	Thavixay Const.			34,895,846		
		Lao Houng	Kaen Vaen	PRF/G-S/XK/09.10	Spring gravity fed system renovation	8-Nov-10	9-Nov-10	-	Ms. Bouaphad Shop	24,350,000	24,350,000		24-Dec-10	Work Done
36		Phieng Sane	Kor Hai	PRF/W-S/XK/10.10	Secondary school construction	8-Nov-10	9-Nov-10	-	Lienphonesay Const.	162,659,595	162,659,595	172,932,826	24-Dec-10	Work Done
					Sub total (Sengkhor):					862,763,178	1,062,593,143	1,151,550,989		
37 38		Xum Tai	Phieng Hom	PRF/G-S/XT/01.10	Spring gravity fed system construction	15-Nov-10	16-Nov-10	-	Air Tong Shop	62,332,600	62,332,600	71,126,103	23-Dec-10	Work Done
38		Phanh Ngam	Hang Long	PRF/G-S/XT/02.10	Spring gravity fed system extension	15-Nov-10	16-Nov-10	-	XiengChanh Shop	26,820,000	26,820,000	34,936,879	23-Dec-10	Work Done
39 40		Vieng Phan	Na Keua	PRF/G-S/XT/03.10	Spring gravity fed system upgrade	15-Nov-10	16-Nov-10	-	Singkeo Shop	30,441,000	30,441,000	39,704,630	23-Dec-10	Work Done
		Phan Thong	Done	PRF/W-S/XT/04.10	Dispensary construction	15-Nov-10	16-Nov-10	-	Viengxay Const.	199,946,250	199,946,250	210,180,007	23-Dec-10	Work Done
41		Meuang Pao	Peua Neua	PRF/W-S/XT/05.10	Primary school construction	15-Nov-10	16-Nov-10	-	Bounthavysup Const.	160,316,100	160,316,100	170,549,857	23-Dec-10	Work Done
42 43 44 45		Long Kem	Daan	PRF/W-S/XT/06.10	Primary school construction	15-Nov-10	16-Nov-10	-	Tang kong Const.	158,938,900	156,941,700	166,528,706	23-Dec-10	Work Done
43		Phanh Xam	Phieng Tin	PRF/G-S/XT/07.10	Spring gravity fed system construction	15-Nov-10	16-Nov-10	-	Ms. khamphout Shop	38,500,000	38,500,000	46,616,879	23-Dec-10	Work Done
44	t l	Xieng Banh	Houay Kai	PRF/G-S/XT/08.10	Spring gravity fed system construction	15-Nov-10	16-Nov-10	-	Air Tong Shop	55,439,800	54,911,800	65,822,182	23-Dec-10	Work Done
	X		Houay Xieng	PRF/W-S/XT/09.10	Primary school construction	15-Nov-10	16-Nov-10	-	Viengmixay Const.	159,567,788	159,567,788	170,124,921	23-Dec-10	Work Done
46		Home Phanh	Houay Chin	PRF/W-S/XT/10.10	Dispensary construction	15-Nov-10	16-Nov-10	-	Viengphonexay Const.	211,951,880	211,951,880	222,185,637	23-Dec-10	Work Done
47		Long Kang	Phieng Mon	PRF/G-S/XT /11.10	Spring gravity fed system construction	15-Nov-10	16-Nov-10	-	Singkeo Shop	63,960,000	65,670,000	77,727,133	23-Dec-10	Work Done
48		Meuang Kuan	Houay Xay	PRF/W-S/XT /12.10	Primary school construction	15-Nov-10	16-Nov-10	-	Dok Keo Const.	159,761,600	159,761,600	169,671,982	23-Dec-10	Work Done
49		Meuang Na	Meuang Na	PRF/W-S/XT /13.10	Primary school construction	15-Nov-10	16-Nov-10	-	Dok Keo Co	160,551,800	160,551,800	170,462,182	23-Dec-10	Work Done
50		Ngoth-In	Kor Hai	PRF/W-S/XT/14.10	Primary school construction	15-Nov-10	16-Nov-10		Bounthavysup Const.	159,900,300	159,900,300	169,487,306	23-Dec-10	Work Done
51		Ka Son	KorLoo	PRF/G-S/XT/15.10	Spring gravity fed system renovation	15-Nov-10	16-Nov-10	-	Ms. Porm Shop	14,200,000	14,200,000	22,493,503	23-Dec-10	Work Done
					Sub total (Xamtai):					1.662.628.018		1.807.617.907		

Annex 24: Sub-projects Procurement Monitoring Report- as of June 2011 (PRF)

		Nong Haed Tai	Nong Had Tai	PRF/G-S/9.03.08.009/01.10	Provide funiture for community hall	18-Nov-10	20-Nov-10	-	Ban Na Const.	142,456,789	142,456,789	150,770,448	23-Dec-10	Work
	- H	-						-						
		Kaen Pah Tou	Pa Hok (Phou Nong)	PRF/W-S/9.03.10.001/02.10 PRF/G-S/9.03.07.002/03.10	Lower secondary school construction	18-Nov-10	20-Nov-10	-	ST Com Co.	142,583,000	142,583,000	151,796,171 60,255,047	23-Dec-10	Work
		Khang Pha Nean	Pa Khom		Spring gravity fed system construction	18-Nov-10	20-Nov-10	-	Souliya Shop	50,678,000 138,508,024	50,678,000		23-Dec-10	Work
		Phou Hua Xang	Thum Hib	PRF/G-S/9.03.09.002/04.10	Provide furniture for community hall	18-Nov-10	20-Nov-10	-	Sinvilay Const.		138,508,024	148,306,463	23-Dec-10	Worl
	ł	Keo Bone	Hath Bo	PRF/G-S/9.03.03.002/05.10	Provide Medical Equipment for Dispensary	29-Apr-11	11-May-11		Great Pharmed Corporation Co.	70,645,000	70,645,000	70,645,000	23-Dec-10	On
		Poung Saeng	Sam Youak/Poung Saeng	PRF/W-S/9.03.05.010/06.10	Primary school construction	18-Nov-10	20-Nov-10	-	Sinvilay Const.	154,999,737	154,999,737	165,376,127	23-Dec-10	Wor
	. 1	Houay Lom	Houay Khang	PRF/W-S/9.03.12.006/07.10	Lower Secondary school construction	18-Nov-10	20-Nov-10		Oudomsouk Const.	144,348,070	144,348,070	154,646,509	23-Dec-10	Wos
Page		Pho	Pho	PRF/W-S/9.03.02.010/08.10	Dispensary construction + latrine	18-Nov-10	20-Nov-10		Phetdaovong Const.	231,988,426	231,988,426	243,153,792	23-Dec-10	Wor
ong Haed			110	110.11.0.110.00.000.00.00	Dispensary consultation - Induite	101.01 10	20110110		Thetado Fong Const.	201,000,120	251,700,120	210,000,000	20 200 10	
Nong		Phah Khae Tai	Nam Men	PRF/G-NCB/9.03.11.009/09.10	Spring gravity fed system construction	18-Nov-10	20-Nov-10	14-Jan-11 15-Jan-11	Khamphouang Enterprise	273,624,000	288,480,000	302,000,488	25-Jan-11	Wot
		Pha Aen	Phou Nong	PRF/W-S/9.03.06.003/10.10	Lower Secondary school construction	18-Nov-10	20-Nov-10	-	Phetmaly Const.	157,830,027	157,830,027	168,206,417	23-Dec-10	Wo
	- [Sub total (Nonghaed):					1,507,661,073	1,522,517,073	1,615,156,462		
		Xieng	Xam Ngoung	PRF/W-S/9.04.02.018/01.10	Community hall renovation (roof)	15-Nov-10	17-Nov-10	-	Douangdara Shop	44,030,000	44,030,000	50,173,983	21-Dec-10	Wos
	-	Nyoun	Phone Xai	PRF/W-8/9.04.01.002/02.10	Concrete Weir system construction	15-Nov-10	17-Nov-10	14-Jan-11 15-Jan-11	Sisomthone Const.	69,808,828	69,808,928	82,919,179	28-Jan-11	Wo
	. 1	Ngan	Sam Kouang	PRF/W-S/9.04.05.015/03.10	Primary school construction	15-Nov-10	17-Nov-10	12-2001-11	Somchanh Const.	211,957,888	211,957,888	221,185,620	21-Dec-10	Wos
8		Kea Saed	Phuk Heng	PRF/G-S/9.04.06.004/04.10	Spring gravity fed system construction	15-Nov-10	17-Nov-10	-	Khamphoung Shop	79.916.000	79,916,000	91.184.330	21-Dec-10	Wor
1		Sam Phanh Xai	Na Meuang	PRF/G-S/9.04.04.001/05.10	Spring gravity fed system construction	15-Nov-10	17-Nov-10		Khamphoung Shop	229,938,000	229,938,000	241,855,971	21-Dec-10	Wor
	ł	Long Sanh	Nam Lun	PRF/W-S/9.04.03.010/06.10	Primary school construction	15-Nov-10	17-Nov-10		Phetmaly Const.	146,988,892	146,988,892	158,062,459	21-Dec-10 21-Dec-10	Wo
		Nam Phan	Kang Home	PRF/G-S/9.04.03.001/07.10	Spring gravity fed system construction	15-Nov-10	17-Nov-10	-	Khemphet Shop	44,241,100	44,241,100	54,461,262	21-Dec-10	Wo
	ł				Sub total (Khoon):					826,880,708	826,880,808	899,842,804		
			NamLong	PRF/W-S/9.08.01.013/01.10	Primary school construction	11-Nov-10	13-Nov-10		Duangtavanh Const.	258,448,100	258,448,100	271,116,521	22-Dec-10	Wor
		Tha Vieng	Na Hong	PRF/G-S/9.08.01.007/02.10	Spring gravity fed system construction	11-Nov-10	13-Nov-10	-	ST Com Co.	104,500,000	104,500,000	117,051,579	22-Dec-10	Wo
8		Ĭ	Phieng Ta	PRF/G-S/9.08.01.012/03.10	Spring gravity fed system construction	11-Nov-10	13-Nov-10	-	Phomma Shop	93,804,000	93,804,000	106,355,579	22-Dec-10	Wo
E E		Thed Sah Banh	Khone Sah Nah	PRF/W-S/9.08.02.006/04.10	Primary school construction + latrine	11-Nov-10	13-Nov-10	-	Phetdaovong Const.	231,432,023	231,432,023	244,740,594	22-Dec-10	Wo
That I		Pak Nyong	Phone Xai	PRF/W-S/9.08.04.004/05.10	Primary school construction + latrine	11-Nov-10	13-Nov-10	-	Duangtavanh Const.	245,000,000	245,000,000	259,044,000	22-Dec-10	Wo
F		Ngam Chah Lernxay	Phieng Sah Vath	PRF/W-S/9.08.03.002/06.10	Lower secondary school construction	11-Nov-10	13-Nov-10		Ban Na Const.	254,916,000	254,916,000	272,920,000	22-Dec-10	Wo
			-		Sub total (Thathom):					1,188,100,123	1,188,100,123	1,271,228,273		
		Xieng Kok	Phoung Xay Mai	PRF/G-S/Long/01.10	String gravity fed system construction	11-Nov-10	12-Nov-10	-	Xaiphet Shop	234,576,000	234,310,000	249,749,800	20-Dec-10	Wo
	ŀ	That	Luang Pho Kham	PRF/W-S/Long/02.10	Community hall construction	11-Nov-10	12-Nov-10	30-Dec-10 15-Jan-11	KL Const.	279,650,044	279,650,044	285,255,953	25-Feb-11	Wos
	- [Similar	Sivilay	PRF/W-S/Long/03.10	Installation low voted electric line to dispensary	11-Nov-10	12-Nov-10	-	DaneNeua Const.	19,334,500	19,294,500	26,050,750	20-Dec-10	Wor
ę	e l	Sivilay	Sivilay Cha Kham That	PRF/W-S/Long/03.10 PRF/W-S/Long/04.10	Installation low voted electric line to dispensary Installation low voted electric line	11-Nov-10	12-Nov-10	-	DaneNeua Const.	19,334,500	19,294,500	26,050,750	20-Dec-10	Wor Car
Long	0	Sivilay Jamai (Buak Bor)	Sivilay Cha Kham That Thong Nor Tam	PRF/W-S/Long/03.10 PRF/W-S/Long/04.10 PRF/G-S/Long/05.10	Installation low voted electric line to dispensary Installation low voted electric line String gravity fed system construction	11-Nov-10 11-Nov-10	12-Nov-10 12-Nov-10	30-Dec-10	DaneNeua Const. - Soumaly Shop	19,334,500 50,320,000	19,294,500 50,221,200	26,050,750 56,573,200	20-Dec-10 20-Dec-10	Car
Long	L		Cha Kham That	PRF/W-S/Long/04.10 PRF/G-S/Long/05.10	Installation low voted electric line String gravity fed system construction	-	-	30-Dec-10 15-Jan-11	-	-				Car Wor
Long		Jamai (Buak Bor) Ban Sah	Cha Kham That Thong Nor Tam Sene Kham Kham, Sah	PRF/W-S Long 04.10 PRF/G-S/Long/05.10 PRF/G-S/Long/06.10	Installation low voted electric line String gravity fed system construction String gravity fed system construction	11-Nov-10 11-Nov-10	12-Nov-10 12-Nov-10		Soumaly Shop Maneevanh Shop	50,320,000 123,324,238	50,221,200 123,414,238	56,573,200 140,383,238	20-Dec-10 20-Dec-10	Can Wor Wor
Long		Jamai (Buak Bor) Ban Sah Sompane	Cha Kham That Thong Nor Tam Sene Kham Kham, Sah Pha Kham	PRF/G-S/Long/05.10 PRF/G-S/Long/05.10 PRF/G-S/Long/06.10 PRF/G-S/Long/07.10	Installation low voted electric line String gravity fed system construction String gravity fed system construction String gravity fed system construction	11-Nov-10	12-Nov-10 12-Nov-10 12-Nov-10		Soumaly Shop Maneevanh Shop Soumaly Shop	50,320,000 123,324,238 30,460,000	50,221,200 123,414,238 30,460,000	56,573,200	20-Dec-10	Cas Wos Wos Wos
Long		Jamai (Buak Bor) Ban Sah	Cha Kham That Thong Nor Tam Sene Kham Kham, Sah	PRF/W-S Long 04.10 PRF/G-S/Long/05.10 PRF/G-S/Long/06.10	Installation low voted electric line String gravity fed system construction String gravity fed system construction String gravity fed system construction String gravity fed system construction	11-Nov-10 11-Nov-10 11-Nov-10	12-Nov-10 12-Nov-10		Soumaly Shop Maneevanh Shop	50,320,000 123,324,238 30,460,000 55,241,620	50,221,200 123,414,238 30,460,000 55,177,120	56,573,200 140,383,238 42,164,400 61,619,582	20-Dec-10 20-Dec-10 20-Jan-11	Ca Wo Wo Wo
Long		Jamai (Buak Bor) Ban Sah Sompane	Cha Kham That Thong Nor Tam Sene Kham Kham, Sah Pha Kham	PRF/G-S/Long/05.10 PRF/G-S/Long/05.10 PRF/G-S/Long/06.10 PRF/G-S/Long/07.10	Installation low voted electric line String gravity fed system construction String gravity fed system construction String gravity fed system construction	11-Nov-10 11-Nov-10 11-Nov-10	12-Nov-10 12-Nov-10 12-Nov-10		Soumaly Shop Maneevanh Shop Soumaly Shop	50,320,000 123,324,238 30,460,000	50,221,200 123,414,238 30,460,000	56,573,200 140,383,238 42,164,400	20-Dec-10 20-Dec-10 20-Jan-11	Ca Wo Wo Wo
Long		Jamai (Buak Bor) Ban Sah Sompane Chong Kah	Gha Kham Thei Thong Nor Tam Sene Kham Kham, Sah Pha Kham Pa Mak Kuoy Ngai	PRF/W-S Long 04 10 PRF/G-S/Long 05.10 PRF/G-S/Long 06.10 PRF/G-S/Long 07.10 PRF/G-S/Long 08.10	Institutions ine vorted distance ine String gravity fed system construction String gravity fed system construction String gravity fed system construction String gravity fed system construction Sub total (Long):	11-Nov-10 11-Nov-10 11-Nov-10 11-Nov-10	12-Nov-10 12-Nov-10 12-Nov-10 12-Nov-10		Soumaly Shop Maneevanh Shop Soumaly Shop STS Co.	50,320,000 123,324,238 30,460,000 55,241,620 792,906,402	50,221,200 123,414,238 30,460,000 55,177,120 792,527,102	56,573,200 140,383,238 42,164,400 61,619,582 861,796,923	20-Dec-10 20-Dec-10 20-Jan-11	Can Wor Wor Wor Wor
Long		Jamai (Buak Bor) Ban Sah Sompane Chong Kah Thed Sah Banh	Che Sheer Thee Thong No Tam Sene Kham Kham, Sah Pha Kham Pa Mak Kuoy Ngai Khone chanh	PRF W-S Long 04 10 PRF/G-S'Long 05.10 PRF/G-S'Long 06.10 PRF/G-S'Long 07.10 PRF/G-S'Long 08.10 PRF/G-S'Nalaes 01-10	Installment lew voted determ law String gravity fed system construction String gravity fed system construction String gravity fed system construction String gravity fed system construction Teacher's domitory construction	11-Nov-10 11-Nov-10 11-Nov-10 11-Nov-10 15-Nov-10	12-Nov-10 12-Nov-10 12-Nov-10 12-Nov-10 12-Nov-10		Soumaly Shop Maneevanh Shop Soumaly Shop STS Co. Kongseng Shop	50,320,000 123,324,238 30,460,000 55,241,620 792,906,402 48,472,918	50,221,200 123,414,238 30,460,000 55,177,120 792,527,102 48,472,918	56,573,200 140,383,238 42,164,400 61,619,582 861,796,923 62,893,382	20-Dec-10 20-Dec-10 20-Jan-11	Car Wor Wor Wor Wor Wor
Long		Jamai (Buak Bor) Ban Sah Sompane Chong Kah Thed Sah Banh Sah Kaen	Cha Khan Thet Thong Nor Tam Sene Kham Kham, Sah Pa Kham Pa Mak Kuoy Ngai Khone chanh Khone Lang Phou Tm	PRF W-8.5 eero 0.10 PFF G-5.1 cng 00.10 PRF G-5. Nalaes 01.10 PRF G-5. Nalaes 03.10	Installation los voted electric las String gravity fed system construction String gravity fed system construction String gravity fed system construction String gravity fed system construction Teacher's domitory construction Primary school construction Provide school class furmiture	11-Nov-10 11-Nov-10 11-Nov-10 11-Nov-10 15-Nov-10	12-Nov-10 12-Nov-10 12-Nov-10 12-Nov-10 17-Nov-10 17-Nov-10		Soumaly Shop Maneervanh Shop Soumaly Shop STS Co. Kongseng Shop Kongseng Shop Singsamouth Fumiture	50,320,000 123,324,238 30,460,000 55,241,620 792,906,402 48,472,918 92,260,500	50,221,200 123,414,238 30,460,000 55,177,120 792,527,102 48,472,918 92,260,500	56,573,200 140,383,238 42,164,400 61,619,582 861,796,923 62,893,382 110,740,979 38,163,354	20-Dec-10 20-Dec-10 20-Jan-11	Car Wor Wor Wor Wor Wor
rong		Jamai (Buak Bor) Ban Sah Sompane Chong Kah Thed Sah Banh	Che Kham Thet Thong Nor Tam Sene Kham Kham, Sah Pa Nah Pa Mak Kuoy Ngai Khone chanh Khone Lang	PRF W.S.Long 05.10 PRF G.S.Long 05.10 PRF G.S.Long 05.10 PRF G.S.Long 07.10 PRF G.S.Long 07.10 PRF G.S.Nalaes 01.10 PRF G.S.Nalaes 01.10 PRF G.S.Nalaes 02.10	Installation log voted electric line String gravity fed system construction String gravity fed system construction String gravity fed system construction Sub total (Long): Teacher's domitory construction Primary school construction	11-Nov-10 11-Nov-10 11-Nov-10 11-Nov-10 15-Nov-10 15-Nov-10 15-Nov-10	12-Nov-10 12-Nov-10 12-Nov-10 12-Nov-10 17-Nov-10 17-Nov-10 17-Nov-10		Soumaly Shop Maneevanh Shop Soumady Shop STS Co. Kongseng Shop Kongseng Shop	50,320,000 123,324,238 30,460,000 55,241,620 792,906,402 48,472,918 92,260,500 36,700,000 38,744,760	50,221,200 123,414,238 30,460,000 55,177,102 792,527,102 48,472,918 92,260,500 36,700,000 38,744,760	56,573,200 140,383,238 42,164,400 61,619,582 861,796,923 62,893,382 110,740,979	20-Dec-10 20-Dec-10 20-Jan-11	Car Wor Wor Wor Wor Wor Wor
rong		Jamai (Buak Bor) Jamai (Buak Bor) Sompane Chong Kah Thed Sah Banh Sah Kaen Long Moun	Che Shaer Thet Thong Nor Tam Sene Kham Kham, Sah Pha Kham Pa Mak Kuoy Ngai Khone Lang Phou Tin Long Moun Sinh Xai	PRF W-8-1 error 04.10 PPF G-8-Long 05.10 PPF G-8-Long 07.10 PRF G-8-Long 07.10 PRF G-8-Long 08.10 PRF G-8-Nalaes 01-10 PRF G-8-Nalaes 03-10 PRF G-8-Nalaes 03-10 PRF G-8-Nalaes 04-10	Installance law voted electric law String gravity fed system construction String gravity fed system construction String gravity fed system construction Stating gravity fed system construction Sub setal (Long): Teacher's domitory construction Primary school construction Provide school class furniture Spring gravity fed system renovation	11-Nov-10 11-Nov-10 11-Nov-10 11-Nov-10 15-Nov-10 15-Nov-10 15-Nov-10	12-Nov-10 12-Nov-10 12-Nov-10 12-Nov-10 17-Nov-10 17-Nov-10 17-Nov-10 17-Nov-10		Soumaly Shop Maneevanh Shop Soumaly Shop STS Co. Kongseng Shop Kongseng Shop Singsanouth Fumiture Maneevanh Shop	50,320,000 123,324,238 30,460,000 55,241,620 792,906,402 48,472,918 92,260,500 36,700,000 38,744,760	50,221,200 123,414,238 30,460,000 55,177,120 792,527,102 48,472,918 92,260,500 36,700,000 38,744,760 17,273,000	56,573,200 140,383,233 42,164,400 61,619,582 861,796,923 62,893,382 110,740,979 38,163,354 65,481,114	20-Dec-10 20-Dec-10 20-Jan-11	Car Wor Wor Wor Wor Wor Wor
Long		Jamai (Buak Bor) Ban Sah Sompane Chong Kah Thed Sah Banh Sah Kaen	Cha Sheen Thee Thong Nor Tam Sene Kham Kham, Sah Pha Kham Pa Mak Kuoy Ngai Khone chanh Khone chanh Khone Lang Phou Tin Long Moun Sinh Xai Phou Thone	PEF W.S.D.am. bit PPF G.S.Long 05.10 PPF G.S.Long 05.10 PPF G.S.Long 07.10 PPF G.S.Long 07.10 PPF G.S.Nales 01.10 PPF G.S.Nales 02.10	Institution ion voted discussions String gravity fed system construction Sing gravity fed system construction Sing gravity fed system construction Sub total (Long): Teacher's dominory construction Primary school construction Privade school class fumiture Spring gravity fed system renovation Spring gravity fed system renovation	11-Nov-10 11-Nov-10 11-Nov-10 11-Nov-10 15-Nov-10 15-Nov-10 15-Nov-10 15-Nov-10 15-Nov-10	12-Nov-10 12-Nov-10 12-Nov-10 12-Nov-10 17-Nov-10 17-Nov-10 17-Nov-10 17-Nov-10		Soumaly Shop Maneevanh Shop Ssunaly Shop STS Co. Stogeng Shop Kongseng Shop Singtamouth Fumiture Maneevanh Shop Kongseng Shop	50,320,000 123,324,238 30,460,000 55,241,620 792,906,402 48,472,918 92,260,500 36,700,000 38,744,760 47,280,000	50,221,200 123,414,238 30,460,000 55,177,120 792,527,102 48,472,918 92,260,500 36,700,000 38,744,760 17,273,000 47,280,000	56,573,200 140,383,238 42,164,400 61,619,582 861,796,923 62,893,382 110,740,979 38,163,354 65,481,114 58,040,426	20-Dec-10 20-Dec-10 20-Jan-11	Ca Wo Wo Wo Wo Wo Wo Wo
e Long		Jamai (Buak Bor) Ban Sah Sompare Chong Kah Thed Sah Banh Sah Kaen Long Moun Huaykheung	Che Shaer Thet Thong Nor Tam Sene Kham Kham, Sah Pha Kham Pa Mak Kuoy Ngai Khone Lang Phou Tim Long Moun Sinh Xai Phou Thone Mok Ched	PET W.8.5 are 51.10 PPF G.S.Long 05.10 PPF G.S.Long 06.10 PPF G.S.Long 07.10 PPF G.S.Long 07.10 PPF G.S.Nalaes 01.10 PPF G.S.Nalaes 02.10 PPF G.S.Nalaes 03.10 PPF G.S.Nalaes 04.10 PPF G.S.Nalaes 05.10	Installance law voted deeme law String gravity fed system construction Sing gravity fed system construction Sing gravity fed system construction Sing gravity fed system construction Provide school class fumiture Spring gravity fed system renovation	11-Nov-10 11-Nov-10 11-Nov-10 11-Nov-10 15-Nov-10 15-Nov-10 15-Nov-10 15-Nov-10 15-Nov-10	12-Nov-10 12-Nov-10 12-Nov-10 12-Nov-10 17-Nov-10 17-Nov-10 17-Nov-10 17-Nov-10 17-Nov-10		Soumaly Shop <u>Maneevanh Shop</u> <u>Soumaly Shop</u> <u>STS Co.</u> <u>Kongseng Shop</u> <u>Singsanouth Fumiture</u> <u>Maneevanh Shop</u> <u>Kongseng Shop</u> <u>Maneevanh Shop</u>	50,320,000 123,334,338 50,460,000 55,241,620 792,906,402 48,472,918 92,260,500 38,744,760 	50,221,200 123,414,238 30,460,000 55,177,120 792,527,102 48,472,918 92,260,500 35,700,000 38,744,760 17,273,000 47,280,000 109,192,225	56,573,200 140,383,288 42,164,400 61,619,582 861,796,923 62,893,382 110,740,979 33,163,354 65,481,114 65,481,114 65,481,114	20-Dec-10 20-Dec-10 20-Jan-11	Ca Wo Wo Wo Wo Wo Wo Wo Wo
talae Long		Jamai (Buak Bor) Ban Sah Sompane Chong Kah Thed Sah Banh Sah Kaen Long Nioun Huaykheung Nong Kham	Cha Sheen Thee Thong Nor Tam Seene Kham Kham, Sah Pha Kham Pa Mak Kuoy Ngai Khone chanh Khone Lang Phou Tim Long Moun Sinh Xai Phou Thone Mok Chead Mok Phrath	PEF W-8-1 care % 10 PRF G-8-1 carg (0.10) PRF G-8-1 carg (0.10) PRF G-8-1 carg (0.10) PRF G-8-1 carg (0.10) PRF G-8-Nalaes (0.10) PRF G-8-Nalaes (0.10)	Instillance ine vorted sterms ine String gravity fed system construction Sing gravity fed system construction Sing gravity fed system construction Sing gravity fed system construction Primary school construction Primary school construction Primary school construction Primary school construction Spring gravity fed system renovation Spring gravity fed system renovation Spring gravity fed system renovation Spring gravity fed system renovation	11-Nov-10 11-Nov-10 11-Nov-10 11-Nov-10 15-Nov-10 15-Nov-10 15-Nov-10 15-Nov-10 15-Nov-10 15-Nov-10	12-Nov-10 12-Nov-10 12-Nov-10 17-Nov-10		Soumaly Shop Maneevanh Shop Ssunady Shop STS Co. Storgeong Shop Singramouth Furniture Maneevanh Shop Kongseng Shop Maneevanh Shop STS Co.	50,320,000 123,324,238 30,460,000 55,241,820 792,906,402 48,472,918 92,260,500 38,740,700 147,280,000 104,792,225 91,489,000	50,221,200 123,414,238 30,460,000 55,177,120 792,527,102 44,472,918 92,260,500 36,700,000 38,744,760 17,273,000 47,280,000 109,192,225 91,489,000	56,573,200 140,383,238 42,164,400 61,619,582 861,796,923 110,740,979 38,165,354 65,481,114 55,040,426 115,229,289 101,525,664	20-Dec-10 20-Dec-10 20-Jan-11	Ca Wo Wo Wo Wo Wo Wo Wo Wo Wo
Nalae Long		Jamai (Buak Bor) Ban Sah Sompare Chong Kah Thed Sah Banh Sah Kaen Long Moun Huaykheung	Clea Since Thee Thong Nor Tam Sene Kham Kham, Sah Pha Kham Pa Mak Kuoy Ngai Khone chanh Khone Lang Phou Tim Long Moun Sinh Xai Phou Sinh Xai Phou Sinh Xai Phou Finore Mok Chod Mok Pirath Sa Kub	PEF W-8-1 are \$1.10 PPF G-8-1 cng 05.10 PPF G-8-Nalaes 01.10 PPF G-8-Nalaes 01.10 PPF G-8-Nalaes 01.10 PPF G-8-Nalaes 04.10 PPF G-8-Nalaes 04.10 PPF G-8-Nalaes 05.10	Instillment lew voted determ law String gravity fed system construction Sing gravity fed system construction Sing gravity fed system construction Sub real (Leng): Teacher's domitory construction Primary school construction Provide school class furniture Spring gravity fed system renovation Spring spravity fed system renovatio	11-Nov-10 11-Nov-10 11-Nov-10 15-Nov-10 15-Nov-10 15-Nov-10 15-Nov-10 15-Nov-10 15-Nov-10 15-Nov-10	12-Nov-10 12-Nov-10 12-Nov-10 12-Nov-10 17-Nov-10 17-Nov-10 17-Nov-10 17-Nov-10 17-Nov-10 17-Nov-10 17-Nov-10		Soumaly Shop Maneevanh Shop StS Co. STS Co. Kongseng Shop Sing amouth Fumiture Maneevanh Shop Kongseng Shop Maneevanh Shop STS Co. Kongseng Shop	50,320,000 123,324,238 30,460,000 152,241,620 792,006,402 48,472,918 92,260,500 38,744,760 147,280,000 104,792,225 91,489,000 113,711,846	50,221,200 123,414,238 30,466,000 55,177,120 792,527,102 48,472,918 92,260,500 36,700,000 38,744,760 17,273,000 109,192,225 91,489,000 135,713,646	56,573,200 140,383,238 42,164,400 61,619,582 861,796,923 62,893,382 110,740,979 38,163,354 65,481,114 55,040,426 115,229,289 101,526,064 116,1090,220	20-Dec-10 20-Dec-10 20-Jan-11	Ca Wo Wo Wo Wo Wo Wo Wo Wo Wo
Nalae Long		Jamai (Buak Bor) Ban Sah Sompane Chong Kah Thed Sah Banh Sah Kaen Long Moun Huaykheung Nong Kham Khonekham	Cha Then Thei Thong Nor Tam Sene Kham Kham, Sah Pha Kham Pa Mak Kuoy Ngai Khone chanh Khone Lang Phou Tim Long Moun Sinh Xai Phou Thone Mok Ched Mok Phrath Sa Kub Had Hub	PEF W-8-1 care % 10 PRF G-8-1 carg (0.5).0 PRF G-8-1 carg (0.5).0 PRF G-8-1 carg (0.5).0 PRF G-8-1 carg (0.5).0 PRF G-8-Nales 0.10 PRF G-8-Nales 0.2.10 PRF G-8-Nales 0.2.10 PRF G-8-Nales 0.2.10	Institution iner vorted discussion iner String gravity fed system construction Sining gravity fed system construction Sining gravity fed system construction Sining gravity fed system construction Primary school construction Primary school construction Primary school construction Spring gravity fed system renovation Spring gravity fed system renovation Spring gravity fed system renovation Spring gravity fed system renovation Primary school construction Primary sch	11-Nov-10 11-Nov-10 11-Nov-10 11-Nov-10 15-Nov-10 15-Nov-10 15-Nov-10 15-Nov-10 15-Nov-10 15-Nov-10 15-Nov-10 15-Nov-10	12-Nov-10 12-Nov-10 12-Nov-10 12-Nov-10 17-Nov-10 17-Nov-10 17-Nov-10 17-Nov-10 17-Nov-10 17-Nov-10 17-Nov-10 17-Nov-10 17-Nov-10		Soumaly Shop Maneevanh Shop Ssunady Shop STS Co. Strongseng Shop Sungsamouth Furniture Maneevanh Shop Kongseng Shop Maneevanh Shop STS Co. Sungsamouth Furniture	50,320,000 123,324,338 30,460,000 153,241,820 159,240,840 44,472,918 92,260,500 36,700,000 38,744,760 47,280,000 104,782,235 91,485,000 115,713,648 27,449,000	50,221,200 123,414,238 30,466,000 55,177,120 792,527,102 92,260,500 36,700,000 17,273,000 47,280,000 17,273,000 47,280,000 109,192,225 91,489,000 135,713,646 27,490,000	56,573,200 140,383,238 42,164,400 61,619,582 861,796,923 33,165,354 65,481,114 58,040,425 115,229,289 101,526,664 161,089,220 29,338,447	20-Dec-10 20-Dec-10 20-Jan-11	Ca Wo Wo Wo Wo Wo Wo Wo Wo Wo Wo
Nalae		Jamai (Buak Bor) Ban Sah Sompane Chong Kah Thed Sah Banh Sah Kaen Long Nioun Huaykheung Nong Kham	Clea Since Thee Thong Nor Tam Sene Kham Kham, Sah Pha Kham Pa Mak Kuoy Ngai Khone chanh Khone Lang Phou Tim Long Moun Sinh Xai Phou Thone Mok Ched Mok Piranh Sa Kub Had Hub Houn	PEF W-8-5 are with PPF G-8-1 cmg 05.10 PPF G-8-1 cmg 05.10 PPF G-8-1 cmg 05.10 PPF G-8-1 cmg 06.10 PPF G-8-	Instillmone iner vorted determs iner String gravity fed system construction String gravity fed system construction String gravity fed system construction Sum gravity fed system construction Primary school construction Provide school class fumiture Spring gravity fed system renovation Spring gravity fed system renovation Spring gravity fed system renovation Spring gravity fed system renovation Provide school class fumiture	11-Nov-10 11-Nov-10 11-Nov-10 15-Nov-10 15-Nov-10 15-Nov-10 15-Nov-10 15-Nov-10 15-Nov-10 15-Nov-10 15-Nov-10 15-Nov-10 15-Nov-10	12-Nov-10 12-Nov-10 12-Nov-10 12-Nov-10 17-Nov-10 17-Nov-10 17-Nov-10 17-Nov-10 17-Nov-10 17-Nov-10 17-Nov-10 17-Nov-10		Soumaly Shop Maneevanh Shop StS Co. STS Co. Kongseng Shop Singsamouth Furniture Maneevanh Shop Maneevanh Shop STS Co. Kongseng Shop Maneevanh Shop STS Co. Downgphachanh Const.	50,320,000 123,324,238 30,440,000 55,241,620 792,006,402 48,472,918 92,260,500 35,700,000 38,744,760 104,792,235 91,489,000 104,792,235 91,489,000 104,792,235 91,489,000 105,713,646 27,490,000 105,713,646 27,490,000 105,713,646 27,490,000 105,713,646 27,490,000 105,713,646 27,490,000 105,713,646 27,490,000 105,713,646 105,713,646 105,713,646 105,713,646 105,713,646 105,713,646 105,713,646 105,713,646 105,713,646 105,713,646 105,713,646 105,713,646 105,713,646 105,713,646 105,713,646 105,713,646 105,713,646 105,713,646 105,713,646 105,713,646 105,713,646 105,713,646 105,713,646 105,713,646 105,713,646 105,713,646 105,713,646 105,713,646 105,713,646 105,713,646 105,713,646 105,713,646 105,713,646 105,713,646 105,713,646 105,713,646 105,713,646 105,713,646 105,713,646 105,713,646 105,713,646 105,713,646 105,713,646 105,713,646 105,713,646 105,713,646 105,713,646 105,713,646 105,713,646 105,713,646 105,713,646 105,713,646 105,713,646 105,713,646 105,713,646 105,713,646 105,713,646 105,713,646 105,713,646 105,713,646 105,713,646 105,713,646 105,713,646 105,713,646 105,713,646 105,713,646 105,713,646 105,713,646 105,713,646 105,713,646 105,713,646 105,713,646 105,713,646 105,713,646 105,713,646 105,713,646 105,713,646 105,713,646 105,713,646 105,713,646 105,713,646 105,713,646 105,713,646 105,713,646 105,713,646 105,713,646 105,713,646 105,713,646 105,713,646 105,713,646 105,713,646 105,715 105,715 105,715 105,715 105,715 105,715 105,715 105,715 105,715 105,715 105,715 105,715 105,715 105,715 105,715 105,715 105,715 105,715 105,715 105,715 105,715 105,715 105,715 105,715 105,715 105,715 105,715 105,	50,221,200 123,414,338 30,460,000 55,177,102 48,472,918 92,260,500 172,257,102 48,472,918 92,260,500 172,253,000 172,253,000 109,192,225 91,489,000 135,713,646 27,490,000 50,5550,000	56,573,200 140,383,238 42,164,400 61,619,582 861,796,923 62,893,382 110,740,979 38,165,379 38,165,374 45,481,114 55,040,426 115,229,289 101,526,664 115,229,289 101,526,664 115,229,289 101,526,664 115,229,289 101,526,664 115,229,289 101,526,664 115,229,289 101,526,664 115,229,289 101,526,664 115,229,289 115,229,289 115,229,289 115,229,289 115,229,289 115,229,289 115,229,289 115,229,289 115,229,289 115,229,289 115,229,289 115,229,289 115,229,289 115,229,289 115,229,289 115,229,239 115,239 115,259 115,259 115,259 11	20-Dec-10 20-Dec-10 20-Jan-11 20-Dec-10	Cas Wor Wor Wor Wor Wor Wor Wor Wor Wor Wor
Nalae		Jamai (Buak Bor) Ban Sah Sompane Chong Kah Thed Sah Banh Sah Kaen Long Moun Huaykheung Nong Kham Khonekham Nalae	Cha Sheen Thea Thong Nor Tam Sene Kham Kham, Sah Pia Kham Pa Mak Kuoy Ngai Khone chanh Khone Lang Phou Tin Long Moun Sinh Xai Phou Thone Mok Chod Mok Phrath Sa Kub Had Hub Houn Houn Phouae	PEF W.S.Long 5.10 PRF 0.5.Long 00.10 PRF 0.5.Nales 10.10 PRF 0.5.Nales 10.10	Instillation iner vorted discrime iner String gravity fed system construction String gravity fed system construction String gravity fed system construction String gravity fed system construction Fromary school construction Provide school class fumiture Spring gravity fed system renovation Spring gravity fed system renovation Spring gravity fed system renovation Provide school class fumiture Spring gravity fed system renovation Provide school construction Provide school class fumiture Spring gravity fed system renovation Primary school construction Primary school construction Primary school construction Private school class fumiture Spring gravity fed system renovation Primary school construction Provide school class fumiture	11-Nov-10 11-Nov-10 11-Nov-10 15-Nov-10	12-Nov-10 12-Nov-10 12-Nov-10 12-Nov-10 17-Nov-10 18-Nov-10		Soumaly Shop Maneevanh Shop Soumaly Shop STS Co. Stogseng Shop Sungaenouth Furniture Maneevanh Shop Kongseng Shop Maneevanh Shop Singsamouth Furniture Singsamouth Furniture Douangphashanh Const.	50,320,000 123,324,33 30,460,000 59,241,620 592,206,402 44,472,918 52,260,500 56,700,000 35,704,760 147,280,000 147,280,000 147,280,000 135,715,644 27,4490,000 135,715,644 27,4490,000 135,715,844,550,000 132,714,850,000 132,714,700 132,714,700 133,714,700 134,700 134,7000 134,700 134,700 134,700 13	50,221,200 123,414,238 30,466,000 55,177,120 792,527,102 92,260,500 36,700,000 17,273,000 47,230,000 17,273,000 47,230,000 109,192,225 91,489,000 135,713,646 27,490,000 3,294,650	56,573,200 140,383,238 42,164,400 61,619,582 861,796,923 63,893,382 110,740,979 38,163,354 65,481,114 58,040,425 115,229,289 101,526,064 115,229,289 101,526,064 115,229,289 101,526,064 115,229,289	20-Dec-10 20-Dec-10 20-Jan-11	Cas Wor Wor Wor Wor Wor Wor Wor Wor Wor Wor
Nalae		Jamai (Buak Bor) Ban Sah Sompane Chong Kah Thed Sah Banh Sah Kaen Long Moun Huaykheung Nong Kham Khonekham	Cha Sheer Thee Thong Nor Tam Sene Kham Kham, Sah Pha Kham Pa Mak Kuoy Ngai Khone chanh Khone Lang Phou Tin Long Moun Sinh Xai Phou Thone Mak Ched Mak Phrath Sa Kub Flad Hub Had Hub Houn Peuare Sang Hean	PEF W-8-1 are with PPF G-8-1 cmg 05.10 PPF G-8-	Instillance ine vorted discuss ine String gravity fed system construction String gravity fed system construction String gravity fed system construction String gravity fed system construction Primary school construction Primary school construction Privide school class fumiture Spring gravity fed system renovation Spring string fed system renovation Primary school construction Primary school construction Privide School class fumiture Spring gravity fed system renovation Provide String fed system renovation Primary school construction Provide String and the system renovation Provide String and the system renovati	11-Nov-10 11-Nov-10 11-Nov-10 15-Nov-10	12-Nov-10 12-Nov-10 12-Nov-10 12-Nov-10 17-Nov-10 17-Nov-10 17-Nov-10 17-Nov-10 17-Nov-10 17-Nov-10 17-Nov-10 17-Nov-10 17-Nov-10 17-Nov-10 17-Nov-10 17-Nov-10 17-Nov-10 17-Nov-10 17-Nov-10		Soumaly Shop Maneevanh Shop Stop StS Co. Kongseng Shop Singaanouth Fumiture Maneevanh Shop Kongseng Shop Maneevanh Shop StS Co. Kongseng Shop Maneevanh Shop StS Co. Kongseng Shop Singaanouth Fumiture Douanghachanh Const. Great Phamed Corporation Co. Kongseng Shop	50,320,000 123,324,238 30,440,000 55,241,620 792,906,402 48,472,918 92,260,500 38,704,760 38,704,760 14,729,215 14,489,000 155,713,645 27,490,000 143,363,546	50,221,200 123,414,238 30,460,000 55,177,1120 48,472,918 92,260,500 17,273,000 17,273,000 17,273,000 109,192,225 91,489,000 135,713,446 27,490,000 50,855,000 143,365,846	56,573,200 140,383,238 41,164,400 61,619,582 861,796,923 62,893,382 110,740,979 38,366,379 38,366,379 45,481,114 55,040,426 115,229,289 101,528,064 161,090,220 103,528,064 161,090,220 103,528,969	20-Dec-10 20-Dec-10 20-Jan-11 20-Dec-10	Cas Woi Woi Woi Woi Woi Woi Woi Woi Woi Woi
Nalae		Jamai (Buak Bor) Ban Sah Sompane Chong Kah Thed Sah Banh Sah Kaen Long Moun Huaykheung Nong Kham Khonekham Nalae	Cha Sheen Thea Thong Nor Tam Sene Kham Kham, Sah Pa Nam Kham, Sah Pa Mak Kuoy Ngai Khone chanh Khone Lang Phou Tim Long Moun Sinh Xai Phou Thone Nok Chod Mok Phrath Sa Kub Had Hub Houn Hean Flang Hean Tah Koo	PEF 04.8 Long 05.10 PRF 0.8 Long 05.10 PRF 0.8 Long 05.10 PRF 0.8 Long 05.10 PRF 0.8 Long 07.10 PRF 0.8 Long 07.10 PRF 0.8 Nales 01.10 PRF 0.8 Nales 02.10 PRF 0.8 Nales 02.10 PRF 0.8 Nales 03.10 PRF 0.8 Nales 04.10 PRF 0.8 Nales 05.10 PRF 0.8 Nales 06.10 PRF 0.5 Nales 06.10 PRF 0.5 Nales 04.10 PRF 0.5 Nales 11.10 PRF 0.5 Nales 13.10 PRF 0.5 Nales 13.10	Instillation iner vorted discuss inerview String gravity fed system construction String gravity fed system construction String gravity fed system construction String gravity fed system construction Teacher's domitory construction Provide school class fumiture Spring gravity fed system renovation Spring gravity fed system renovation Spring gravity fed system renovation Provide school class fumiture Spring gravity fed system renovation Provide school class fumiture Spring gravity fed system renovation Prinary school construction Prinary school construction Prinary school construction Prinary school construction Prinary school construction School construction School construction	11-Nov-10 11-Nov-10 11-Nov-10 11-Nov-10 15-Nov-10	12-Nov-10 12-Nov-10 12-Nov-10 12-Nov-10 17-Nov-10		Soumaly Shop Maneevanh Shop Ssunady Shop STS Co. Stogseng Shop Sangsamouth Fumiture Maneevanh Shop Kongseng Shop Maneevanh Shop Singsamouth Fumiture Douangbacharh Const. Doughacharh Const.	50,320,000 123,324,338 30,450,000 52,241,620 52,241,620 52,241,620 52,241,620 52,241,620 52,240,500 52,240,500 54,720,910 54,72	50,221,200 123,414,238 30,450,000 55,177,120 55,177,120 52,527,102 44,472,918 92,260,500 36,700,000 36,700,000 47,280,000 47,480,0000 47,480,000 47,480,0000 47,480,000000000000000000000000000000000	56,573,200 140,383,238 42,164,400 61,619,582 66,1796,923 62,893,382 110,740,979 133,163,354 65,481,114 55,040,436 151,229,289 101,535,664 161,090,220 103,535,664 161,090,220 103,536,647 163,549,2651 163,549,2651 163,549,2651	20-Dec-10 20-Dec-10 20-Jan-11 20-Dec-10	Catt Wot Wot Wot Wot Wot Wot Wot Wot Wot W
Nulae Long		Jamai (Buak Bor) Ban Sah Sompane Chong Kah Thed Sah Banh Sah Kaen Long Moun Huaykheung Nong Kham Khonekham Nalae HuayLao Tahkhueng	Cha Shaer Thee Thong Nor Tam Sene Kham Kham, Sah Pha Kham Pa Mak Kuoy Ngai Khone chanh Khone Lang Phou Tan Long Moun Sinh Xai Phou Tan Long Moun Sinh Xai Phou Thone Mok Pranh Sa Kub Had Hub Houn Peaure Sang Hean Tah Koo Chom Sy	PEF W-8-1 are with PF G-8-1 cng 05.10 PEF G-8-Nalaes 01.10 PEF G-8-Nalaes 02.10 PEF G-8-Nalaes 02.10 PEF G-8-Nalaes 03.10 PEF G-8-Nalaes 05.10 PEF G-8-Nalaes 05.10 PEF G-8-Nalaes 05.10 PEF G-8-Nalaes 05.10 PEF G-8-Nalaes 04.10 PEF G-8-Nalaes 14.10 PEF G-8-Nalaes 14.10 PEF G-8-Nalaes 14.10	Instillance law varied identify law	11-Nov-10 11-Nov-10 11-Nov-10 15-Nov-10	12-Nov-10 12-Nov-10 12-Nov-10 12-Nov-10 17-Nov-10		Soumaly Shop Maneevanh Shop Soumaly Shop STS Co. Xongseng Shop Singsamouth Furniture Maneevanh Shop Kongseng Shop Maneevanh Shop Singsamouth Furniture Doumpphachanh Const. Great Phanned Corporation Co. Kongseng Shop Singsamouth Furniture Doumpphachanh Const. Great Phanned Corporation Co. Kongseng Shop	50,320,000 123,324,238 30,440,000 55,241,620 792,096,402 48,472,918 92,260,500 38,704,760 38,704,760 147,262,25 91,459,000 135,713,646 27,490,000 143,363,646 74,465,000 65,754,000	50,221,200 123,414,238 30,460,000 55,177,102 48,472,918 92,260,500 172,257,102 48,472,918 92,260,500 17,273,000 10,192,225 91,489,000 135,713,646 27,490,000 50,855,000 143,365,546 74,465,000 65,754,000	56,573,200 140,383,238 42,164,400 61,619,582 861,796,923 62,893,382 110,740,979 38,165,334 65,481,114 58,040,426 115,229,289 101,526,064 161,009,220 29,338,447 62,962,511 3,294,650 166,8559,569 82,771,885	20-Dec-10 20-Dec-10 20-Jan-11 20-Dec-10	Cas Woi Woi Woi Woi Woi Woi Woi Woi Woi Woi
Nalae		Jamai (Buak Bor) Ban Sah Sompane Chong Kah Thed Sah Banh Sah Kaen Long Moun Huaykheung Nong Kham Khonekham Nalae HuayLao	Cha Sheen Thea Thong Nor Tam Sene Kham Kham, Sah Pa Nam Kham, Sah Pa Mak Kuoy Ngai Khone chanh Khone Lang Phou Tim Long Moun Sinh Xai Phou Thone Nok Chod Mok Phrath Sa Kub Had Hub Houn Hean Flang Hean Tah Koo	PEF 04.8 Long 05.10 PRF 0.8 Long 05.10 PRF 0.8 Long 05.10 PRF 0.8 Long 05.10 PRF 0.8 Long 07.10 PRF 0.8 Long 07.10 PRF 0.8 Nales 01.10 PRF 0.8 Nales 02.10 PRF 0.8 Nales 02.10 PRF 0.8 Nales 03.10 PRF 0.8 Nales 04.10 PRF 0.8 Nales 05.10 PRF 0.8 Nales 06.10 PRF 0.5 Nales 06.10 PRF 0.5 Nales 04.10 PRF 0.5 Nales 11.10 PRF 0.5 Nales 13.10 PRF 0.5 Nales 13.10	Instillation iner vorted discuss iner String gravity fed system construction String gravity fed system construction String gravity fed system construction String gravity fed system construction Teacher's domitory construction Provide school class fumiture Spring gravity fed system renovation Spring gravity fed system renovation Spring gravity fed system renovation Spring gravity fed system renovation Spring gravity fed system renovation Provide school class fumiture Spring gravity fed system renovation Spring gravity fed system renovation Spring gravity fed system renovation Spring gravity fed system renovation Provide school class fumiture Spring gravity fed system construction Provide find diff dystem construction Spring gravity fed system construction	11-Nov-10 11-Nov-10 11-Nov-10 11-Nov-10 15-Nov-10	12-Nov-10 12-Nov-10 12-Nov-10 12-Nov-10 17-Nov-10		Soumaly Shop Maneevanh Shop Ssunady Shop STS Co. Stogseng Shop Sangsamouth Fumiture Maneevanh Shop Kongseng Shop Maneevanh Shop Singsamouth Fumiture Douangbacharh Const. Doughacharh Const.	50,320,000 123,324,338 30,440,000 192,206,402 192,206,402 192,206,402 192,206,402 192,206,402 192,206,402 192,206,402 192,205 194,208,000 103,713,644 1,430,000 133,713,644 1,430,000 133,713,645 143,363,645 143,363,645 144,5000 57,754,000,000	50,221,200 123,414,238 30,450,000 79,257,102 44,472,918 92,260,500 36,700,000 36,700,000 47,280,0000 47,280,000 47,280,0000 47,280,0000 47,280,0000 47,280,0000 47,280,0000000000000000000000000000000000	56,573,200 140,383,238 42,164,400 61,619,582 66,179,6923 62,893,382 110,740,979 133,163,354 65,481,114 55,040,436 115,229,289 101,535,664 161,090,220 103,535,664 161,090,220 103,536,647 163,549,569 163,549,569 163,549,560	20-Dec-10 20-Dec-10 20-Jan-11 20-Dec-10	Cas Woi Woi Woi Woi Woi Woi Woi Woi Woi Woi
Nalae		Jamai (Buak Bor) Ban Sah Sompane Chong Kah Thed Sah Banh Sah Kaen Long Moun Huaykheung Nong Kham Khonekham Nalae HuayLao Tahkhueng	Cha Sheer Thee Thong Nor Tam Sene Kham Kham, Sah Pha Kham Pa Mak Kuoy Ngai Khone chanh Khone chanh Khone chanh Chong Moun Sinh Xai Phou Tin Long Moun Sinh Xai Phou Tin Sa Kub Had Hub Houn Peaane Sang Hean Tah Koo Chom Sy Done Tiab	PEF W-8-1 are with PF G-8-1 cmg 05.10 PF G-8-Nalses 01.10 PF G-8-Nalses 02.10 PF G-8-Nalses 02.10 PF G-8-Nalses 05.10 PF G-8-Nalses 05.10 PF G-8-Nalses 05.10 PF G-8-Nalses 07.10 PF G-8-Nalses 17.10	Instillance ine vorted disense ine String gravity fed system construction Sing gravity fed system construction Sing gravity fed system construction Sing gravity fed system construction Primary school construction Primary school construction Provide school class furniture Spring gravity fed system renovation Spring gravity fed system renovation Spring gravity fed system renovation Spring gravity fed system renovation Provide school construction Provide school construction Provide school construction Provide school construction Provide school construction Provide school construction Spring gravity fed system renovation Spring gravity fed system renovation Provide school construction Spring gravity fed system construction Spring	11-Nov-10 11-Nov-10 11-Nov-10 11-Nov-10 15-Nov-10 15-Nov-10 15-Nov-10 15-Nov-10 15-Nov-10 15-Nov-10 15-Nov-10 15-Nov-10 15-Nov-10 15-Nov-10 15-Nov-10 15-Nov-10	12-Nov-10 12-Nov-10 12-Nov-10 12-Nov-10 17-Nov-10		Soumaly Shop Maneevanh Shop Soumaly Shop STS Co. Xongseng Shop Singsamouth Fumiture Maneevanh Shop Kongseng Shop Maneevanh Shop Singsamouth Fumiture Doumgphachanh Const. Great Planned Corporation Co. Kongseng Shop Singsamouth Fumiture Doumgphachanh Const. Great Planned Corporation Co. Kongseng Shop Thourh/Orbath Const. Thourh/Orbath Const. Vervlaphon Fumiture	50,320,000 123,324,238 30,440,000 55,241,620 792,006,402 48,472,918 92,260,500 38,744,760 - 47,280,000 144,729,215 94,489,000 135,713,445 74,450,000 41,850,000 143,356,465 74,465,000 143,356,465 74,465,000 15,734,000 75,700,045 - - - - - - - - - - - - -	50,221,200 123,414,238 30,460,000 55,177,120 44,472,918 92,260,500 15,77,000,000 38,744,760 17,273,000 10,192,225 94,488,000 10,57,13,644 27,490,000 50,855,000 3,294,650 143,365,846 7,4465,000 55,754,000 7,500,000 10,87,343,345	56,573,200 140,383,238 42,164,400 61,619,582 861,796,923 62,893,382 110,740,979 38,165,334 65,481,114 55,040,426 115,229,289 101,526,064 161,009,220 92,338,447 62,962,511 3,294,650 82,771,885 81,496,603 81,496,603	20-Dec-10 20-Jec-10 20-Jen-11 20-Jen-10 	Car Work Work Work Work Work Work Work Wor
Nalae Long		Jamai (Buak Bor) Ban Sah Sompane Chong Kah Thed Sah Banh Sah Kaen Long Moun Huaykheung Nong Kham Khonekham Nalae HuayLao Tahkhueng	Cha Theor Theor Thong Nor Tam Sene Kham Kham, Sah Pha Kham Pa Mak Kuoy Ngai Khone Chanh Khone Chanh Chong Moun Sinh Xai Phou Tin Long Moun Sinh Xai Phou Tin Long Moun Sinh Xai Phou Thone Mok Chied Mok Chied Mok Chied Mok Chied Mok Phrath Sa Kub Had Hub Heune Sang Hean Tah Koo Chom Sy Done Tub Pha Deng	PEF WAS Long 05.10 PEF G-S Long 05.10 PEF G-S Long 05.10 PEF G-S Long 05.10 PEF G-S Long 07.10 PEF G-S Long 07.10 PEF G-S Long 07.10 PEF G-S Naless 01.10 PEF G-S Naless 02.10 PEF G-S Naless 02.10 PEF G-S Naless 02.10 PEF G-S Naless 04.10 PEF G-S Naless 05.10 PEF G-S Naless 13.10 PEF G-S Naless 13.10 <t< td=""><td>Instillmone ine vorted derem line String gravity fed system construction Sing gravity fed system construction Sing gravity fed system construction Sing gravity fed system construction Primary school construction Provide school class fumiture Spring gravity fed system renovation Spring gravity fed system renovation Spring gravity fed system renovation Spring gravity fed system renovation Provide school class fumiture Spring gravity fed system construction Spring fed system construction Spring fed system construction Spring fed system construction Spring fed system construction</td><td>11-Nov-10 11-Nov-10 11-Nov-10 11-Nov-10 15-Nov-10</td><td>12-Nov-10 12-Nov-10 12-Nov-10 12-Nov-10 17-Nov-10</td><td></td><td>Soumaly Shop Soumaly Shop Soumaly Shop STS Co. STS Co. Singsamouth Furniture Maneevanh Shop Kongsang Shop Maneevanh Shop Singsamouth Furniture Davang Shop Singsamouth Furniture Douangphachanh Const. Thoun?ro?rath Const. Thoun?ro?rath Const. Unevalue Shop Shop Singsamouth Furniture Ship Co.</td><td>50,320,000 133,334,338 30,440,000 192,306,402 192,206,402 192,206,402 192,206,402 192,206,402 192,205,201 192,205 104,739,2232 104,230,000 105,715,645 123,465,000 133,214,550 143,365,645 133,365,645 133,365,645 143,365,645 143,365,645 1445,000 65,734,000 102,6670,345 81,442,500 102,734,000 102,6670,345 104,2500 102,734,000 102,734,950 102,734,950 102,734,950 102,734,950 102,734,950 102,734,950 102,734,950 102,734,950 102,734,950 102,734,950 102,734,750 102,734,750 102,734,750 102,734,750 102,734,750 102,734,750 102,734,750 102,734,750 102,734,750 102,754,750 102,754,750 102,754,750 102,754,750 102,754,750 102,754,750 102,754,750 102,754,750 102,754,750 102,754,750 102,754,750 102,754,750 102,754,750 102,754,755 102,754,755 102,754,755 102,754,755 102,754,755 102</td><td>50,221,200 123,414,238 30,460,000 55,177,120 792,527,102 44,472,918 92,260,527,102 44,472,918 92,260,527,102 44,472,918 17,273,000 47,280,000 47,280,000 47,280,000 47,490,000 50,550,000 50,550,000 51,244,550 47,4455,000 57,244,550 17,4455,000 57,544,550 10,754,345,345 10,754,355,355 10,755,355,355 10,755,355,355 10,755,355,35510,755 10,755,355,355510,7555 10,7555,3555510,7555555 10,7555555555555555555555555555555555555</td><td>56,573,200 140,383,238 42,164,490 61,619,582 66,179,6923 66,293,382 110,740,979 38,163,354 65,481,114 65,481,114 65,481,114 161,090,229 101,526,044 161,090,229 101,526,044 163,559,969 82,771,885 77,760,885 77,760,885 77,760,885 71,246,503 12,396,49,778 81,409,663,71</td><td>20-Dec-10 20-Dec-10 20-Jan-11 20-Jan-11 1-Apr-11 19-Jan-11</td><td>Ca Wo Wo</td></t<>	Instillmone ine vorted derem line String gravity fed system construction Sing gravity fed system construction Sing gravity fed system construction Sing gravity fed system construction Primary school construction Provide school class fumiture Spring gravity fed system renovation Spring gravity fed system renovation Spring gravity fed system renovation Spring gravity fed system renovation Provide school class fumiture Spring gravity fed system construction Spring fed system construction Spring fed system construction Spring fed system construction Spring fed system construction	11-Nov-10 11-Nov-10 11-Nov-10 11-Nov-10 15-Nov-10	12-Nov-10 12-Nov-10 12-Nov-10 12-Nov-10 17-Nov-10		Soumaly Shop Soumaly Shop Soumaly Shop STS Co. STS Co. Singsamouth Furniture Maneevanh Shop Kongsang Shop Maneevanh Shop Singsamouth Furniture Davang Shop Singsamouth Furniture Douangphachanh Const. Thoun?ro?rath Const. Thoun?ro?rath Const. Unevalue Shop Shop Singsamouth Furniture Ship Co.	50,320,000 133,334,338 30,440,000 192,306,402 192,206,402 192,206,402 192,206,402 192,206,402 192,205,201 192,205 104,739,2232 104,230,000 105,715,645 123,465,000 133,214,550 143,365,645 133,365,645 133,365,645 143,365,645 143,365,645 1445,000 65,734,000 102,6670,345 81,442,500 102,734,000 102,6670,345 104,2500 102,734,000 102,734,950 102,734,950 102,734,950 102,734,950 102,734,950 102,734,950 102,734,950 102,734,950 102,734,950 102,734,950 102,734,750 102,734,750 102,734,750 102,734,750 102,734,750 102,734,750 102,734,750 102,734,750 102,734,750 102,754,750 102,754,750 102,754,750 102,754,750 102,754,750 102,754,750 102,754,750 102,754,750 102,754,750 102,754,750 102,754,750 102,754,750 102,754,750 102,754,755 102,754,755 102,754,755 102,754,755 102,754,755 102	50,221,200 123,414,238 30,460,000 55,177,120 792,527,102 44,472,918 92,260,527,102 44,472,918 92,260,527,102 44,472,918 17,273,000 47,280,000 47,280,000 47,280,000 47,490,000 50,550,000 50,550,000 51,244,550 47,4455,000 57,244,550 17,4455,000 57,544,550 10,754,345,345 10,754,355,355 10,755,355,355 10,755,355,355 10,755,355,35510,755 10,755,355,355510,7555 10,7555,3555510,7555555 10,7555555555555555555555555555555555555	56,573,200 140,383,238 42,164,490 61,619,582 66,179,6923 66,293,382 110,740,979 38,163,354 65,481,114 65,481,114 65,481,114 161,090,229 101,526,044 161,090,229 101,526,044 163,559,969 82,771,885 77,760,885 77,760,885 77,760,885 71,246,503 12,396,49,778 81,409,663,71	20-Dec-10 20-Dec-10 20-Jan-11 20-Jan-11 1-Apr-11 19-Jan-11	Ca Wo
Nalate Long		Jamai (Buak Bor) Ban Sah Sompane Chong Kah Thed Sah Banh Sah Kaen Long Moun Huaykheung Nong Kham Khonekham Nalae Huay Lao Tahkhueng SahLeuang	Char Sheen Thee Thong Nor Tam Sene Kham Kham, Sah Pha Kham Pa Mak Kuoy Ngai Khone chanh Khone chanh Khone Lang Phou Tin Long Moun Sinh Xai Phou Thone Mok Prash Sa Kub Had Hub Houn Peuane Sang Han Tah Koo Chom Sy Done Thb Pha gu	PEF W-8-1 and with PF G-5-1 cng 05.10 PF G-5-Nalaes 01.10 PF G-5-Nalaes 01.10 PF G-5-Nalaes 01.10 PF G-5-Nalaes 05.10 PF G-5-Nalaes 05.10 PF G-5-Nalaes 07.10 PF G-5-Nalaes 11.10 PF G-5-Nalaes 1	Instillance law varied identical law law law law law law law law law l	11-Nov-10 11-Nov-10 11-Nov-10 11-Nov-10 15-Nov-10	12-Nov-10 12-Nov-10 12-Nov-10 12-Nov-10 17-Nov-10		Soumaly Shop Maneevanh Shop Ssunaly: Shop STS Co. Kongseng Shop Stagsamouth Fumiture Maneevanh Shop Kongseng Shop Maneevanh Shop Str Co. Kongseng Shop Singaamouth Fumiture Douangphachanh Const. Kongseng Shop Singaamouth Fumiture Douangphachanh Const. Thoud?ho?rath Const. Thoud?ho?rath Const. Vervlaghon Fumiture SMP Co. Vengoudom Const.	50,320,000 123,324,338 30,460,000 15,241,820 179,2,006,402 48,472,918 192,206,500 35,700,000 38,744,780 - - 47,280,000 104,792,225 94,489,000 143,713,446 143,50,000 143,500,000 102,6670,345 81,492,500 102,6670,345 81,492,500 102,6670,345 81,492,500,000 102,6670,345 81,492,500,000 102,6670,345 81,492,500,000 102,6670,345 81,492,500,000 102,6670,345 144,2500,000 102,6670,345 144,2500,000 102,6670,345 144,2500,000 102,6670,345 144,2500,000 102,6670,345 144,2500,000 102,6670,345 144,2500,000 102,6670,345 144,2500,000 102,6670,345 144,2500,000 102,6670,345 144,2500,000 102,6670,345 144,2500,000 102,6670,345 144,2500 102,6670,345 144,2500 102,6670,345 144,2500 104,2670,345 144,2500 104,2670,345 144,2500 104,2670,345 144,2500 104,2670,345 144,2500 104,2670,345 144,2500 104,2670,345 144,2500 104,2670,345 144,25000 144,25000 144,25000 144,25000 144,25000 144,25000 144,25000 144,25000 144,25000 144,2500000 144,250000 144,2500000 144,2500000 144,2500000 144,2500000000000000000000000000000000000	50,21,200 123,414,238 30,460,000 55,177,120 44,472,918 92,265,500 172,230,000 172,230,000 172,230,000 172,230,000 174,238,000 174,238,000 174,238,000 174,238,000 174,238,000 174,238,000 174,238,000 174,238,000 174,238,000 174,238,000 174,238,000 174,238,000 175,234,000 175,234,000 175,200,000 175,000,0000 175,000,0000 175,000,00000000000000000000000000000000	56,573,200 140,382,238 4,2164,400 61,619,582 63,796,923 63,893,382 110,740,979 33,165,354 65,481,114 55,040,426 115,229,289 101,526,064 161,090,220 92,338,447 62,962,511 3,294,650 168,559,969 82,771,855 77,760,885 81,499,603 1,219,649,778	20-Dec-10 20-Jac-11 20-Jac-11 20-Jac-10 	Ca Wo Wo Wo Wo Wo Wo Wo Wo Wo Wo Wo Wo Wo
a Nalae Long		Jamai (Buak Bor) Ban Sah Sompare Chong Kah Intel Sah Banh Sah Kaen LongMoun Huaykheung NongKham Khenekham Nalae HuayLao Tahkhueng SahLeuang Thad Sah Bbanh	Clea Since Thet Thong Nor Tam Sene Kham Kham, Sah Pha Kham Pa Mak Kuoy Ngai Mark Kuoy Ngai Khone chanh Khone Lang Phou Tm Long Moun Sinh Xai Phou Tm Mok Chod Mok Chod Mok Chod Mak Hub Had Hub Houn Peaume Sang Hean Tah Koo Chom Sy Done Thab Pha Deng Vieng Mai Thong Ne Hai	PEF WAS Long with PRF 0.5 Long 05.10 PRF 0.5 Long 05.10 PRF 0.5 Long 05.10 PRF 0.5 Long 05.10 PRF 0.5 Long 07.10 PRF 0.5 Long 07.10 PRF 0.5 Nalaes 01.10 PRF 0.5 Nalaes 02.10 PRF 0.5 Nalaes 02.10 PRF 0.5 Nalaes 02.10 PRF 0.5 Nalaes 03.10 PRF 0.5 Nalaes 04.10 PRF 0.5 Nalaes 14.10 PRF 0.5 Nalaes 15.10 PRF 0.5 Nalaes 15.10 <tr< td=""><td>Instillation iner vorted discuss iner String gravity fed system construction String gravity fed system construction String gravity fed system construction String gravity fed system construction Teacher's domitory construction Provide school class fumiture Spring gravity fed system renovation Spring gravity fed system renovation Provide school construction Provide school construction Provide school construction Spring gravity fed system construction Sub teal (Maley): Spring gravity fed system construction Prinary school construction</td><td>11-Nov-10 11-Nov-10 11-Nov-10 11-Nov-10 15-Nov-10 15-Nov-10 15-Nov-10 15-Nov-10 15-Nov-10 15-Nov-10 15-Nov-10 15-Nov-10 15-Nov-10 15-Nov-10 15-Nov-10 15-Nov-10 15-Nov-10 15-Nov-10 15-Nov-10 15-Nov-10 18-Nov-10</td><td>12-Nov-10 12-Nov-10 12-Nov-10 12-Nov-10 12-Nov-10 17-Nov-10 20-Nov-10 20-Nov</td><td></td><td>Soumaly Shop Maneevanh Shop Ssounaly Shop STS Co. Kongseng Shop Singsamouth Furniture Maneevanh Shop Singsamouth Furniture Maneevanh Shop Sis Co. Kongseng Shop Maneevanh Shop Sis Co. Kongseng Shop Doumphachanh Const Great Phamed Corporation Co. Kongseng Shop ThounPoPrath Const. Yervilaphon Furniture SMP Co. Viengoudom Const. Kongseng Shop</td><td>50,320,000 133,334,338 30,460,000 55,241,620 792,006,402 48,472,918 92,260,500 36,700,000 1,472,018 1,472,018 1,450,000 1,459,000 1,459,000 1,459,000 1,459,000 1,459,000 1,459,000 1,459,000 1,459,000 1,459,000 1,459,000 1,459,000 1,459,000 1,459,000 1,459,000 1,459,000 1,459,000 1,459,000 1,459,000 1,459,000 1,459,000 1,459,000 1,459,000 1,459,000 1,459,000 1,459,000 1,459,000 1,459,000 1,459,000 1,459,000 1,459,000 1,459,000 1,459,000 1,459,000 1,459,000 1,459,000 1,459,000 1,459,000 1,459,000 1,459,000 1,459,000 1,459,000 1,459,000 1,459,000 1,459,000 1,459,000 1,459,000 1,459,000 1,459,000 1,459,000 1,459,000 1,459,000 1,459,000 1,459,000 1,459,000 1,459,000 1,459,000 1,459,000 1,459,000 1,459,000 1,459,000 1,459,000 1,459,000 1,459,000 1,459,000 1,459,000 1,459,000 1,459,000 1,459,000 1,459,000 1,459,000 1,459,000 1,459,000 1,459,000 1,459,000 1,459,000 1,459,000 1,459,000 1,459,000 1,459,000 1,459,000 1,459,000 1,459,000 1,459,000 1,459,000 1,459,000 1,459,000 1,459,000 1,459,000 1,459,000 1,459,000 1,459,000 1,459,000 1,459,000 1,459,000 1,459,000 1,459,000 1,459,000 1,459,000 1,459,000 1,459,000 1,459,000 1,459,000 1,459,000 1,459,000 1,459,000 1,459,000 1,459,000 1,459,000 1,459,000 1,459,000 1,459,000 1,459,000 1,459,000 1,459,000 1,459,000 1,459,000 1,459,000 1,459,000 1,459,000 1,459,000 1,459,000 1,459,000 1,459,000 1,459,000 1,459,000 1,459,000 1,459,000 1,459,000 1,459,000 1,459,000 1,459,000 1,459,000 1,459,000 1,459,000 1,459,000 1,459,000 1,459,000 1,459,000 1,459,000 1,459,000 1,459,000 1,459,000 1,459,000 1,459,000 1,459,000 1,459,000 1,459</td><td>50,221,200 123,414,238 30,460,000 55,177,102 48,472,918 92,260,500 179,257,102 48,472,918 92,260,500 172,250,000 18,744,760 17,213,000 109,192,255 91,489,000 109,192,255 91,489,000 109,192,255 91,489,000 103,713,646 17,440,200 75,000,000 10,57,443,345 53,592,000 143,563,542 10,57,443,345 53,592,000 143,574,000 10,57,443,345 10,572,413,415 10,572,415 10,572,415 10,572,415 10,572,4</td><td>56,573,200 140,383,238 42,164,400 61,619,582 861,796,923 62,893,382 62,893,382 63,481,114 55,040,426 115,229,289 101,526,654 115,229,289 101,526,654 115,229,289 101,526,559,569 82,771,885 81,496,603 1,219,649,778 81,496,603 1,219,649,778 100,166,271 145,597,182 100,165,271 145,597,182 100,165,271 145,597,182 100,165,271 145,597,182 100,165,271 145,597,182 100,165,271 145,597,182 100,165,271 145,597,182 100,165,271 145,597,182 100,165,271 145,597,182 100,165,271 145,597,182 145,597</td><td>20-Dec-10 20-Dec-10 20-Jan-11 20-Jan-11 1-Apr-11 19-Jan-11 7-Jan-11 1-Oct-11</td><td>Ca Wo Wo Wo Wo Wo Wo Wo Wo Wo Wo Wo Wo Wo</td></tr<>	Instillation iner vorted discuss iner String gravity fed system construction String gravity fed system construction String gravity fed system construction String gravity fed system construction Teacher's domitory construction Provide school class fumiture Spring gravity fed system renovation Spring gravity fed system renovation Provide school construction Provide school construction Provide school construction Spring gravity fed system construction Sub teal (Maley): Spring gravity fed system construction Prinary school construction	11-Nov-10 11-Nov-10 11-Nov-10 11-Nov-10 15-Nov-10 15-Nov-10 15-Nov-10 15-Nov-10 15-Nov-10 15-Nov-10 15-Nov-10 15-Nov-10 15-Nov-10 15-Nov-10 15-Nov-10 15-Nov-10 15-Nov-10 15-Nov-10 15-Nov-10 15-Nov-10 18-Nov-10	12-Nov-10 12-Nov-10 12-Nov-10 12-Nov-10 12-Nov-10 17-Nov-10 20-Nov-10 20-Nov		Soumaly Shop Maneevanh Shop Ssounaly Shop STS Co. Kongseng Shop Singsamouth Furniture Maneevanh Shop Singsamouth Furniture Maneevanh Shop Sis Co. Kongseng Shop Maneevanh Shop Sis Co. Kongseng Shop Doumphachanh Const Great Phamed Corporation Co. Kongseng Shop ThounPoPrath Const. Yervilaphon Furniture SMP Co. Viengoudom Const. Kongseng Shop	50,320,000 133,334,338 30,460,000 55,241,620 792,006,402 48,472,918 92,260 ,500 36,700,000 1 ,472,018 1 ,472,018 1 ,450,000 1 ,459,000 1 ,459	50,221,200 123,414,238 30,460,000 55,177,102 48,472,918 92,260,500 179,257,102 48,472,918 92,260,500 172,250,000 18,744,760 17,213,000 109,192,255 91,489,000 109,192,255 91,489,000 109,192,255 91,489,000 103,713,646 17,440,200 75,000,000 10,57,443,345 53,592,000 143,563,542 10,57,443,345 53,592,000 143,574,000 10,57,443,345 10,572,413,415 10,572,415 10,572,415 10,572,415 10,572,4	56,573,200 140,383,238 42,164,400 61,619,582 861,796,923 62,893,382 62,893,382 63,481,114 55,040,426 115,229,289 101,526,654 115,229,289 101,526,654 115,229,289 101,526,559,569 82,771,885 81,496,603 1,219,649,778 81,496,603 1,219,649,778 100,166,271 145,597,182 100,165,271 145,597,182 100,165,271 145,597,182 100,165,271 145,597,182 100,165,271 145,597,182 100,165,271 145,597,182 100,165,271 145,597,182 100,165,271 145,597,182 100,165,271 145,597,182 100,165,271 145,597,182 145,597	20-Dec-10 20-Dec-10 20-Jan-11 20-Jan-11 1-Apr-11 19-Jan-11 7-Jan-11 1-Oct-11	Ca Wo Wo Wo Wo Wo Wo Wo Wo Wo Wo Wo Wo Wo
ticha Nalae Long		Jamai (Buak Bor) Ban Sah Sompane Chong Kah Thed Sah Banh Sah Kaen Long Moun Huaykheung Nong Kham Khonekham Nalae Huay Lao Tahkhueng SahLeuang	Char Sheen Thee Thong Nor Tam Sene Kham Kham, Sah Pha Kham Pa Nam Pa Ada K kuoy Ngai Khone chanh Khone chanh Khone chanh Long Moun Sinh Xai Phou Tim Long Moun Sinh Xai Phou Thone Mok Ched Mok Phrath Sa Kub Had Hub Houn Peuane Sang Hean Tah Koo Chom Sy Done Thab Pha Drag Viering Mai Thong No Hai	PET W-8-3 care with PET G-8-1 care g0.10	Instillance ine vorted disense ine String gravity fed system construction Sining gravity fed system construction Sining gravity fed system construction Sining gravity fed system construction Sub total (Long): Teacher's dominory construction Primary school construction Primary school construction Spring gravity fed system renovation Spring gravity fed system renovation Primary school construction Privade school class fumiture Spring gravity fed system renovation Privade school class fumiture Spring gravity fed system construction Provide fist and fed system construction Spring gravity fed system construction	11-Nov-10 11.Nov-10 11.Nov-10 11.Nov-10 15.Nov-10	12-Nov-10 12-Nov-10 12-Nov-10 12-Nov-10 17-Nov-10 20-Nov-10 20-Nov		Soumaly Shop Maneevanh Shop Ssunaly: Shop STS Co. Kongseng Shop Kongseng Shop Kongseng Shop Kongseng Shop Maneevanh Shop STS Co. Kongseng Shop Maneevanh Shop STS Co. Kongseng Shop Maney Corportion Co. Kongseng Shop Soughon Furniture Douanphachanh Const. ThounProPrath Const. Diversed Const. SMP Co. SMP Co.	50,320,000 123,324,338 30,460,000 153,241,328 152,240,250 152,240,250 152,240,250 152,240,250 152,240,250 154,742,050 154,742,050 154,742,050 154,712,000 155,713,645 143,363,465 143,363,465 143,363,465 143,363,465 143,363,465 144,250,000 1,026,672,0458 1,442,500 1,026,672,0458 1,442,500 1,026,672,0458 1,442,500 1,425,600,000 1,425,600,000 1,425,000 1,425,000 1,42	50,221,200 123,414,238 30,460,000 55,177,120 44,472,918 92,260,500 36,700,000 38,744,760 17,273,000 47,280,000 106,192,225 91,458,000 105,713,646 27,490,000 50,550,000 30,3294,650 143,363,464 57,514,000 55,554,000,000 155,754,364 55,554,000,000 155,754,364 55,554,000,000 10,57,443,345 55,554,000,000 143,070,770 75,681,000,773,22,000	56,573,200 140,383,238 42,164,400 61,619,582 861,796,023 62,893,382 110,740,979 38,165,354 65,481,114 55,040,426 115,229,289 101,526,064 161,090,220 101,526,064 161,090,220 168,859,969 82,771,855 77,760,885 81,496,603 1,219,649,778 100,166,271 144,597,182 91,610,260 83,301,260	20-Dec-10 20-Jac-11 20-Jac-11 20-Jac-10 	Ex Wo
houkha		Jamai (Buak Bor) Ban Sah Sompare Chong Kah Thed Sah Banh Long Moun Huaykheung Nong Kham Kuaykheung Nong Kham Khonekham Nalas HuayLao Tahkhueng SahLeuang Thad Sah Bbanh Nam Ngeun	Cha Sham Thet Thong Nor Tam Sene Kham Kham, Sah Pha Kham Pa Mak Mak Kuoy Ngai Mak Kuoy Ngai Khone chanh Khone Lang Phou Tm Long Moun Sinh Xai Phou Tm Khone Khone Anton Mak Chod Mak Chod Mak Patah Sa Kub Had Hub Had Hub Foun Peaume Sang Hean Tah Koo Chom Sy Done Thab Pha Dang Vieng Mais Thong Na Hai Phong Dee	PEF W-8-5 are with PPF G-8-1 cng 05.10 PPF G-8-	Instillmone ine vorted derem ine String gravity fed system construction String gravity fed system construction String gravity fed system construction String gravity fed system construction Primary school construction Provide school class furniture Spring gravity fed system renovation Spring gravity fed system renovation Spring gravity fed system renovation Spring gravity fed system renovation Spring gravity fed system renovation Provide school class furniture Spring gravity fed system construction Spring gravity fed system construction Provide school class furniture (Secondary school) Provide school class furniture (Secondary school) Provide school class furniture (Secondary school) Spring gravity fed system construction Spring gravity fed system construction	11-Nov-10 11-Nov-10 11-Nov-10 11-Nov-10 15-Nov-10 18-Nov-10 18-Nov	12-Nov-10 12-Nov-10 12-Nov-10 12-Nov-10 12-Nov-10 17-Nov-10 20-Nov-10 20-Nov		Soumaly Shop Maneevanh Shop Soumaly Shop STS Co. Kongseng Shop Singsamouth Fumiture Maneevanh Shop Kongseng Shop Maneevanh Shop STS Co. Kongseng Shop Maneevanh Gonst. Great Phanned Conportion Co. Kongseng Shop ThounPoPrath Const. Yervilaphon Fumiture SMP Co. Yiengoudon Const. Kongseng Shop Kongseng Sh	50,320,000 123,324,238 30,440,000 55,241,620 792,906,402 48,472,918 92,260,500 38,744,760 38,744,760 38,744,760 14,782,235 14,480,000 143,283,646 143,283,646 143,283,646 143,283,646 143,283,646 143,283,646 143,283,646 143,263,646 143,263,646 143,263,646 143,263,646 143,263,646 143,263,646 143,263,646 143,263,646 143,263,646 143,263,646 143,263,646 143,263,646 143,263,646 143,263,646 143,263,646 143,263,646 143,263,646 143,263,646 143,263,646 143,263,646 143,263,646 143,263,646 143,263,646 143,263,646 143,263,646 143,263,646 143,263,646 143,263,646 143,263,646 143,263,646 143,263,646 143,263,646 143,263,646 143,263,646 143,263,646 143,263,646 143,263,646 143,263,646 143,263,646 143,263,646 143,263,646 143,263,646 143,263,646 143,263,646 143,263,646 143,263,646 143,263,646 143,263,646 143,263,646 143,263,646 143,263,646 143,263,646 143,263,646 143,263,646 143,263,646 143,263,646 143,263,646 143,263,646 143,263,646 143,263,646 143,263,646 143,263,646 143,263,646 143,263,646 143,263,646 143,263,646 143,263,646 143,263,646 143,263,646 143,263,646 143,270,000 143,271,000 143,271,000 143,271,000 143,271,000 143,271,000 143,271,000 143,271,000 143,271,000 143,271,000 143,271,000 143,271,000 143,271,000 143,271,000 143,271,000 143,271,000 143,271,000 143,271,000 143,271,000 143,271,000 143,271,000 143,271,000 143,271,000 143,271,000 143,271,000 143,271,000 143,271,000 143,271,000 143,271,000 143,271,000 143,271,000 143,271,000 143,271,000 143,271,000 143,271,000 143,271,000 143,271,000 143,271,000 143,271,000 143,271,000 143,271,000 143,271,000 143,271,000 143,271,000 143,271,000 143,271,000 143,271,000 143,271,000 143,271,	50,221,200 123,414,238 30,460,000 55,177,1120 48,472,918 92,260,500 172,257,102 48,472,918 92,260,500 172,257,102 48,472,918 48,9000 172,253,000 109,192,225 91,459,000 135,713,646 174,465,000 143,365,646 174,465,000 143,365,846 144,653,007 10,07,754,000 75,000,000 143,365,846 10,077,540,000 75,000,000 143,365,846 10,077,540,000 10,077,540,000 10,077,540,000 10,077,070 10,077,000 10,070	56,573,200 140,383,238 41,164,400 61,619,582 861,796,923 62,893,382 110,740,979 38,363,457 45,481,114 58,040,426 115,229,289 101,525,064 161,090,220 123,585,969 82,771,855 81,495,603 1,219,649,778 1100,166,271 124,597,182 94,610,260 83,301,260 85,301,202 95,290,260 57,29	20-Dec-10 20-Dec-10 20-Jan-11 20-Jan-11 1-Apr-11 19-Jan-11 7-Jan-11 1-Oct-11	Can Work Work Work Work Work Work Work Work Work
Raphoukhu Nulae Long		Jamai (Buak Bor) Ban Sah Sompane Chong Kah Thed Sah Banh Sah Kaen Long Moun Huaykheung Nong Kham Khonekham Nalae Huay Lao Tahkhueng SahLeuang Thad Sah Bbanh Nam Ngeun Namsing	Char Sheen Thee Thong Nor Tam Sene Kham Kham, Sah Pha Kham Pa Mak Kuoy Ngai Khone chanh Khone chanh Khone chanh Long Moun Sinh Xai Phou Tin Long Moun Sinh Xai Phou Thone Mok Ched Mok Phrath Sa Kub Had Hub Houn Peuane Sang Hean Tah Koo Chem Sy Done Thab Pha Deng Vieng Mai Thong An Phone Thong Thong Dee Phang	PET WAS Dame with PET GAS Long 05.10 PET GAS Nales 01.10 PET GAS Nales 01.10 PET GAS Nales 01.10 PET GAS Nales 03.10 PET GAS Nales 04.10 PET GAS Nales 05.10 PET GAS Nales 13.10 PET GAS Nales 1	Instillance ine vorted disense ine String gravity fed system construction Sining gravity fed system construction Sining gravity fed system construction Sining gravity fed system construction Sub total (Long): Teacher's dominory construction Primary school construction Privide school class fumiture Spring gravity fed system renovation Spring gravity fed system renovation Spring gravity fed system renovation Spring gravity fed system renovation Spring gravity fed system renovation Privide school class fumiture Spring gravity fed system renovation Privide school class fumiture Spring gravity fed system renovation Privide school class fumiture Spring gravity fed system construction Provide fiscal directions School construction Spring gravity fed system construction Provide school class fumiture (Secondary school) Sub total (Nalae): Spring gravity fed system construction Spring gravity fed system construction	11-Nov-10 11-Nov-10 11-Nov-10 15-Nov-10	12-Nov-10 12-Nov-10 12-Nov-10 12-Nov-10 17-Nov-10 17-Nov-10 17-Nov-10 17-Nov-10 17-Nov-10 17-Nov-10 17-Nov-10 17-Nov-10 17-Nov-10 17-Nov-10 17-Nov-10 17-Nov-10 17-Nov-10 17-Nov-10 17-Nov-10 17-Nov-10 20-Nov		Soumaly Shop Maneevanh Shop Ssumaly: Shop Sit S Co. Kongseng Shop Singtamouth Fumiture Maneevanh Shop Kongseng Shop Kongseng Shop Maneevanh Shop Sit S Co. Kongseng Shop Maneevanh Shop Sit S Co. Kongseng Shop Maneyanh Const. HoumProPrath Const. Downsphor Fumiture SMP Co. Versig Shop Shap Co. Downsphachanh Const.	50,320,000 123,334,338 30,460,000 152,324,138 152,240,500 152,240,500 164,472,918 162,260,500 164,472,918 164,729,218 164,729	50,221,200 123,414,238 30,460,000 55,177,120 44,472,918 92,260,500 135,714,720 144,472,918 92,260,500 135,714,760 17,273,000 106,192,225 194,458,000 105,713,644 17,490,000 50,850,000 135,713,644 143,363,844 55,554,000 143,070,770 75,651,000 143,070,770 75,651,000 143,372,200 143,372,000 143,370,000 143,370,000 143,370,000 143,370,000 143,370,000 143,370,000 143,370,0000 143,370,000 143,370,000 143	56,573,200 140,383,228 142,164,400 61,619,502 61,619,502 63,893,382 110,740,979 38,165,354 65,481,114 58,040,426 115,229,289 101,525,664 1161,509,220 101,525,664 1163,859,969 82,771,855 77,760,885 77,760,885 77,760,885 77,760,885 77,760,885 71,296,499,778 100,166,271 1144,509,182 91,610,260 83,301,260 57,290,260	20-Dec-10 20-Dec-10 20-Jan-11 20-Jan-11 1-Apr-11 19-Jan-11 7-Jan-11 1-Oct-11	Car Work Work Work Work Work Work Work Work Work Work Work
houkha		Jamai (Buak Bor) Ban Sah Sompare Chong Kah Thed Sah Banh Long Moun Huaykheung Nong Kham Kuaykheung Nong Kham Khonekham Nalas HuayLao Tahkhueng SahLeuang Thad Sah Bbanh Nam Ngeun	CharShame Theet Thong Nor Tam Sene Kham Kham, Sah Pha Kham Pa Mak Kuoy Ngai Khone chanh Khone Lang Phou Tm Long Moun Sinh Xai Phou Tm Long Moun Sinh Xai Phou Thone Mok Porath Sa Kub Had Hub Had Hub Hean Peaume Sang Hean Tah Koo Chom Sy Done Thab Phang Phong Na Hai Phong Na Hai Phong Phang Phang	PEF W-8-5 are with PF G-5-1 cng 05.10 PF G-5-Nalaes 01.10 PF G-5-Nalaes 02.10 PF G-5-Nalaes 02.10 PF G-5-Nalaes 05.10 PF G-5-Nalaes 10.10 PF G-5-Nalaes 12.10 PF G-5-S-Nalaes 13.10 PF G-5-S-Nalaes 14.10 PF G-5-Nalaes 14.10 PF G-5-S-Nalaes 14.10	Instillmonian varied disense law String gravity fed system construction String gravity fed system construction String gravity fed system construction String gravity fed system construction Primary school construction Primary school construction Privids school class furniture Spring gravity fed system renovation Spring gravity fed system renovation Spring gravity fed system renovation Spring gravity fed system renovation Spring gravity fed system renovation Primary school construction Privide school class furniture Spring gravity fed system renovation Primary school construction Privide String for system renovation Privide String for system renovation Privide String for system renovation Privide String for system renovation Provide String for system construction Spring gravity fed system construction Sub real (Nalae): Spring gravity fed system construction Spring gravity fed system constru	11-Nov-10 11-Nov-10 11-Nov-10 11-Nov-10 15-Nov-10 15-Nov	12-Nov-10 12-Nov-10 12-Nov-10 12-Nov-10 12-Nov-10 17-Nov-10 20-Nov-10 20-Nov		Soumaly Shop Maneevanh Shop Soumaly Shop STS Co. Kongseng Shop STS Co. Singsamouth Fumiture Maneevanh Shop Maneevanh Shop Singsamouth Fumiture Dounaphachanh Const. Great Phanned Corporation Co. Kongseng Shop ThounPoPrath Const. Vervlaghon Fumiture ShIP Co. Viengoudom Const. Kongseng Shop ShIP Co. ShIP CO.	50,320,000 123,324,238 30,440,000 55,241,620 792,906,402 48,472,918 92,260,500 38,704,760 38,704,760 38,744,760 14,760 14,762,235 14,485,000 135,713,646 17,480,000 135,713,645 143,365,645 144,350,000 135,713,646 143,365,645 144,350,000 135,713,000 137,136,763,345 141,250,000 143,365,000 153,710,000 143,365,000 153,710,000 143,365,000 153,710,000 143,365,000 153,710,000 143,361,000 153,710,000 143,361,000 153,710,000 143,310,000 143,310,000 153,710,000 153,710,000 143,310,000 153,710,000 153,710,000 154,100 155,710,000 155,710,000 155,710,000 155,710,000 155,710,000 155,710,000 155,710,000 155,710,000 155,710,000 155,710,000 155,710,000 155,710,000 155,710,000 155,710,000 155,710,000 155,710,000 155,710,000 155,710,000 155,710,000 155,710,000 155,710,000 155,710,000 155,710,000 155,710,000 155,710,000 155,710,000 155,710,000 155,710,000 155,710,000 155,710,000 155,710,000 155,710,000 155,710,000 155,710,000 155,710,000 155,710,000 155,710,000 155,710,000 155,710,000 155,710,000 155,710,000 155,710,000 155,710,000 155,710,000 155,710,000 155,710,000 155,710,000 155,710,000 155,710,000 155,710,000 155,710,000 155,710,000 155,710,000 155,710,000 155,710,000 155,710,000 155,710,000 155,710,000 155,710,000 155,710,000 155,710,000 155,710,000 155,710,000 155,710,000 155,710,000 155,710,000 155,710,000 155,710,000 155,710,000 155,710,000 155,710,000 155,710,000 155,710,000 155,710,000 155,710,000 155,710,000 155,710,000 155,710,000 155,710,000 155,710,000 155,710,000 155,710,000 155,710,000 155,710,000 155,710,000 155,710,000 155,710,000 155,710,000 155,710,000 155,710,000 155,710,000 155,710,000 155,710,000 155,710,000	50,221,200 123,414,238 30,460,000 55,177,1120 48,472,918 92,280,500 172,257,102 48,472,918 92,280,500 172,230,000 103,713,646 27,490,000 103,713,646 27,490,000 104,3163,646 74,465,000 75,000,000 143,363,546 74,465,000 75,000,000 143,363,546 74,465,000 75,000,000 143,363,546 143,670,770 143,670,770 143,070 143,070,770 143,070	56,573,200 140,383,238 41,164,400 61,619,582 861,796,923 62,893,382 110,740,979 38,165,354 65,481,114 58,040,426 115,229,289 101,525,064 161,090,220 29,338,447 62,962,511 3,294,650 163,559,569 82,771,855 81,495,603	20-Dec-10 20-Dec-10 20-Jan-11 20-Jan-11 1-Apr-11 19-Jan-11 7-Jan-11 1-Oct-11	Can Work Work Work Work Work Work Work Work Work
houkha		Jamai (Buak Bor) Ban Sah Sompane Chong Kah Thed Sah Banh Sah Kaen Long Moun Huaykheung Nong Kham Khonekham Nalae Huay Lao Tahkhueng SahLeuang Thad Sah Bbanh Nam Ngeun Namsing	Char Sheen Theat Thong Nor Tam Sene Kham, Sah Pha Kham Pa Nak Kuoy Ngai Khone chanh Khone chanh Long Moun Sinh Xai Phou Tim Long Moun Sinh Xai Phou Thone Mok Chod Mok Phrath Sa Kub Had Hub Hou Peuare Sang Hean Tah Koo Chem Sy Doner Tub Phang Vieng Mai Thong Na Hai Phang Phang	PEF W-8-1 and with PEF O-8-1 cong 05:10 PEF O-8-Nalaes 03-10 PEF O-8-Nalaes 03-10 PEF O-8-Nalaes 04-10 PEF O-8-Nalaes 05:10 PEF O-8-Nalaes 05:10 PEF O-8-Nalaes 07:10 PEF O-8-Nalaes 17:10	Instillance ine vorted disense ine String gravity fed system construction String gravity fed system construction String gravity fed system construction String gravity fed system construction Sub construction Provide school construction Provide school class fumiture Spring gravity fed system renovation Spring gravity fed system renovation Provide school class fumiture Spring gravity fed system renovation Prinary school construction Provide school class fumiture Spring gravity fed system construction Provide school class fumiture (Secondary school) Provide school class fumiture (Secondary school) Prinary school construction Spring gravity fed system construction	11-Nov-10 11-Nov-10 11-Nov-10 11-Nov-10 15-Nov-10 15-Nov-10 15-Nov-10 15-Nov-10 15-Nov-10 15-Nov-10 15-Nov-10 15-Nov-10 15-Nov-10 15-Nov-10 15-Nov-10 15-Nov-10 15-Nov-10 15-Nov-10 15-Nov-10 15-Nov-10 15-Nov-10 18-Nov-10	12-Nov-10 12-Nov-10 12-Nov-10 12-Nov-10 12-Nov-10 17-Nov-10 20-Nov-10 20-Nov		Soumaly Shop Maneevanh Shop Sits Co. Stanges Shop Sits Co. Kongseng Shop Singramouth Furniture Maneevanh Shop Kongseng Shop Kongseng Shop Singramouth Furniture Douangphachanh Const. Songram Shop Singramouth Furniture ShIP Co. Verslaphon Furniture ShIP Co. Ship Co. Ship Co. Douangphachanh Const. Kongseng Shop Ship Co. Ship Co. Ship Co.	50,320,000 121,334,338 30,460,000 152,341,380 152,241,620 152,241,620 152,240,500 154,720,000 154,700,000 154,700,000 104,782,235 144,850,000 135,713,644 144,850,000 142,500	50,21,200 123,414,238 30,460,000 59,177,100 42,577,102 42,472,918 92,260,500 47,257,102 44,472,918 92,260,500 47,280,000 47,280,000 47,280,000 47,280,000 47,280,000 47,280,000 50,5714,000 50,5754,000 55,592,000 143,070,770 75,552,000 43,351,2200 43,351,200 44	56,573,200 140,383,228 42,164,400 61,619,582 861,796,023 62,893,382 110,740,979 33,8163,554 65,481,114 58,040,426 115,229,289 101,525,664 161,090,220 105,256,642,71 13,294,650 168,859,969 82,777,508,55 77,760,855 71,496,603 12,296,459,718 100,662,71 1445,597,182 91,610,260 93,301,260 57,280,260 77,520,440	20-Dec-10 20-Dec-10 20-Jan-11 20-Jan-11 1-Apr-11 19-Jan-11 7-Jan-11 1-Oct-11	Word Car Word Word Word Word Word Word Word Wor
houkha		Jamai (Buak Bor) Ban Sah Sompare Chonga Kah Thed Sah Banh Sah Kaen LongMoun Huaykheung NongMoun Huaykheung NongMham Khonekham Nalae HuayLao Tahkhueng SahLeuang Thad Sah Bbanh Nam Ngeun Namsing Pak Khane Namphae	Cha Sham Thee Thong Nor Tam Sene Kham Kham, Sah Pha Kham Pa Mak Kuoy Ngai Khone chanh Khone chanh Long Moun Sinh Xai Phou Tim Long Moun Sinh Xai Phou Tim Sa Kub Had Hub Houn Pour Tim Sa Kub Had Hub Houn Pour Tim Chom Sy Done Tibb Phao Pang Yiang Mai Thong No Hai Thong Dee Phang Phat Kane Phou Tia	PEF W-8-1 are with PFF O-8-1 cng 05.10 PPF O-8-Nalaes 03-10 PPF O-8-Nalaes 03-10 PPF O-8-Nalaes 03-10 PPF O-8-Nalaes 05-10 PPF O-8-Nalaes 12-10	Instillance ine voted disense ine String gravity fed system construction String gravity fed system construction Sing gravity fed system construction Sing gravity fed system construction Primary school construction Primary school construction Primary school construction Spring gravity fed system renovation Spring gravity fed system renovation Provide school class fumiture Spring gravity fed system renovation Provide Station Construction Provide Station Construction Spring gravity fed system construction	11-Nov-10 11-Nov-10 11-Nov-10 11-Nov-10 15-Nov-10 15-Nov	12-Nov-10 12-Nov-10 12-Nov-10 12-Nov-10 12-Nov-10 17-Nov-10 20-Nov-10 20-Nov		Soumaly Shop Maneevanh Shop Soumaly Shop Strongseng Shop Strongseng Shop Strongseng Shop Sangamouth Furniture Maneevanh Shop Singsamouth Furniture Maneevanh Shop Strongseng Shop Singsamouth Furniture Singsamouth Furniture Creat Phanned Corporation Co. Kongseng Shop ThounProPrath Const. TounProPrath Const. Vervlaphon Furniture ShP Co. Vengeugh Shop ShP Co. Douangphachanh Const. Kongseng Shop ShP Co. Douangphachanh Const. Kongseng Shop ShP Co. Shap Co. Shap Co. Shap Co. Shap Co. Kongseng Shop ShP Co. Kongseng Shop	50,320,000 123,324,238 30,440,000 55,241,620 792,006,402 48,472,918 92,260,500 38,704,760 - 47,280,000 104,792,235 91,489,000 104,792,235 91,489,000 104,792,235 91,489,000 104,792,235 91,489,000 105,713,464 74,465,000 103,512,000 143,365,465 74,465,000 143,512,000 143,5100 143,5100 143,5100 143,5100 143,5100 143,5100 143,5	50,221,200 123,414,238 30,460,000 55,177,102 44,472,918 92,260,500 179,257,102 44,472,918 92,260,500 17,273,000 17,273,000 10,192,225 91,489,000 10,192,225 91,489,000 10,192,225 91,489,000 10,192,225 91,489,000 1143,365,466 74,465,000 143,365,466 74,465,000 143,365,345 85,852,000 143,372,000 49,361,000 69,943,500 49,361,000 69,943,500 49,361,000 69,943,500 49,361,000 69,943,500 42,460,000 43,450,000 44,450,000	56,573,200 140,383,238 42,164,400 61,619,582 861,796,923 62,893,382 110,740,979 38,165,334 65,481,114 58,040,426 115,229,289 101,526,064 161,009,220 92,338,447 62,962,511 3,294,650 82,771,885 81,496,603 1219,649,778 100,166,271 145,597,182 91,610,260 95,301,260 57,290,260 77,290,260 75,209,400 75,209,400 75,209,400 75,209,400 75,209,400 75,209,400 75,209,400 75,209,400 75,209,400 75,209,400 75,209,400 75,209,400 75,209,400 75,209,400 76,500,400 76,500,400,400 76,500,400,400 76,500,400,400 76,500,400,400,400 76,500,400,400,400,400,400,400,400,400,400	20-Dec-10 20-Dec-10 20-Jan-11 20-Jan-11 1-Apr-11 19-Jan-11 7-Jan-11 1-Oct-11	Certain Work of the second sec
houkha		Jamai (Buak Bor) Ban Sah Sompane Chong Kah Thed Sah Banh Sah Kaen Long Moun Huaykheung Nong Kham Khonekham Nalae HuayLao Tahkhueng SahL euang Tahkhueng SahL euang Thad Sah Bbanh Nam Ngeun Namsing Pak Khane	Char Sheen Theat Thong Nor Tam Sene Kham, Sah Pha Kham Pa Nak Kuoy Ngai Khone chanh Khone chanh Long Moun Sinh Xai Phou Tim Long Moun Sinh Xai Phou Thone Mok Chod Mok Phrath Sa Kub Had Hub Hou Peuare Sang Hean Tah Koo Chem Sy Doner Tub Phang Vieng Mai Thong Na Hai Phang Phang	PEF W-8-1 and with PEF O-8-1 cong 05:10 PEF O-8-Nalaes 03-10 PEF O-8-Nalaes 03-10 PEF O-8-Nalaes 04-10 PEF O-8-Nalaes 05:10 PEF O-8-Nalaes 05:10 PEF O-8-Nalaes 07:10 PEF O-8-Nalaes 17:10	Instillance ine vorted disense ine String gravity fed system construction String gravity fed system construction String gravity fed system construction String gravity fed system construction Sub construction Provide school construction Provide school class fumiture Spring gravity fed system renovation Spring gravity fed system renovation Provide school class fumiture Spring gravity fed system renovation Prinary school construction Provide school class fumiture Spring gravity fed system construction Provide school class fumiture (Secondary school) Provide school class fumiture (Secondary school) Prinary school construction Spring gravity fed system construction	11-Nov-10 11-Nov-10 11-Nov-10 11-Nov-10 15-Nov-10 15-Nov-10 15-Nov-10 15-Nov-10 15-Nov-10 15-Nov-10 15-Nov-10 15-Nov-10 15-Nov-10 15-Nov-10 15-Nov-10 15-Nov-10 15-Nov-10 15-Nov-10 15-Nov-10 15-Nov-10 15-Nov-10 18-Nov-10	12-Nov-10 12-Nov-10 12-Nov-10 12-Nov-10 12-Nov-10 17-Nov-10 20-Nov-10 20-Nov		Soumaly Shop Maneevanh Shop Sits Co. Stanges Shop Sits Co. Kongseng Shop Singramouth Furniture Maneevanh Shop Kongseng Shop Kongseng Shop Singramouth Furniture Douangphachanh Const. Songram Shop Singramouth Furniture ShIP Co. Verslaphon Furniture ShIP Co. Ship Co. Ship Co. Douangphachanh Const. Kongseng Shop Ship Co. Ship Co. Ship Co.	50,320,000 121,334,338 30,460,000 152,341,380 152,241,620 152,241,620 152,240,500 154,720,000 154,700,000 154,700,000 104,782,235 144,850,000 135,713,644 144,850,000 142,500	50,21,200 123,414,238 30,460,000 59,177,100 42,577,102 42,472,918 92,260,500 47,257,102 44,472,918 92,260,500 47,280,000 47,280,000 47,280,000 47,280,000 47,280,000 47,280,000 50,5714,000 50,5754,000 55,592,000 143,070,770 75,552,000 43,351,2200 43,351,200 44	56,573,200 140,383,228 42,164,400 61,619,582 861,796,023 62,893,382 110,740,979 33,8163,554 65,481,114 58,040,426 115,229,289 101,525,664 161,090,220 105,256,642,71 13,294,650 168,859,969 82,777,508,55 77,760,855 71,496,603 12,296,459,718 100,662,71 1445,597,182 91,610,260 93,301,260 57,280,260 77,520,440	20-Dec-10 20-Dec-10 20-Jan-11 20-Jan-11 1-Apr-11 19-Jan-11 7-Jan-11 1-Oct-11	C. WWWWWWWWWWWWWWWWWWWWWWWWWWWWWWWWWWWW

108			Group 4	Lah Or	PRF/W-S/Sepone/01-10	Primary school construction – Latrine	15-Nov-10, 23-Feb-11 (Re-bid), 26-May-11 (Re-bid)	26-May-11	-	BL Const.	217,000,000	217,000,000			On going
109			Group 5	Kang Keub	PRF/W-S/Sepone/02-10	Main electrical line access installation	15-Nov-10 2-Mar-11 (Re- bid)	16-Nov-10 2- Mar-11	-	BL const.	220,332,000	136,332,000	147,020,916	18-Mar-11	Work Done, Community Cash = 84,000,000 LAK and PRF = 136,332,000 LAK = 220,332,000 LAK
110		Sepone	Group 6	Kah Toob	PRF/W-S/Sepone/03-10	Primary school construction + Latrine	15-Nov-10 23-Feb-11 (Re-bid)	16-Nov-10 24-Feb-11		Sommanabounkhoun Const.	180,720,500	180,720,500	190,809,213		Work Done
111	1	š		Feuang	PRF/G-S/Sepone/04-10	Provide school fumiture	15-Nov-10	16-Nov-10	-	Liengthong Furniture	21,200,000	21,200,000	23,529,841	5-Jan-11	On going
112			Group 9	Sah Pong	PRF/W-S/Sepone/05-10	Primary school construction + Latrine	15-Nov-10 23-Feb-11 (Re-bid)	16-Nov-10 24-Feb-11	-	Sommanabounkhoun Const.	200,000,000	200,000,000	209,379,946	22-Jun-11	On going
113			Group 10	Tah Peau	PRF/G-S/Sepone/06-10	Spring gravity fed system construction	15-Nov-10 23-Feb-11 (Ra-bid)	16-Nov-10 24-Feb-11		SMP Co.	136,806,500	136,806,500			Cancelled
114			Group 11	Sah Doon	PRF/G-S/Sepone/07-10	Spring gravity fed system renovation	15-Nov-10	16-Nov-10	-	SMP Co.	22,962,711	22,962,711	36,767,150	11-Jan-11	On going
115			Group 15	Sob Sa Loo	PRF/G-S/Sepone/08-10	Spring gravity fed system renovation (pipe)	15-Nov-10 17-Mar-11 (Re-bid)	16-Nov-10 17-Mar-11	-	Viengxay Shop	93,613,000	93,613,000	110,621,675	6-Apr-11	On going
						Sub total (Sepone):					1,092,634,711	1,008,634,711	718,128,741		
116			Group 1 (Thad sah ban)	Poun Hin Hong	PRF/W-S/Nong/01-10	School construction (ethnic group)	11-Nov-10	12-Nov-10	-	BL Const.	260,738,091	260,738,091	272,027,471	10-Feb-11	Work Done
117		Nong	Group 2	Pah Toy Noi	PRF/W-NCB/Nong/02-10	Dispensary construction	11-Nov-10 21-Feb-11 (Re-bid)	12-Nov-10 22-Feb-11	-	SDN Const.	408,846,286	408,846,286			On going
118	pet				PRF/G-S/Nong-Book/03-9	Provide Education Materials		-	-	Education Printing Enterprise	-	50,205,000			
119	Savannakhet		Group 6	Phah Lor	PRF/G-S/Nong-Fum/03-10	Provide school furniture			-						On going
120			Group 9	Sah Vie	PRF/W-S/Nong/04-10	Primary school construction	11-Nov-10 21-Feb-11	12-Nov-10 22-Feb-11	-	BL Const.	210,973,360	210,973,360	222,920,618	26-Apr-11	On going
						Sub total (Nong):					880,557,737	930,762,737			
121			Group 2	Mai + Non Sah Ath	PRF/W-S/Phin/01-10	Kindergarten construction	12-Nov-10	13-Nov-10	-	Davone Const.	146,373,670	146,373,670	156,322,684	9-Feb-11	Work Done
122 123 124 125 126 127	1		Group 3	Vang Boung	PRF/W-S/Phin/02-10	Primary school construction + Latrine	12-Nov-10	13-Nov-10	-	Lathtanaphone Const.	156,615,324	156,615,324	167,613,916	10-Feb-11	Work Done
123		-	Group 5	Pah Lerk	PRF/W-S/Phin/03-10	Kindergarten construction	12-Nov-10	13-Nov-10	-	Davone Const.	147,938,141	147,938,141	159,846,366	9-Feb-11	Work Done
124	-	Phi	Group 6	Koy	PRF/W-S/Phin/04-10	Primary school construction + Latrine	12-Nov-10	13-Nov-10	-	Davone Const.	166,298,269	166,298,269	178,206,494	9-Feb-11	Work Done
125	-		Group 10	Alouy Kham Noy	PRF/W-S/Phin/05-10	Primary school construction	12-Nov-10	13-Nov-10	-	Savanh Const.	196,278,010	196,270,801	209,158,632	14-Feb-11	Work Done
126			Group 13	Kieng Xai	PRF/W-S/Phin/06-10 PRF/W-S/Phin/07-10	Drill well construction Drill well construction	12-Nov-10	13-Nov-10 13-Nov-10	-	Saiyasith Const.	215,497,000 106,313,500	215,495,000 106,313,500	228,372,634	10-Jan-11 10-Jan-11	Work Done Work Done
127			Group 15	Pah Ob, Pah Tong, Houy Sing, Alan	PRP/W-S/Phin/0/-10	Sub total (Phin):	12-Nov-10	13-1NOV-10		Saiyasith Const.	1,135,313,914	1,135,304,705	118,701,331	10-Jan-11	work Done
128			Group 1	Na Ae, Na YomF Keovilay	PRF/W-S/Vilaboury/01-10	Dug well construction + pipe	17-Nov-10 25- Feb-11 (Re- bid)	18-Nov-10 26-Feb-11	-	Doodhaixai Enterprise	68,700,000	68,076,270	76,899,029	29-Mar-11	Work Done
129	_		Group 2	Thath	PRF/W-S/Vilaboury/02-10	Primary school construction + latrine	17-Nov-10 25- Feb-11 (Re- bid)	18-Nov-10 26-Feb-11	-	BL Const.	188,179,305	188,179,305	200,984,339	27-Apr-11	On going
130	_		Group 3	Na Pak Nork, Na Sah Law, Pa Pak Know	PRF/W-S/Vilaboury/03-10	Dug well construction + pipe	17-Nov-10 25- Feb-11 (Re- bid)	18-Nov-10 26-Feb-11	-	Doođhaimai Enterprise	68,700,000	68,076,270	76,501,860	29-Mar-11	Work Done
131		uly	Group 4	Na Ten Hey	PRF/W-S/Vilaboury/04-10	Primary school construction	17-Nov-10 25- Feb-11 (Re- bid)	18-Nov-10 26-Feb-11	-	BL Const.	147,560,760	147,560,760	160,365,794	29-Apr-11	On going
132		Vilabo	Group 7	Phone Sah Vang	PRF/W-NCB/Vilaboury/05-10	Community hall construction	25-Nov-10	25-Nov-10	13-Jan-11 20-Jan-11	Khounmixai Const.	320,044,977	319,926,822	332,249,581	27-Jan-11	Work Done
133			Group 8	Kieng Lek Tai	PRF/W-S/Vilaboury/06-10	Dug well construction + pipe	17-Nov-10 25- Feb-11 (Re- bid)	18-Nov-10 26-Feb-11	-	Doodhairxai Enterprise	68,700,000	68,076,270	74,969,925	20-Oct-10	On going
134			Group 9	Nam Pa	PRF/W-S/Vilaboury/07-10	Kindergarten construction	17-Nov-10 25- Feb-11 (Re- bid)	18-Nov-10 26-Feb-11	-	BL Const.	102,520,895	102,520,895	113,761,378	29-Apr-11	Work Done
135			Group 11	Thong Luang	PRF/G-S/Vilaboury/08-10	Spring gravity fed system construction	17-Nov-10	18-Nov-10	27-Dec-10 15-Jan-11	SMP Co.	105,310,000	105,310,000	125,965,034	20-Jan-11	Work Done
			I		1					1		1000 000 000	1101 000 010		
						Sub total (Vilabouly):					1,069,715,937	1,067,726,592	1,161,696,940		

						Nov-10		10-Jan-11						
		Group 6	Mai Vang Mak Cheo	PRF/W-NCB/SKM/08.10	Lower secondary school construction	1-Nov-10 10- Nov-10 18-	18-Nov-10	30-Dec-10 15-Jan-11	Khamphon Const.	373,995,023	374,177,498	387,703,263	22-Jan-11	On goin
		Group 5	Dong Houa Ban	PRF/G-S/SKM/07.10	Provide school furniture	1-Nov-10 11- Nov-10	12-Nov-10	-	Somboun Fumiture	34,237,353	36,503,082	43,169,656	18-Dec-10	On goir
v.	× ·	-	Kong Kieng	PRF/G-S/SKM/06.10	Provide school material		-	-	Education Printing Enterprise	1,842,000	1,842,000	1.842.000	11-Apr-11	Work D
	Sukumma	Group 4	Mouang	PRF/W-S/SKM/05.10	Primary school construction + latrine	1	12-Nov-10	-	Pahdith Construction	277,336,973	277,426,973	287,283,208	23-Dec-10	Work D
	e III	Group 3	Don Houay	PRF/W-S/SKM/04.10	Primary school construction + latrine		12-Nov-10	-	Pahdith Construction	277,336,973	282,226,973	293,422,267	23-Dec-10	Work I
		Group 2	Na Chane	PRF/W-NCB/SKM/03.10	Rural access road upgrade	1-Nov-10 11- Nov-10	12-Nov-10	-	VS Construction	663,539,350	428,634,350	445,668,703	20-Jan-11	Work Done 250,000,000 PRF: 428,63 LAK
Ŭ			Don Kong	PRF/W-S/SKM/02.10	Rural access road upgrade		12-Nov-10		VS Construction	191,289,500	188,501,560	198,527,325	12-Jan-11	On go
Champasack		Group 1	Pak Xang	PRF/W \$/\$KM/01.10	Concrete weir system construction		12 Nov 10		Phonepaserth Const.	229,955,750	192,228,750	201,251,515	28 Jan 11	GoL: 55,500, LAK & PRF 192,228,750
					Sub total (Bachieng)	:				1,857,094,666	1,974,506,287	2,034,056,045		
		Group 5	Houay Leu Sy or Lom Sack Neua	PRF/W-NCB/BCH/08.10	Primary school construction +latrine	-	16-Nov-10	-	BTV Const.	298,950,450	301,238,450	310,750,847	16-Dec-11	Work D
		Group 4	Km 16	PRF/W-NCB/BCH/07.10	Primary school construction + latrine	Nov10 15- Nov-10	16-Nov-10		BTV Const.	319,541,950	342,812,950	351,131,919	16-Dec-11	Work D
		Group 3	T 1 Km 6	PRF/G-S/BCH/06.10	Provide school fumiture	27-Oct-10 4-	16-Nov-10	30-Dec-10 15-Jan-11	Somboun Furniture	44,315,150	44,693,150	51,861,480	25-Jan-11	On go
			Sa Mah Ki Xai	PRF/W-S/BCH/05.10	Primary school construction + latrine	1	16-Nov-10	-	Pahdith Construction	260,239,150	263,814,150	268,274,562	29-Dec-11	Work
doe	de	Group 2	Pak Lay Kieng Ton	PRF/W-S/BCH/03.10 PRF/W-S/BCH/04.10	Rural access road upgrade Primary school construction + latrine	1	16-Nov-10 16-Nov-10	-	Lao Chalem Const. Khamphasong Const.	170,721,000 266,470,659	259,934,700 258,156,580	266,621,980 266,343,860	21-Dec-11 27-Dec-11	Work I Work I
000	Bachieng		Nong Boua	PRF/W-S/BCH/02.10	Community water supply construction	27-Oct-10 4- Nov-10 15- Nov-10 29- Nov-10	29-Nov-10	-	STS Co.	138,576,000	145,576,000	153,933,545	23-Dec-11	On go
		Group 1	Kan Lai	PRF/W-NCB/BCH/01.10	Rural access road upgrade	27-Oct-10 4- Nov-10 15- Nov-10	16-Nov-10	-	Lao Chalem Const.	358,280,307	358,280,307	365,137,852	10-Dec-11	Work I

2		Group 1	Tadsahban	PRF W-NCB Samoay 01-10	Community hall construction	1-Nov-10	2-Nov-10	-	Keomanoxai Const.	348,936,143	348,936,143	360,355,366	11-Feb-11	Work Done
			A-Ching Leng	PRF/W-S/Samoay/02-10	Drill well construction	1-Aug-11	1-Aug-11							interested)
4 5 6		0 0	Lah Va Neau	PRF/W-S/Samoay/03-10	Main electric line system installation	1-Nov-10	2-Nov-10	-	Keovilay Const.	283,373,256	288,873,256	297,920,465	18-Mar-11	On going
5	~	Group 2	A-Tok	PRF/G-S/Samoay/04-10	Spring gravity fed system construction	1-Nov-10	2-Nov-10		DuangPhachanh Shop	75,433,500	75,433,500	94,425,988	11-Feb-11	On going
6	fnom		Un Lah	PRF/G-S/Samoay/05-10	Spring gravity fed system construction	1-Nov-10	2-Nov-10	-	Xaiphet Shop	153,356,000	159,316,000	180,304,684	11-Feb-11	On going
7	San	Group 3	A-Men + A-Yong	PRF/G-S/Samoay/06-10	Provide school fumiture	1-Non-10 24- Mar-11	24-Mar-11	-	Somboun Furniture	54,950,000	54,950,000	59,528,830	28-Mar-11	On going
8		Group 5			Provide school Material	-	-	-	Education Printing Enterprise	17,365,000	17,360,000	17,360,000		Work Done
9			Но	PRF/W-S/Samoay/07-10	Rural access road construction	1-Non-10 24- Mar-11	24-Mar-11	-	VS Construction	95,603,145	95,602,562	104,201,100	28-Mar-11	On going
0			Kou Boy	PRF/W-S/Samoay/08-10	Inigation system construction	1-Non-10 24- Mar-11	24-Mar-11	-	Phat Thi Yah Const.	295,266,700	295,266,700	303,457,437	28-Mar-11	On going
1		Group 4	A-Vai	PRF/G-S/Samoay/09-10	Spring gravity fed system construction	1-Nov-10	2-Nov-10	-	SMP Co.	68,353,100	68,353,100	86,074,689	11-Feb-11	On going
2			A-Ho	PRF/G-S/Samoay/10-10	Spring gravity fed system construction	1-Nov-10	2-Nov-10	21-Jan-11 27-Jan-11	SMP Co.	53,995,600	53,995,600	66,717,189	11-Feb-11	On going
<u>_</u>					Sub total (Samouy):					1,446,632,444	1,458,086,861	1,570,345,748		
Salav		TaLung	Tum Lee Thong	PRF/W-NCB/Taoy/01-10	Primary school construction	3-Nov-10	4-Nov-10	21-Jan-11 27-Jan-11	Keomanoxai Const.	384,516,869	384,516,869	392,685,377	16-Feb-11	On going
4			Tadsaban	PRF/W-S/Taoy/02-10	Community market construction	3-Nov-10	4-Nov-10	-	Daovone Group Co.	143,329,591	131,962,590	143,131,098	15-Feb-11	Work Done
15		Doup	Kah Ten	PRF/W-S/Taoy/03-10	Imigation system construction	3-Nov-10	4-Nov-10 7- Mar-11 (Re- bid)	-	Daovone Group Co.	107,557,000	107,557,000	117,347,200	3-May-11	Work Done
6	~		Ka Pa	PRF/G-S/Taoy/04-10	Spring gravity fed system construction	3-Nov-10	4-Nov-10		Xaiphet Shop	103,740,500	103,740,500	123,901,680	15-Feb-11	On going
7	Tah Oy		Joh Hai - Pi Koh	PRF/W-S/Taoy/05-10	Rural access road construction	3-Nov-10	4-Nov-10	-	SayNamNgum Const.	217,480,000	217,480,000	230,825,783	15-Feb-11	Work Done
17	Tal	Joh	Tong Tang	PRF/G-S/Taoy/06-10	Provide school fumiture	3-Nov-10	4-Nov-10	-	Peth Furniture Shop	54,100,000	54,100,000	59,861,206	15-Feb-11	On going
9		Pah Som	Lik Dong	PRF/W-NCB/Taoy/07-10	Primary school construction	3-Nov-10	4-Nov-10	-	Kongthong Const.	371,110,000	370,067,997	379,858,197	15-Feb-11	On going
0			Kah Moun	PRF/G-S/Taoy/08-10	Spring gravity fed system construction	3-Nov-10	4-Nov-10	-	Xaiphet Shop	47,754,500	47,789,500	64,450,680	15-Feb-11	On going
1		Tah Pin Phoo	Houay Ngowa	PRF/W-S/Taoy/09-10	Primary school construction	3-Nov-10	4-Nov-10	-	No. 1 Const. Co.	147,488,258	147,488,258	162,457,872	15-Feb-11	Work Done
+		D 1 01 011 0	DID DIK!		Sub total (TahOy):	11.32	12.22		87 1 4 5 64	1,577,076,718	1,561,702,714	1,674,519,093	10.7 11	
2		Dak Cheung (Khoum 1) Xieng Luang (Khoum 2)	Dak Den, Dak Kai	PRF/G-S/Dukcheung/01-10 PRF/W-S/Dukcheung/02-10	Spring gravity fed system construction	11-Nov-10 11-Nov-10	12-Nov-10 12-Nov-10	-	Xaiphet Shop Viscon basis Connet	165,015,000 272,859,292	165,015,000 277,359,292	179,153,105 292,187,081	19-Jan-11 22-Dec-10	On going Work Done
3		A-Youn (Khoum 4)	Xieng Luang Tang Nong	PRF/W-S/Dukcheung/02-10 PRF/W-S/Dukcheung/03-10	Secondary school construction Temporary primary school construction	11-Nov-10 11-Nov-10	12-Nov-10 12-Nov-10	-	Khamphoui Const. BTV Const.	173.050.114	173.050.114	188,257,272	22-Dec-10 22-Oct-10	Work Done Work Done
5		Tang Yemg (Khoum 5)	Prao	PRF/G-S/Dukcheung/04-10	Spring gravity fed system construction	11-Nov-10 11-Nov-10	12-Nov-10 12-Nov-10		Xaiphet Shop	162,130,000	162,130,000	188,337,158	19-Jan-11	On going
1	말		Dak Tring		Secondary school construction	11-Nov-10	12-Nov-10	28-Dec-10 15-Jan-11	BTV Const.	291,381,077	291,381,077	310,185,077	4-Feb-11	On going
6	Dakcheu	Ta Tue (Khoum 6)	Dak Imng	rid / in close blace can give - to										
7 Buo yas	Dakcheu	Ta Tue (Khoum 6) Dak Pra-Kms20 (Khoum 7)		PRF/G-S/Dukcheung/06-10	Spring gravity fed system construction	11-Nov-10	12-Nov-10	28-Dec-10 15-Jan-11	STS Co.	178,089,000	178,089,000	203,985,842	4-Feb-11	On going
7 Buoyas	Dakcheu	Dak Pra-Kms20 (Khoum 7)	Dak Lan	PRF/G-S/Dukcheung/06-10	Sub total (Dakcheung):					1,242,524,483	1,247,024,483	1,362,105,536		
7 8	ahLuem Dak					8-Nov-10 8-Nov-10 21- Mar-11 22- Apr-11 (Re-	12-Nov-10 9-Nov-10 22-Apr-11		STS Co. STS Co. Kham Pou Const.				4-Feb-11 8-Nov-10 3-Jun-11	On going On going On going
7 8 9	Dak	Dak Pra-Kms20 (Khoum 7) VangPraNgor (Khoum 4) Aroad (Khoum 8)	Dak Lan Vang Pra Ngor A-Lod	PRF G-S Dukcheung 06-10 PRF G-S Kalum 01-10 PRF W-S Kalum 02-10	Sub total (Dakcheung): Spring gravity fed system construction Dispensary construction	8-Nov-10 8-Nov-10 21- Mar-11 22- Apr-11 (Re- bid)	9-Nov-10 22-Apr-11		STS Co. Kham Pou Const.	1,242,524,483 116,157,000 300,038,148	1,247,024,483 116,157,000 300,038,148	1,362,105,536 130,414,108 314,295,256	8-Nov-10 3-Jun-11	On going On going
7 200 33S	ahLuem Dak	Dak Pra-Kms20 (Khoum 7) VangPraNgor (Khoum 4)	Dak Lan Vang Pra Ngor	PRF /G-S Dukcheung /06-10 PRF /G-S Kalum /01-10	Sub total (Dakcheung): Spring gravity fed system construction	8-Nov-10 8-Nov-10 21- Mar-11 22- Apr-11 (Re-	9-Nov-10		STS Co.	1,242,524,483 116,157,000	1,247,024,483 116,157,000	1,362,105,536 130,414,108	8-Nov-10	On going

							Estimated Cost (LAK)		Contractor/Supli	er Contract			Community (Contract	
Districted	Khoum Ban	Village	Contract No.	Project Name	Unie	Size	Bidding	Contractor/Supplier's Name	Amount as Corrected	Contract Awarded	Notification of Award/ Purchase Order Date	Centract Signed Date	Amount	Contract Signed	Rei
									(LAK)	(LAK)	Of the Date		(LAK)		
	a Khang Khao	Houay Khai	PRF-LUPSIF/W-S/HM 01.10	Rural access road construction = pipe culvert	Points	5	30,177,512	Sayaphim Const.	39,750,000	39,750,000	17-Dec-10	18-Dec-10	45,470,219	17-Dec-10	Work
Tan	Sop Lao	Na Pieng	PRF-LUPSIF/W-S/HM 02 10	Rural access road upgrade	Metres	4.635	72,426,375	Sayaphin Const.	65,685,600	65,685,600	17-Dec-10	17-Dec-10	74,859,189	17-Dec-10	Work
-				Sub total (HouaMueng);	2	-	102.603.887		105,435,600	105,435,600			123,329,408	1	
	Tham LA	NaKhood	PRF-LUPSIF/W-S/VT/01.10	Rural access road construction	Kms	5.8	114,900,000	Sayaphin Const.	114,890,000	114,\$90,000	15-Dec-10	30-Dec-10	124,410,000	22-Dec-10	Work
1	Phan Lor	Phieng Dee	PRF-LUFSIP W-S/VT 02.10	Inigation system construction (Weir - Canal)	Kms	1.5	94,181,480		\$4,\$74,000	\$4,874,000	18-Dec-10	30-Dec-10	94,394,000	22-Dec-10	
	g Dao Heuang	Phou Dan	PRF-LUFSIP/W-S/VT/03.10	Weir system construction	Metres	15	124,370,137	General Shop	-	119,465,500	-	•	128,985,500	12-Jan-11	Work
1	Phone Sah ath	Nam Sath	PRF-LUPSIF W-S VT 04.10	Rural access road construction	Knis	5	91,823,875	Agnoulture Development	\$5,414,800	\$5,414,800	18-Dec-10	30-Dec-10	94,304,800	22-Dec-10	Work
1.3	Buam Phad	Long Ngowa Pa	PRF-LUFSIP W-S VT 05.10	Canal system construction	Kms	1.025		Chalemzum Const.	78,368,000	78,368,000	18-Dec-10	30-Dec-10	\$7,073,000	22-Dec-10	
1	Son Tai	Mun	PRF-LUPSIF/W-S/VT 06 10	Rural access road upgrade	Kms	6.039		Agriculture Development	117,846,000	117,846,000	18-Dec-10	30-Dec-10	127,681,000	22-Dec-10	
1.1	Muang Khao	Houay Ngam	PRF-LUPSIF/W-S/VT 07.10	Rural access road upgrade + pipe culvert	Kms	\$		Agnoulture Development	122.695.900	122,695,900	18-Dec-10	30-Dec-10	132,845,900	22-Dec-10	Work
L .	Muang Per	Muang Per	PRF-LUFSIP/W-S/VT/08.10	Weir system renovation	Metres	500		Agriculture Development	\$5,\$\$\$,000	\$6,8\$5,000	18-Dec-10	30-Dec-10	97,353,000	22-Dec-10	Work
	11 - SS		And the second second second	Sub total (Viengthong):	S	1	832,474,585	aliste de	690,976,700	810,442,200			887,047,200	1	
	Tong	Vang Xieng	PRF-LUFSIP/G-S/VX/01.10	Livestock Faming (Provide barbed wire)	Kms	14	21,700,000	Pom Shop	23,300,000	23,300,000	19 Dec-10	27-Dec-10	24,300,000	20 Dec-10	Work
1.0	Meuang Pua	Phoung	PRF-LUPSIF/W-S/VX/02.10	Concrete bride construction / steel side (girder bridge)	Metres	30		Danzum Const.	164,815,800	164,815,800	19-Dec-10	28-Dec-10	174,739,000	20-Dec-10	
2	MeuangPan	Tah Aen	PRF-LUPSIF/W-S/VX/03.10	Rural access road upgrade	Kms	5.5	151,651,713	Agriculture Development	131,485,900	131,485,900	19-Dec-10	29-Dec-10	140,509,100	20-Dec-10	Werk
	Soi	Na Hor	PRF-LUFSIP/G-S/VX/04.10	Livestock Faming (Provide barbed wire)	Kms	9		Khounaly Shop	16,825,000	16,825,000	19 Dec 10	26-Dec-10	24,325,000		Work
5	- D	Ngiew	PRF-LUFSIP/W-S/VX/05.10	Imigation system construction (Canal)	Metres	110		Sayaphin Const.	44,350,000	44,350,000	19-Dec-10	26-Dec-10	45,350,000	20-Dec-10	
	Xieng Man	Na Khao	PRF-LUFSIP/G-S/VX/06.10	Livestock Farming (Provide barbed wire)	Metres	13,000		Thipphaphone Shop	26,600,000	26,600,000	19-Dec-10	27-Dec-10	27,100,000	20-Dec-10	Work
	1. S.			Sub total (Viengxai):		- mark	380,111,829	AND AND ADDRESS OF	407,376,700	407,376,700		here whe	436,723,100	and the	
	Ngouam	Ngouam + Phone Na	PRF-LUFSIP/W-S/XK/01.10	Imigation system renovation	Metres	470		Thiphachanh Const	15,407,000	18,407,000	23-Dec-10	9-Jan-11	21,225,462		
1.5	Sob Mone	Ta-on Ta	PRF-LUFSIP/W-S/XK/02.10	Canal system renovation	Metres	324	29,205,322		27,760,800	27,760,800	23-Dec-10	8-Jan 11	27,760,800	24-Dec-10	
1 3	Sob Xay	Na Kham	PRF-LUFSIP/W-S/XK/03.10	Canal system renovation	Metres	388		Thiphachanh Const.	29,645,800	29,645,800	23-Dec-10	7-Jan-11	39,191,646	24-Dec-10	
1	5	Sob Xay	PRF-LUPSIF/W-S/XK/04.10	Overflow concrete bridge construction (Girder Bridge)	Kms	3		Porm Shop	24,000,000	24,000,000	23-Dec-10	7-Jan-11	24,500,000	24-Dec-10	
L å	Phong Xay	Phong Xay (VangTung)	PRF-LUPSIF/W-S/XK-05.10	Concrete Bridge (wooden side) construction	Set	30		Thiphachanh Const.	6\$,3\$6,000	68,386,000	23-Dec-10	14-Jan-11	19,022,923	24-Dec-10	
1		Cae Phay Pa Kom	PRF-LUFSIP/W-S/XK/06.10	Inigation system construction (canal)	Metres	120		Thiphachanh Const. Thiphachanh Const.	17,204,000	17,204,000	23-Dec-10	14-Jan-11	17,204,000	24-Dec-10 24-Dec-10	
L .	Morig Nam	PaKom	PRF-LUPSIF/W-S/XK/07.10	Rural access road renovation	Kms	5	320.630.636	Thiphachanh Const.			23-Dec-10	11-Jan-11		24-Dec-10	Wark
-	Re	Marco Marcos		Sub total (Xiengkhor):		1.72	6,600,000	61 A. AL	289,103,600	289,103,600	33 D	A.T 11	323,241,754		
	Phanh Ngam Nong Kham	Phat Kang Na Meuang	PRF-LUFSIP G-S XT-01.10 PRF-LUPSIF W-S XT-02.10	Livestock Farming (Provide barbed wire) Rural access road upgrade	Kms Kms	2.75		Singkeo Shop Chalemnum Const	6,520,000	6,520,000	22-Dec-10 22-Dec-10	8-Jan-11 28-Dec-10	179.498.737	23-Dec-10 23-Dec-10	
1	and a second with the second se		PRF-LUPSIF W-S XT 02.10 PRF-LUPSIF W-S XT 03.10			7,45		Chalemrum Const Chalemrum Const	173,000,000	169,265,000				23-Dec-10 23-Dec-10	
1 2	Meuang Ngeung Tha Khuai	Houay Hair + Houay May Tha Khuai Nam Ngeuang Meuang Kuan		Rural access road upgrade Rural access road upgrade	Kms	1,45	131,000,000		141,000,000	141.000.000	22-Dec-10 22-Dec-10	5-Jan-11 6-Jan-11	151 233 757	23-Dec-10 23-Dec-10	
	Pha Hath	Pha Had - Tm Pha	PRF-LUPSIF/W-S/XT/05/10		Kms	6.0	131,000,000	Contraction and a contract	115.891.250	115,891,250	22-Dec-10 22-Dec-10	9-Jan-11	124,154,880	23-Dec-10 23-Dec-10	
1 3	Xieng Dee	Xieng Dee	PRF-LUFSIP G-5 XT 05.10	Rural access road upgrade Livestock Farming (Provide barbed wire)	Metres	6.000	128,775,000		15,100,000	115,891,250	22-Dec-10 22-Dec-10	7-Jan-11	20.893.503	23-Dec-10 23-Dec-10	
	Pha Deng	Houay Poung - Tang Sao	PRF-LUPSIF W-S XT 07.10	Rural access road upgrade	Kms	0,000 E	733.000.000	Savehalem Const.	229,254,000	229,254,000	22-Dec-10	5-Jan-11	20,893,303	23-Dec-10	
1	rna treng	riouny roung - 14ng 540	1000-440-040 W-8 AT 0 10	Rurai access road upgrade	N/ILS		255,000,000	savenment const.	2.7,134,000	2000 - 224,000	44-4760-10	2+183+11	339,811,135	22-2166-11	1.0000

Annex 25: Sub-projects Procurement Monitoring Report- as of June 2011 (LUFSIP 3a)

1	10	Ko Sane	Pa Char	PRF-LUPSIF/W-S/9.03.01.008/01.10	Rural access road upgrade	Kms	:40	137,368,000	Laosomphanh Const.	124,122,880	124,122,880	23-Dec-10	23-Dec-10	136,265,417	23 Dec-10	Work Done
	Nong11	Thed Sa Banh	Nogn Kiew	PRF-LUFSIP G-5 9.03.13.003 02.10	Bice stock warehouse construction	Rooms	2	10,292,000	Souliya Shop	10,1\$\$,220	10,188,220	23-Dec-10	23-Dec-10	17,996,659	23-Dec-10	Work Done
					Sub total (Nonghard):			147,660,000		134,311,100	134,311,100			154,252,076		
26		Xieng	Sun King	PRF-LUFSIP G-S 9.04.02.017/01.10	Livestock Farming (Provide barbed wire)	Kms	3.6	40,500,000	Khemphet Shop	39,000,000	39.000.000	21-Dec-10	21-Dec-10	44,607,987	21-Dec-10	Work Done
2		Long Sanh	Kaen Lerk	PRF-LUPSIF/W-S 9.04.03.004/02.10	Rural access road upgrade + new pipe culvert	Points	18-90m	155,950,000	Somehanh Const	103,610,000	103,610,000	21-Dec-10	21-Dec-10	114,683,567	21-Dec-10	Work Done
1	=	Sam Phanh Xai	Na Som	PRF-LUPSIF/W-S/9.04.04.006/03.10	Overflow concrete bridge construction (Girder Bridge)	Metres	17	122.062.500	Ammahtah Const.	109,863,456	109,868,456	21-Dec-10	21-Dec-10	120,888,423	21-Dec-10	Work Done
3	00		Si Xieng Mai	PRF-LUFSIP W-S 9.04.05.005.04.10	Canal system construction	Metres	154	73,031,500	Thinthong Const.	66,363,500	66,363,500	21-Dec-10	21-Dec-10	75,368,459	21-Dec-10	Work Done
-	N.	Ngan	Neizng	PRF-LUPSIF/W-S/9/04/05/014/05/10	Rural access road upgrade + new pipe culvert	Points	19-95m	119,950,000	Ammahtah Const.	107,966,995	107,966,995	21-Dec-10	21-Dec-10	116,971,954	21-Dec-10	Work Done
×		Keo Saed	Pung	PRF-LUFSIP/W-S 9.04.06.005 06.10	Concrete Weir system construction	Metres	9.5	106,155,427	Phongsavanh Const.	105.610.120	105,610,120	21-Dec-10	21-Dec-10	116,570,532	21-Dec-10	Work Done
1					Sub total (Khoon):	1.		617,649,427		532,419,071	532,419,071			589,090,922		
1	In Thom	Thed Sa Banh	Phone Home	PRF-LUFSIP/W-S/9.08.01.005/01.10	Concrete weir system construction	Metres	950	89,905,266	Somehanh Const.	92,444,000	98,114,000	22-Dec-10	22-Dec-10	110,790,857	22-Dec-10	Work Done
	1				Sub total (Thathom):			89,905,266		98,444,000	98,444,000			110,790,857	-	
	ng	Chah Lem Xai	Nong Kham	PRF-LUPSIF/W-S/Long/01.10	Cable bridge construction (Nam Ma)	Metres	80	165,931,570	Daneneau Const.	324,881,860	165,931,570	24-Jan-11	24-Jan-11	172,766,570	25-Feb-11	Week Dens, P Constribution: 165,931,570 I and GoL Constribution: 130.000.000 I
	5	Chom Cheng	Houay Thou Mai	PRF-LUFSIP/G-S/Long/02.10	Livestock Farming (Provide barbed wire)	Kms	2 x 1.5	63,336,842	ThounProPrath Const.	63,302,000	63,302,000	1-Oct-10	1-Oct-10	69,744,462	20-Dec-11	Work Done
		That	Sob Ma	PRF-LUFSIP/G-S/Long/03.10	Water Tank construction	Metres	5x5	15,102,900	Soumaly Shop	16,580,000	16,580,000	4-Jan-11	4-Jan-11	26,404,136		Work Done
		Jamai (Buak Bor)	Phah Ya Luang + Cha chah Nam	PRF-LUPSIF/W-S/Long/04.10	Rural access road construction	Kms	11.65	113,610,000	Savsana Const.	175,110,000	175,110,000	17-Feb-11	17-Feb-11	185,050,000	25-Feb-11	Work Done
-		Chong Ka	Nam He	PRF-LUPSIF/W-S/Long/05.10	Rural access road construction	Kms	7	188,600,000	Saysana Const.	268,270,000	268,270,000	17-Feb-11	17-Feb-11	278,323,077	25-Feb-11	Work Done
Ë				Ť	Sub total (Long):			546,581,312		848,143,860	689,193,570			732,288,245		
		PhouLuang	Nong Pha Sed	PRF-LUPSIF/W-S/Nalaes/01-10	Rural access road construction	Kms	10.05	117,700,000	Vila Const.	126,700,000	126,700,000	5-Jan-11	5-Jan-11	135,528,134		Work Done
20		Long Moun	Long Moun Chom Keo	PRF-LUFSIP/G-S/Nalaes/02-10	Livestock Farming (Provide barbed wire)	Hectare	45	15,930,000	Maneevanh Shop	16,770,000	16,770,000	5-Jan-11	5-Jan-11	18,233,354		Work Done
3		Phouchalae	Phang Bok	PRF-LUPSIF/W-S/Nalaes/03-10	Rural access road construction Phemg-PhangBok	Kms	6.2	191,200,000	Vila Const.	197,300,000	197,300,000	27-Dec-10	3-Jan-11	207,346,890		Work Done
	ala	Ban Laoh	Sah Loy	PRF-LUPSIF/W-S/Nalaes/04-10	Rural access road construction	Kms	6.65	164,627,500	Vila Const.	166,800,000	166,800,000	26-Dec-10	4-Jan-11	176,063,404		Work Done
	z		Houay Lao	PRF-LUFSIP/G-S/Nalaes/05-10	Livestock Farming (Provide barbed wire)	Hectare	50	11,100,000	Kongseng Shop	11,710,000	11,710,000	5-Jan-11	5-Jan-11	13,262,695		Work Done
		HuayLao	Had Ngang	PRF-LUFSIP/G-S/Nalaes/06-10	Livestock Farming (Provide barbed wire)	Hectare	50	8,100,000	Kongseng Shop	11,710,000	11,710,000	5-Jan-11	5-Jan-11	13,040,882		Work Done
					Sub total (Nalae):			508,657,500		530,990,000	530,990,000			563,475,359		
	ë		Nam Kieng	PRF-LUPSIF/W-S/Viengphoukha/01.10		Kms	4.5	194,800,000	Vila Const.	194,340,000	194,340,000	27-Dec-10	27-Dec-10	204.371.695		Work Done
	and the	Nam Fah	Nam Seua	PRF-LUFSIP/G-S/Viengphoukha/02.10	Irrigation system renovation	Metres	300	57,997,500	Soumaly Shop	59,700,000	59,700,000	27-Dec-10	27-Dec-10	62,428,525		Work Done
	÷.	Nam Sing	Tah Long	PRF-LUFSIP/G-S/Viengphoukha/03.10	Canal system extension	Kms	2			60,455,030	60,455,030	27-Dec-10	27-Dec-10	67,031,970		Work Done
		Pak Khane	Ta Soum	PRF-LUPSIF/W-S/Viengphoukha/04.10		Kms	4	117,980,000		117.310.000	117,310,000	27-Dec-10	27-Dec-10	127,440,554		Work Done
					Sub total (Viengphoukha):			429,567,877		431.805.030	431.805.030			461.272.744		-

1				Sub total (KahLuem)			1,054,240,627		819,422,000	869,422,000			974,314,766		
	PaNon (Khoum 10)	Tong Pa Ngang - Pa Non - A Pin	PRF-LUPSIF/W-S/Kalum/08-10	Rural access road construction	Kms	7	166,230,315	KhounPraserth Const.	160,732,000	160,732,000	25-Apr-11	30-May-11	174,989,108	2-Jun-11	On goir
	Alor (Khoum 9)	Aroa-Tong KaLum	PRF-LUPSIF/W-S/Kalum/07-10	Rural access road construction	Kms	5		KhounPraserth Const.	125,140,000	125,140,000	29-Dec-10	13-Jan-11	144,397,108	30-Jan-11	On goi
	TamPrin (Khoum 7)	Tam Prin - Roh Ngai	PRF-LUPSIF/W-S/Kalum/06-10	Rural access road contraction	Kms	8.7	226,699,275	VS Costruction	224,920,000	224,920,000	10-Nov-10	26-Jan-11	239,177,108	30-Jan-11	Work
Ķ	Don (Khoum 6)	Lai Por - Tam Prin	PRF-LUPSIF/W-S/Kalum/05-10	Rural access road contraction	Kms	14	217,328,775	KhounPraserth Const.	217,020,000	217,020,000	25-Apr-11	30-May-11	236,277,108	2-Jun-11	On go
Kah Luem	Proh (Khoun 5)	Proh	PRF-LUFSIP/W-S/Kalum/04-09	Nursery technical center construction	Metres ²	200	20,000,000	### Shop	-	20,000,000	Feb-11	-	34,257,108	15-Oct-10	Work
	ChaLea (Khoum 3)	Tin - Cha Lea	PRF-LUPSIF/W-S/Kalum/03-10	Rural access road contraction	Kms	5.4	141,541,313				25-Feb-11 28				the vi move
	PakTral (Khoun 2)	Tang Kath	PRF-LUFSIP/W-S/Kalum/02-09	Nursery technical center construction	Metres ²	200	30,000,000	=== Shop	-	30,000,000	30-Mar 2011	-	41,257,108	15-Oct-10	Cane
				N	2						30-Feb-2011				
	Song Khom (Khoum 1)	Ching - Chrok	PRF-LUPSIF/W-S/Kalum/01-10	Rural access road contraction	Kms	4.104	91,208,273	KhounPraserth Const.	91,610,000	91,610,000	25-Apr-11	30-May-11	103,960,118	2-Jun-11	On g
				Sub total (Dakcheung)	C	1	167,500,000		216,170,000	216,170,000	4		230,687,474	1	
Dakeheung	Dark Ta Ock Yai (Khoum 3)	Dak Dome-Dak Dieng	PRF-LUPSIF/W-8: Dukchsung 01-10	Runil access road contraction	Kms	4.5	167,500,000	VS Costruction	216,170,000	216,170,000	27-Apr-11	30-May-11	230,687,474	9-Jun-11	On g
	M.			Sub total (Vilabouly)			571,394,247		701,589,589	456,255,024			479,985,648		
Vilabo	Group D	Tot Heua - Houry Syan	PRF LUPSIF W-S Vestionary 03-10	Rural access road upgrade	Kana	1	121,576,815	Dagvone Const.	20,394,50						-
dy	Group 10	Kah Lay - Sob sah loong	PRF-LUPSIF/W-S Vilaboury 02-10	Rural Access road upgrade - pipe culvert	Kns	13		Lathtanaphone Const.	270,660,170	270,660,170	, we as new at the	15-Feb-11	283,447,480	15-Feb-11	Wor
	Group 5	Na Pho - Mai Nam Mang	PRF-LUPSIF W-S Vilaboury 01-10	Rural access road renovation - pipe culvert	Kms / Point	1	182,454,485	Lathtanaphone Const.	185,594,854	185,594,854	25-Nov-11	28-Jan-11	196,538,168	20-Oct-10	Wod
	Group 14	Sah Vie, Phah Long, Non Soong	PRF-LUPSIF/W-S Phin 05-10	Submerge concrete budge construction Sub rotal (Phin)	Metres	24	175,661,490 932,174,940	Lamsay Const.	191,462,160 975,034,599	191,462,160 975,034,599	č –	11-Feb-11	204,349,991 1,036,014,543	11-Feb-11	Wor
÷.	Group 11	Tath Hai Say	PRF-LUFSIP W-S Phin 04-10	Concrete weir system construction	Metres	\$0		Lathtanaphone Const.	188,374,715	188,374,715	1-Jan-11	3-Jan-11	201,252,349	15-Jan-11	
ţ	Group 9	Na Tou	PRF-LUPSIF/W-S/Phin/03-10	Submerge concrete bridge construction	Metres	22	189,348,552	Lamsay Const,	204,826,348	204,826,348		14-Feb-11	217,714,179	14-Feb-11	Work
	Group 4 Group 7	Sah Loy Ou Dom Xai	PRF-LUFSIP W-S Phin 01-10 PRF-LUPSIF W-S Phin 02-10	Concrete weir system construction Rural access road upgrade	Metres Kms	18	111,319,317 246,979,815	Lathtanaphone Const. Lathtanaphone Const.	121,740,656 268,630,720	121,740,656 268,630,720	-	10-Feb-11 10-Feb-11	132,169,276	10-Feb-11	Worl
				Sub total (Nong)			571,821,170		661.592,644	247,067,604					
	Comup 8	A Lan Ngai	PRF-LEPHIF-W.S. Nong 03-10	Primary Achool construction	Classreams	:20	152,051,385	El Cens	114,714,848						95546 05546
Song	Drinup T	Lah Der	PRF-LUPSIF W-8 Nong 03-10	Runt access road upgrade	Xm	180	196,017,692	Lawsay Const,	234,808,192						90.09 19:00
	Group 3	Phah Nair	PRF-LUPSIF/W-S Nong 01-10	Installation new pipe culvert + Submerge bridge const.	Points	s	0.02002.0000	Lamsay Const,	247,067,604	247,067,604					On go
	1	Tor Heua	PRF-LUFSIP G-S Sepone 09-10	Provide barbed wire Sub rotal (Sepone)	Set	-	31,900,000 1,073,270,438	Phonesouk Shop	31,350,000	31,350,000 749,193,150	27-Jan-11	7-Feb-11	34,262,302	7-Feb-11	On go
	Group 12	Sahi Land - Sahi Kee	PRFLLIPSIF W.S. Sepane 64.15	First access end environ	Kest	瀌		Sommanahirunkhoun Corest	248,419,008						
50	Group 11	Lah Ke	PRF-LUFSIP G-S Sepone 07-10	Provide barbed wire	Kms	2		Phonesouk Shop	49,500,000	49,500,000	27-Jan-11	7-Feb-11	52,023,995	7 Feb-11	
ap (a	Group S Group 9	Tay Pha Bung	PRF-LUPSIF/W-S Sepone 05-10 PRF-LUFSIP/G-S Sepone 06-10	Rural access road upgrade Provide barbed wire	Kms Set	6.5		Sommanabounkhoun Const. Phonesouk Shop	141,750,000 47,000,000	141,750,000 47,000,000	27-Jan-11	6-Jan-11	153,258,675 49,141,951	7-Jan-11 8-Feb-11	Work On go
0	Group T	Vang Hai - Na Thône	PRF-LUPSIF/W-S/Sepone 04410	Found access road upgrade + pie cultient	Sint (28		Sommanabounkhoun Conrt.	155.397.500						Suip Spit
	Graup 3	Lah Keng	PRF-LUPSIF/W-8 Sepone 03-10	Rural access road upgrade	Kms	2.8		Lamsay Const.	\$4,504,000	84,804,000		5-Jan-11	95,492,916	5-Jan-11	
	Group 2	Keng Houa Pa Houay Chang Kao	PRF-LUPSIF/W-S Sepone 01-10 PRF-LUFSIP/W-S Sepone 02-10	Concrete bidge construction = pipe culvert Concrete weir system construction	Points Metres	49		Lathtanaphone Const, Noukham Const.	220,098,050 174,691,100	220,098,050 174,691,100		11-Feb-11 1-Jan-11	229,875,158 194,970,135	4-Feb-11	Work D

							Estimated Cost (LAK)	Bidding	Process		Contractor/Sup	lier Contract			Community (Contract	
Prov ince District	Koumban	Village	Project Code	Project Name	Unit	Size	Bidding	Bid Opening Date	Bid Evaluation Date	Contractor/Supplier's Name	Amount as Submitted	Amount as Corrected	Contract Awarded	Contract Signed Date	Amount	Contract Signed	Remark:
											(LAK)	(LAK)	(LAK)		(LAK)		<u> </u>
	1	A-Chieng Ngai	140810-AF-CICR-10-1	Irrigation canal system renovation	Metres	300	138,479,000	24-Feb-11	25-Feb-11	VS Const.	124,236,750	124,236,750	124,236,750	28-Mar-11	141,570,399	28-Mar-11	on goin
	2	Tang Ko	140811-AF-CICR-10-1	Irrigation canal system renovation	Metres	300	94,832,395	24-Feb-11	25-Feb-11	PuthThana Sunnaboth Co.	85,165,400	85,154,956	85,154,956	28-Mar-11	99,682,919	28-Mar-11	on goin
	3	A-Sok A-Mon Tai	140812-HL-CDCN-10-1 140812-AF-CRRU-10-1	Dispensary construction and renovation Rural road renovation	Building Metres	5.2	313,296,100 68,052,500	24-Feb-11 24-Feb-11	25-Feb-11 25-Feb-11	BTV Const. Saisana Const.	320,543,800 59,722,500	315,731,988 59,722,500	315,731,988 59,722,500	28-Feb-11 28-Feb-11	326,904,975 70,228,189	28-Mar-11 28-Mar-11	on goin on goin
mour			140812-AF-CRRU-10-1	Rural road renovation	Metres	0.2	1.070.634.477	9-Mar-11	9-Mar-11	VS Const.	956,990,500	957.032.500	957.032.500	25-Peb-11 25-Mar-11	967.871.838	28-Mar-11	on goin
S	4	Ta Lor Neua	140813-AT-CICR-10-1	Irrigation canal system renovation	Metres	300	258,555,760	24-Feb-11	25-Feb-11	Somphoumee Const.	238,541,690	222,110,990	222,110,990	20-Mar-11	251.161.427	28-Mar-11	on goin;
				Sub Total (1).		1,943,850,232			•	1,785,200,640	1.763.989.684	1.763,989,684		1.857.419.747		<u> </u>
	1	Phon Tan	140101-AF-CICR-10-1		Metres	2,500	823,034,500	28-Feb-11	2-Mar-11	Inthasith Const.	715,811,200	745,811,200	745,811,200	25-Mar-11	828,210,152	28-Jan-11	
	1			Inigation canal system construction		2,500						1 - C					on goin
	3	Pao & Koy Sao	140103-AF-CICR-10-1	Imigation system renovation	Place	1	267,580,000	14-Feb-11	15-Feb-11	Cha Lem Sub Const.	240,900,000	240,900,000	240,900,000	18-Mar-11	272,807,832	28-Jan-11	on goin
	5	Houay Sod / Houay Ton	140105-AF-DMRE-10-1	Irrigation dam construction	Metres	15	205,253,300	14-Feb-11	15-Feb-11	Lathsagaysy Const.	189,689,200	189,689,200	189,689,200	18-Mar-11	217,289,045	28-Jan-11	on goin
	6	Beng Sea Sat - Na Ter	140106-AF-CRRU-10-1	Rural road renovation	Kms	6	251,831,843	14-Feb-11	15-Feb-11	Thai Ker Const.	227,100,000	227,100,000	227,100,000	28-Mar-11	240,544,017	28-Jan-11	on goin
	-	Pah Nuam	140107-AF-CICR-10-2	Imigation canal system renovation	Metres	1,500	675,361,443	28-Feb-11	2-Mar-11	Keankham Phatthana Const.	559,327,070	617,847,070	617,847,070	25-Mar-11	687,856,155	28-Jan-11	on goin
E	ľ	Chan Thai	140107-AF-CICR-10-1	Imigation system renovation	Metres	1,500	276,432,300	28-Feb-11	2-Mar-11	Phone Paserth Const.	246,234,240	249,717,120	249,717,120	25-Mar-11	282,913,210	28-Jan-11	on goin
Salav		Chan Vong	140108-AF-CICR-10-2	Imigation canal system renovation	Metres	3,500	593,599,028	28-Feb-11	2-Mar-11	Keankham Phatthana Const	537,313,200	548,518,200	548,518,200	25-Mar-11	610,103,729	28-Jan-11	on goin
	8	Vang Ngowa	140108-AF-CICR-10-1	Irrigation canal system renovation			320,835,300	28-Feb-11	2-Mar-11	Keovilaithong Const.	306,413,500	306,474,350	306,474,350	25-Mar-11	343,855,494	28-Jan-11	on goin;
8		Nong Boun Hin	140108-AF-CICR-10-3	Irrigation system renovation	Kms	2	907,403,274	28-Feb-11	2-Mar-11	Lao Chalem Const	818,612,000	873,508,780	873,508,780	25-Mar-11	968,693,257	28-Jan-11	on goin;
Salar	10	Dan, Lem Pa	140110-AT-CRRU-10-1	Rural road renovation	Kms	9	272,320,753	14-Feb-11	15-Feb-11	Saisana Const.	238,920,000	238,920,000	238,920,000	25-Mar-11	252,364,017	28-Jan-11	on goin
	11	Nong Puk	140111-AF-WRRE-10-1	Imigation wier renovation	Metres	15	371,862,300	28-Feb-11	2-Mar-11	Lathsagaysy Const.	332,900,900	331,300,900	331,300,900	25-Mar-11	374,688,100	28-Jan-11	on goin
	13	Nong Boua - Na Pho Ngai	140113-AF-CRRU-10-1	Rural road + bridge renovation	Kms	25	770,838,267	28-Feb-11	2-Mar-11	Inthasith Const.	615,550,000	705,550,000	705,550,000	25-Mar-11	722,620,202	28-Jan-11	on goin
				Sub Total (2):		5,736,352,308				5,028,771,310	5,275,336,820	5,275,336,820		5,801,945,210		
	Ta Loung (1)	Crossing No. 15 Joravieng	140201-AT-CRRU-10-1	Rural road and bridge renovation	Kms	13	105,518,160	21-Feb-11	22-Feb-11	Sibounheang Const.	95,024,000	95,024,000	95,024,000	18-Mar-11	103,188,348	16-May-11	on goin
	Doup (2)	Pah Ngan Dao - Toum Ly Kao	140202-AT-CRRU-10-1	Rural road renovation	Kms	8	253,891,000	21-Feb-11	22-Feb-11	Sibounheang Const.	231,975,000	231,975,000	231,975,000	27-Mar-11	240,368,370	3-May-11	on goin
		Doup	140202-AF-CICR-10-1	Imigation canal system renovation	Metres	350	200,899,040	21-Feb-11	22-Feb-11	Mixai PhatThahna Const.	170,815,800	181,911,300	181,911,300	18-Mar-11	204,495,800	1-Apr-11	on goin
		Pah Joun Jem	140203-AF-CISM-10-2	Imigation system renovation	Metres	400	228,642,000	21-Feb-11 7- Mar-11	7-Mar-11	Champa Lao Const.	199,421,300	216,240,000	216,240,000	1-Apr-11	241,875,667	1-Apr-11	on goin
Aop	Joh (3)	Joh Hai	140203-AF-CISM-10-1	Imigation system renovation	Metres	1,000	195,294,592	21-Feb-11 7-	7-Mar-11	PuthThana Sunnaboth Co.	176,170,600	176,170,600	176,170,600	25-Mar-11	197,799,327	16-Apr-11	on goin
Ē		Pah Jou Done - Kah Jam	140203-AF-CRRU-10-1	Rural road renovation	Kms	15	352,420,425	Mar-11 7-Mar-11	7-Mar-11	Thai Ker Const.	317,420,000	334,820,000	334,820,000	28-Mar-11	342,831,667	3-May-11	on goin
		Pah Som - Thong Sah	140204-AF-CRRU-10-1	Rural road renovation	Kms	12	325,841,943	21-Feb-11	22-Feb-11	Daoheaung Song Const.	222,165,000	221,165,000	221,165,000	25-May-11	229,787,392	16-Apr-11	on going
	Pah Som (4)	Tong Ka Tai	140203-WS-CWSU-10-1	Spring gravity fed system renovation	Place	1	69,846,120	21-Feb-11	22-Feb-11	Xaiphet Shop	77,140,000	77,140,000	77,140,000	28-Mar-11	91,220,436	3-May-11	on goin
		-		Sub Total (3			1.732.353.280		-		1,490,131,700	1.534,445,900	1.534,445,900		1.651.567.007	-	

Annex 26: Sub-projects Procurement Monitoring Report- as of June 2011 (LUFSIP 3b)

27		Dakcheung	Dak Den - Dak Dor	150101-AT-RRUP-10-1	Rural road renovation	Kms		144,669,200	17-Feb-11 24- Feb-11 23- Mar-11 24- Apr-11 (Re- Bid)	24-Apr-11	VS Const.	131,570,000	190,729,600	190,729,600	30-May-11	204,266,080	2-Jun-11	on going
28	heung	Dak Ta Ock Yai	Dak Yang	150103-ATIRSC-10-1	Irrigation system, dam, water gate	Metres	36	393,962,167	1-Mar-11	1-Mar-11	VS Const.	356,186,500	420,886,500	420,886,500	30-Mar-11	469,288,449	30-May-11	on going
29	Dakeh	Tang Yemg	Prao - Tang Lu	150105-AT-RRUP-10-1	Rural road construction	Kms	6	177,907,100	17-Feb-11 24- Feb-11 23- Mar-11 24- Apr-11 (Re- Bid)	24-Apr-11	VS Const.	360,000,000	360,000,000	360,000,000	30-May-11	382,000,000	2-Jun-11	on going
					Sub Total (5):			716,538,467				847,756,500	971,616,100	971,616,100		1,055,554,529		
30	E	Chah Lae	Chah Lae	150203-AT-SUBC-10-1	Suspension bridge renovation	Metres	100	212,043,000	21-Feb-11	21-Feb-11	Lienphonexai Const.	191,262,000	191,262,000	191,262,000	1-Mar-11	204,762,000	1-Mar-11	on going
31	KahLue	Vang Pra Ngor	Vang Pra Ngor	150204-AT-RRUP-10-1	Access rural road construction	Kms	5.3	162,325,000	21-Feb-11 21- Mar-11 22- Apr-11 (Re- bid)	22-Apr-11	Keovilaithong Const.	161,850,960	161,850,960	161,850,960	30-May-11	173,943,508	2-Jun-11	on going
					Sub Total (6):			374,368,000				353,112,960	353,112,960	353,112,960		378,705,508		
32		Phon	Nong Bong	150304-AF-CISM-10-1	Irrigation system renovation	Metres	480	450,117,973	3-Mar-11	3-Mar-11	Mithsamphan Const.	413,205,684	413,205,684	413,205,684	25-Mar-11	458,658,308	5-Apr-11	on going
	Sekong Lahmam	1101	Hong Lai	150304-AF-CISM-10-2	Water tank construction	Metres	28	435,233,871	3-Mar-11	3-Mar-11	Thongkhant Const.	579,809,359	464,237,880	464,237,880	25-Mar-11	515,304,046	5-Apr-11	on going
34	Lab S	Done Chanh	Мо	150305-AF-CISM-10-1	Irrigation system renovation	Metres	487	145,361,072	23-Feb-11	24-Feb-11	VS Const.	145,363,750	145,363,750	145,363,750	30-Mar-11	161,353,762	5-Apr-11	Work Done
35 36		4	Kah Sung Kang	150306-WS-DRWE-10-1	Drill well constructionh	Point	8	145,998,667	23-Feb-11	24-Feb-11	Xaiphet Shop	149,883,600	149,883,600	149,883,600	24-Mar-11	166,883,600	5-Apr-11	on going
36		Chah Vik - Na Lai	Chah Vik	150308-WS-FDSY-10-1	Spring gravity fed system construction	Kms	2	166,069,974	23-Feb-11	24-Feb-11	Xaiphet Shop	171,621,800	171,621,800	171,621,800	24-Mar-11	186,621,800	5-Apr-11	on going
37 38		Tok Ong Keo	Chah Nam	150309-WS-FDSY-10-1	Spring gravity fed system construction	Kms	3	85,937,850	23-Feb-11	24-Feb-11	Xaiphet Shop	94,542,400	94,542,400	94,542,400	24-Mar-11	104,042,400	5-Apr-11	on going
38		Tok Olig Keo	Na Ver	150309-ED-LSCN-10-1	Lower secondary school construction	Classrooms	2	208,992,028	23-Feb-11	24-Feb-11	Keomanoxai Const.	199,050,110	199,050,110	199,050,110	24-Mar-11	212,550,110	5-Apr-11	on going
39		Houay Xay	Tha Teng Neau	150401-AF-WIER-10-1	Sub Total (7): Irrigation system construction	Metres	23	1,637,711,435 166,590,434	26-Feb-11	26-Feb-11	Irrigation and Rural Development	1,753,476,703 150,161,500	1,637,905,224 150,161,500	1,637,905,224 150,161,500	30-Mar-11	1,805,414,026 167,430,074	5-Apr-11	on going
40			Tha Teng Tai	150401-HL-HPCN-10-1	Dispensary extension and renovation	Rooms	1	115,744,226	26-Feb-11	26-Feb-11	Tong Khan Const.	88,219,140	106,658,242	106,658,242	25-Mar-11	113,158,243	5-Apr-11	on going
41		Kok Phoung Neu:	a Kok Poung Neau	150402-HL-DRCN-10-1	Nursing domirtory construction	Rooms	3	175,750,842	26-Feb-11	26-Feb-11	Kham Pou Const.	81,867,112	98,997,112	98,997,112	30-Mar-11	109,997,112	5-Apr-11	on going
42			Kah Peu	150403-WS-DRWE-10-1	Provide medical equipment Water supply / drill well construction (market)	Metres	30	76,753,730 75,253,854	29-Apr-11 26-Feb-11	11-May-11 26-Feb-11	Great Pharmed Corporation Co. Kham Pou Const.	73,433,425 79,868,700	73,433,425 79,868,700	73,433,425 79,868,700	11-May-11 30-Mar-11	93,868,700	5-Apr-11	on going on going
42 43 44		Kah Pee	Chah Laem Kao	150403-AF-WIER-10-1	Irrgation system construction (Houay Tid)	Kms	25.4	196,281,641	26-Feb-11 26-Feb-11	26-Feb-11	Thavysub Const.	182,234,850	182,234,850	182,234,850	28-Mar-11	202.280.685	5-Apr-11	on going
45	gu		Tok Lok / Kun Don	150404-AF-CISM-10-1	Reservior construction / renovation	Metres	152	297,826,541	26-Feb-11	26-Feb-11	Pha Bun Dant Const.	280,450,385	270,450,528	270,450,528	28-Mar-11	301,552,339	5-Apr-11	Work Done
46	Thatha	Choun La	Houay Tid / Yok Thong	150404-AF-CISM-10-2	Imigation canal construction / renovation	Metres	350	361,860,258	1-Mar-11 7- Mar-11 (Re- bid)	7-Mar-11	Thongkhant Const.	358,083,548	358,083,614	358,083,614	25-Mar-11	397,472,811	5-Apr-11	on going
47			Sedon Pah Lai	150404-AF-CISM-10-1	Inigation construction	Metres	400	235,000,000	26-Feb-11	26-Feb-11	Khoun Mee Xai Const.	190,560,803	190,560,802	190,560,802	25-Mar-11	212,475,295	5-Apr-11	Work Done
48		Pah Lay	Thon Noi		Irrgation wier system construction (Houay Thon)	Metres	22.4	204,785,349	26-Feb-11	26-Feb-11	VS Const.	184,395,500	184,395,500	184,395,500	30-Mar-11	205,600,984	5-Apr-11	on going
49		Done Sa	Nong Kun	150406-AF-WIER-10-1	Irrgation wier construction (Houay Dam)	Metres	23	230,381,483	26-Feb-11	26-Feb-11	VS Const.	207,963,500	207,963,500	207,963,500	30-Mar-11	231,879,304	5-Apr-11	on going
50			Thong Wai	150405-AF-WIER-10-1	Provide medical equipment			78,000,000	29-Apr-11	11-May-11	Great Pharmed Corporation Co.	73,433,425	73,433,425	73,433,425	11-May-11			on going
					Sub Total (8):			2,214,228,358				1,950,671,888	1,976,241,198	1,976,241,198		2,035,715,547		

51			Vong Vi Lay -						15-Feb-11 25-									[
		Vongvilay	Tah Oum	170502-AT-RRUP-10-1	Rural road + culvert construction	Kms	2.5	101,516,928	bid)	25-Feb-11	Saysana Const.	91,960,000	93,105,500	93,105,500	25-Mar-11	122,438,119	25-Mar-11	on going
52		Vongsomphan	Na Seuak	170503-AT-RRUP-10-1	Rural road + bridge renovation	Kms	5	310,531,075	15-Feb-11 25- Feb-11 (Re- bid)	25-Feb-11	Saysana Const.	277,460,000	277,460,000	277,460,000	25-Mar-11	299,909,375	25-Mar-11	on going
53	Phouvong	vongsompnan	Vong Som Phan	170503-AF-DAM-10-1	Irrigation dam construction			166,532,315	15-Feb-11 25- Feb-11 (Re- bid)	25-Feb-11	Som Chanh Const.	156,335,000	156,335,000	156,335,000	21-Mar-11	161,335,000	21-Mar-11	on going
54	E	Nam Kong	Chieng Hieng	170501-AT-MTLA-10-1	Elictrict line instrallation (low voltage)			85,073,575	15-Feb-11 25- Feb-11 (Re- bid)	25-Feb-11	Dath Lam Phone Const.	79,999,500	80,498,700	80,498,700	29-Mar-11	96,594,189	29-Mar-11	on going
55		Som Boun	Som Boun - Houay Keo	170504-AT-RRUP-10-1	Rural road + culvert renovation	Kms	5		15-Feb-11 25- Feb-11 (Re- bid)	25-Feb-11	VS Const.	264,950,000	264,950,000	264,950,000	25-Mar-11	281,529,471	25-Mar-11	on going
					Sub Total (9):			957,482,476	, i i i i i i i i i i i i i i i i i i i			870,704,500	872,349,200	872,349,200		961,806,154		
56		Ngai Meun Howa Meuang	Howa Meuang	170206-ED-PSCN-10-1	Dispensary renovation			28,714,458	28-Feb-11	2-Mar-11	Phosy Const.	84,810,785	88,487,769	88,487,769	1-Apr-11	98,662,743	22-Apr-11	on going
57		Ngai Say Khah Man	Ngai Say Khah Man	170206-ED-PSCN-10-1	Primary school construction			284,724,873	28-Feb-11	2-Mar-11	Phosy Const.	256,181,510	252,808,660	252,808,660	30-Mar-11	267,184,979	31-Mar-11	on going
58	18	Hom	Hom, Cham Pao, Kham Sung, Tum Mah Loey	170202-WS-DRWE-10-1	Drill well constructionh	Point	6	51,940,000	28-Feb-11 11- Apr-11 (re- bid)	11-Apr-11	Kab Pa Const.	79,690,000	79,690,000	79,690,000	16-May-11	94,999,890	26-Apr-11	on going
59	akkyxai	Thed Saban	Sa Phaw Thong		Irrigation canal construction	Metres	1,000	485,279,129	28-Feb-11	2-Mar-11	Lath Thanah Cost.	436,954,432	436,836,959	436,836,959	5-Apr-11	527,605,420		on going
60	Sama	Theu Sabah	Tha Hin	170201-AF-IRCC-10-1	Irrigation canal construction	Metres	5	755,127,827	28-Feb-11	2-Mar-11	Lath Thanah Cost.	686,603,717	683,603,717	683,603,717	5-Apr-11	751,964,089	26-Apr-11	on going
61	R	Lah Yao	Lah Yao	170204-HL-CDCN-10-1	Dispensary renovation			89,939,406	28-Feb-11	2-Mar-11	Khamdeng Const.	82,074,836	77,891,191	77,891,191	4-Apr-11	98,877,602	8-Apr-11	on going
62	Allepen	Lan 1ao	That Phok	170204-AF-IRCC-10-1	Inigation system construction			1,105,146,177	28-Feb-11	2-Mar-11	Lath Thanah Cost.	1,049,198,177	990,088,180	990,088,180	26-Apr-11	1,089,096,998	9-Apr-11	on going
63		Sok	Sock, Sok Kham	170206-ED-CDCN-10-1	Dispensary renovation			89,939,406	28-Feb-11	2-Mar-11	Khamdeng Const.	84,424,836	80,457,831	80,457,831	4-Apr-11	99,479,113	7-Apr-11	on going
	_				Sub Total (10):			2,890,811,276				2,759,938,293	2,689,864,307	2,689,864,307		3,027,870,834		
64		Ngai Meet Som Phan	Mith Som Phan, Tah Pak, Tha Duea	170301-WS-HPDW-10-1	Hand well construction	Point	20	420,100,000	7-Mar-11	7-Mar-11	Som Chanh Const.	380,750,000	395,750,000	395,750,000	4-Apr-11	408,308,221	18-Mar-11	on going
65		Som Poy Had Xay Sung	Som Puea	170303-WS-DRWE-10-1	Drill well constructions and renovation	Point	12	166,820,000	18-Feb-11	21-Mar-11	Kab Pa Const.	163,224,000	163,224,000	163,224,000	28-Mar-11	173,920,705	25-Mar-11	on going
66		Puy	Pouy - Chom Poy	170302-AT-RRUP-10-1	Rural road renovation	Kms	4.5	356,278,342	7-Mar-11 24- Mar-11 (Re- bid)	24-Mar-11	Bosaykham Const.	349,537,500	353,534,500	353,534,500	14-Apr-11	370,940,605	30-Mar-11	on going
67		Pak Bo	Pak Bo	170308-HL-DICN-10-1	Dispensary construction			187,181,389	18-Feb-11	21-Mar-11	Phosy Const.	240,215,922	222,314,149	222,314,149	16-Mar-11	233,113,180	21-Mar-11	on going
68	mxai	Рак во	Mai	170306-AG-IRCC-10-1	Inigation system construction			255,847,270	18-Feb-11	18-Feb-11	Som Chanh Const.	251,534,857	251,534,857	251,534,857	21-Mar-11	276,688,343	29-Mar-11	on going
69	Sana	Hin Lath	Houay Sah Nong	170306-AG-IRCC-10-2	Imigation system construction			1,060,134,398	7-Mar-11 24- Mar-11 (Re- bid)	24-Mar-11	VS Const.	947,359,207	981,073,454	981,073,454	1-Apr-11	1,079,180,799	29-Mar-11	on going
70		Ban Thae	Thae	170305-WS-LACT-10-1	School latrine construction	Rooms	2	31,412,056	18-Feb-11	21-Feb-11	Bo Say Kham Const	40,483,840	35,483,800	35,483,800	16-Mar-11	48,752,881	27-Mar-11	on going
71		Hin Lath	Mai	170306-HL-CDCN-10-1	Dispensary Yard renovation	Metres ²	1,000	89,939,406	7-Mar-11 18- Mar-11 (Re- bid)	18-Mar-11	Som Chanh Const.	99,944,540	99,944,540	99,944,540	1-Apr-11	114,458,206	29-Mar-11	on going
72		Ou Dom Souk	Had Xai Kham, Had Phi La, Oudomxai, Oudomsouk	170303-WS-DRWE-10-1	Drill well construction	Point	8	107,780,000	18-Feb-11	21-Mar-11	Kab Pa Const.	105,016,000	105,016,000	105,016,000	28-Mar-11	110,591,240	19-Mar-11	on going
					Sub Total (11):			2,675,492,861	-			2,578,065,866	2,607,875,300	2,607,875,300		2,815,954,180		

	Pa	Som Boun		Irrigation canal and dam construction	Metres	1,000	385,964,460	3-Mar-11	3-Mar-11	Bo Say Kham Const	362,187,150	361,953,150	361,953,150	14-Apr-11	421,051,154		on goir
Sanx ai	Nam Ngon	Dak Yae	170404-AT-RRUP-10-1	Rural road renovation	Kms	5	177,644,037	3-Mar-11 07- Apr-11 (re- bid)	7-Apr-11	Lamsay Const.	300,123,050	300,123,050	300,123,050	28-Apr-11	314,588,917	3-May-11	on goi
				Sub Total (12):			563,608,497				662,310,200	662,076,200	662,076,200		735,640,071		
	Phon Ngam	Sah Kae	170103-AT-IRCC-10-1	Irrigation system upgrade	Metres	200	161,391,801	23-Feb-11	23-Mar-11	Phone Xai Const.	119,318,922	119,319,335	119,319,335	24-Mar-11	152,687,119	21-Mar-11	on goi
	Pah Meuang	Had Sun	170102-WS-DRWE-10-1	Drill well construction	Points	4	\$1,410,000	23-Feb-11 10- Mar-11 8- Arp-11 (Re- bid)	8-Apr-11	Kab Pa Const.	54,640,000	54,640,000	54,640,000	25-Apr-11	83,757,983	25-Mar-11	on goi
	Pan Meuang	Vat That, Vat Loung, Sa Kae, Hath Sah Ti, Xai Si	170102-AF-CICR-10-1	Irrigation gateway construction	Hole	40	32,165,264	23-Feb-11 10- Mar-11 8- Arp-11 (Re- bid)	8-Apr-11	Phone Xai Const.	169,200,000	169,200,000	169,200,000	27-Apr-11	169,700,000	25-Mar-11	on goi
		Phon Xai	170101-AT-MTLA-10-1	Provide electrict transformer 50 KVA			50,000,000	23-Feb-11 10- Mar-11 8- Arp-11 (Re- bid)	8-Apr-11	Dath Lam Phone Const.	52,990,000	52,955,000	52,955,000	16-May-11	53,955,000	23-Mar-11	on goi
Xaysetha	Pho Sai	Na Phone Tan, Kaeng Ngai, Phok	170101-WS-DRWE-10-1	Drill well construction	Point	6	85,010,000	23-Feb-11 10 Mar-11 (Re- bid)	10-Mar-11	Kab Pa Const.	93,939,000	93,939,000	93,939,000	28-Mar-11	129,468,628	23-Mar-11	on go
		Keth Pho Xai - Phung Deng	170101-AT-CULV-10-1	Rural road + culvert renovation	Kms	15	94,821,340	23-Mar-11	23-Mar-11	Bo Say Kham Const	99,930,000	99,930,000	99,930,000	16-Mar-11	104,930,000	23-Mar-11	on go
	Ngai Oudom	Mak Kua, Poung Way, Don Ngewa	170103-AF-IRCC-10-1	Drill well construction	Point	6	\$1,410,000	23-Feb-11 10- Mar-11 8- Arp-11 (Re- bid)	8-Apr-11	Kab Pa Const.	79,996,700	79,996,700	79,996,700	25-Apr-11	92,266,663	27-Mar-11	on go
1				Provide medical equipment	Set			29-Apr-11	11-May-11	Great Pharmed Corporation Co.	32,667,950	32,667,950	32,667,950	11-May-11	32,667,950	30-Mar-11	Work I
	Xai Sa Ath	Sa Pown	170104-AT-SOSY-10-1	Water supply system renovation Provide solar electric power	Set	1	58,000,000	3-Jun-11	6-Jun-11	Sunlabob Renewable Energy	67,870,000	67,870,000	67,870,000	6-Jun-11	67,870,000	30-Mar-11	Don
		our own	170104-AT-CWBC-10-1	Wooden bridge construction	Metres	40		23-Feb-11 10- Mar-11 (Re- bid)	10-Mar-11	Som Chanh Const.	443,796,900	443,827,111	443,827,111	4-Apr-11	462,607,591	30-Mar-11	on go
				Sub Total (13):			993,208,405				1,214,349,472	1,214,345,096	1,214,345,096		1,349,910,934		
							22,436,005,595				21,294,490,032	21,559,157,989	21,559,157,989		23,477,503,747		

			Khoum Ban	Village	Contract No.	Project Name	Unit	I	Estimated Cost (LAK)	Bidding	Bidding Process			Contractor/Suplier Contract				Community Contract	
No.	Province	District						Size	Bidding	Bid Opening Date	Bid Evaluation Date	Contractor/Supplier's Name	Amount as Submitted	Amount as Corrected	Contract Awarded	Contract Signed Date	Amount	Contract Signed	Remarks
													(LAK)	(LAK)	(LAK)		(LAK)		
1 2 3 4 5 6 7		Houameuang		Soum Wan	PRF/Add.SDC/HP-HM/W-S/01-10	Primary school construction	Classroom	3	234,278,565	5-Apr-11	5-Apr-11	Cha Lern Sum Cont.	232,435,790	232,435,790	232,435,790		244,522,215		Work Done
2			Meuang Phem		PRF/Add.SDC/HP-HM/W-S/02-10	Tree nursery construction		1	104,050,000	5-Apr-11	5-Apr-11	MingKhamDeng Const.	103,300,100	103,300,100	103,300,100		109,250,100		Work Done
3		Viengthong	Buam Phad	Nam Naen	PRF/Add.SDC/HP-VT/W-S/01-10	Irrigation channel construction	Kms	11.5	225,497,291	4-Apr-11	4-Apr-11		224,139,840	224,139,840	224,139,840		235,812,487		Work Done
4			Viang Thong	Na Thouan	PRF/Add.SDC/HP-VT/G-S/02-10	Provide kindergarden furniture	Classroom	2	92,521,425	4-Apr-11		Thavyxai Const.	89,269,290	89,269,290	89,269,290		94,676,059		Work Done
5			Poun	Poun Kao	PRF/Add.SDC/HP-VX/W-S/01-10	Primary school construction	Classroom	3	232,244,850	7-Apr-11	7-Apr-11	Saiyaphin Const.	208,049,730	208,049,730	208,049,730		220,040,325		Work Done
6		Viengxay		Xieng	PRF/Add.SDC/HP-VX/W-S/02-10	Irrigation channel maintenance	Metres	3	64,801,410	7-Apr-11	7-Apr-11	Daovieng Const	58,772,700	58,772,700	58,772,700		62,873,290		Work Done
7			Home Tong	Ang Xang	PRF/Add.SDC/HP-VX/W-S/03-10	Dispensary construction	Classroom	3	176,127,915	7-Apr-11	7-Apr-11	SDC Const.	157,755,010	157,755,010	157,755,010		167,101,352		Work Done
8	Houaphanh		Sob Mone	Tah On Tai	PRF/Add.SDC/HP-XK/G-S/01-10	String gravity fed system upgrade (cable over pass lake)	Metres	290	12,953,650	6-Apr-11	6-Apr-11	Khoun Na Lee Shop	12,650,000	12,650,000	12,650,000		14,307,502		Work Done
10			Phone Tong	Phon Thong	PRF/Add.SDC/HP-XK/W-S/02-10	Primary school improvement	Classroom	2	18,793,305	6-Apr-11	6-Apr-11	Thavyxai Const.	18,423,200	18,423,200	18,423,200		20,355,869		Work Done
9			Sob Sane	Pieng Hom	PRF/Add.SDC/HP-XK/W-S/03-10	Primary school improvement	Classroom	2	19,748,305	6-Apr-11	6-Apr-11	Thang Kong Const.	19,464,000	19,464,000	19,464,000		21,441,669		Work Done
11		Alengkoi	Sob Pin	Sob Pin	PRF/Add.SDC/HP-XK/G-S/04-10	Provide dispensary equipment	Classroom	3	10,924,727	6-Apr-11	6-Apr-11	Thip Phom Vong Const.	10,871,350	10,871,350	10,871,350		12,433,248		Work Done
12			Lao Houng	Pieng Home	PRF/Add.SDC/HP-XK/W-S/05-10	Primary school construction	Classroom	2	202,438,462	6-Apr-11	6-Apr-11	Thang Kong Const.	204,237,820	204,237,820	204,237,820		214,823,926		Work Done
13			Phieng Sa	Kor Hai	PRF/Add.SDC/HP-XK/W-S/06-10	Primary school improvement	Classroom	4	27,065,479	6-Apr-11	6-Apr-11	Lieng Phone Xai Const.	26,876,000	26,876,000	26,876,000		29,198,457		Work Done
14			Phieng Sa	Nakaang	PRF/Add.SDC/HP-XK/W-S/07-10	Primary school improvement	Classroom	2	22,797,645	6-Apr-11	6-Apr-11	Lieng Phone Xai Const.	23,632,000	23,632,000	23,632,000		25,753,355		Work Done
10 9 11 12 13 14 15 16		Zamtai	Ka Sone	Pha Pherng	PRF/Add.SDC/HP-ZT/W-S/01-10	Primary school construction	Classroom	3	225,241,834	8-Apr-11	8-Apr-11	Bouth Mee Xai Const.	223,968,938	223,968,938	223,968,938		235,629,548		Work Done
16		Zamtai	Xieng Dee	Houay Lad	PRF/Add.SDC/HP-ZT/W-S/02-10	Primary school construction	Classroom	2	167,208,625	8-Apr-11	8-Apr-11	Dokkeo Const.	165,984,266	165,984,266	165,984,266		174,910,327		Work Done
17		Khoun Nonghad	Keo Sead	Than Neua	PRF/Add.SDC/XK-K/W-S/01-10	Primary school construction	Classroom	3	278,628,270	24-Mar-11	24-Mar-11	Laththanaphone Const.	303,102,611	303,102,611	303,102,611	2-Apr-11	312,684,000		Work Done
18			Nam Phan	Nam Phan	PRF/Add.SDC/XK-K/W-S/02-10	Secondary school construction	Classroom	3	292,227,252	24-Mar-11	24-Mar-11	Dokkeo Const.	323,402,900	323,402,900	323,402,900	2-Apr-11	332,984,289		Work Done
19			Pha Aen	Pha Aen	PRF/Add.SDC/XK-NH/G-S/01-10	Provide school fumiture	Classroom	2	18,624,000	21-Mar-11	21-Mar-11	Phoungsavanh Shop	18,220,000	18,220,000	18,220,000	3-Apr-11	18,796,000		Work Done
19 20 21 22 23 24			Kaen Pah Tou	Pa Hok	PRF/Add.SDC/XK-NH/G-S/02-10	Provide school fumiture	Classroom	2	18.624.000	21-Mar-11	21-Mar-11	Phoungsavanh Shop	18,220,000	18,220,000	18,220,000	3-Apr-11	18,796,000		Work Done
21	Xiengkhouang		Poung Seng	Xam York	PRF/Add.SDC/XK-NH/G-S/03-10	Provide school furniture	Classroom	2	18,624,000	21-Mar-11	21-Mar-11	Phoungsavanh Shop	18,220,000	18,220,000	18,220,000	3-Apr-11	18,796,000		Work Done
22			Keo Bone	Keo Bone	PRF/Add.SDC/XK-NH/W-S/04-10	Secondary school construction	Classroom	3	294,391,578	21-Mar-11	21-Mar-11	Thin Thong Const.	313,537,520	313,537,520	313,537,520	3-Apr-11	327,398,903		Work Done
23			Houay Lom	Houay Khang	PRF/Add.SDC/XK-NH/G-S/05-10	Provide school fumiture	Classroom	2	18.624.000		21-Mar-11	Phoungsavanh Shop	18,500,000	18,500,000	18,500,000	3-Apr-11	19,097,000		Work Done
24		Thathom	Pak Nyong	Pak Nyong	PRF/Add.SDC/XK-TT/W-S/01-10	Secondary school construction	Classroom	3	280,813,599	23-Mar-11		Ban Na Const.	310.645.100	310.645.100	310,645,100	1-Apr-11	324,924,275		Work Done
25		Long	Cha Lem Xay	Phone Sam Phan	PRF/Add.SDC/LNT-L/W-S/01-10	Primary school construction			169.880.847	30-Mar-11		Phoungchalem Const.	163,520,000	164,447,100	164,447,100	19-Apr-11	173,295,668	18-Apr-11	on going
26			Chong Kha	Phin Hor	PRF/Add.SDC/LNT-L/G-S/02-10	Animal fence construction (Provide barbed wire)			51,510,000	30-Mar-11	30-Mar-11	Kong Seng Shop	52,160,000	52,160,000	52,160,000	19-Apr-11	55,477,950		on going
27	LuangNamtha		Houay Keuang	Had Taw	PRF/Add.SDC/LNT-NL/S-S/01-10	Primary school construction			212,364,682	1-Apr-11	1-Apr-11	SouKhavong Const.	211,661,600	211,661,600	211,661,600	20-Apr-11	217,683,781		on going
28	-		Lao	SaLoy	PRF/Add.SDC/LNT-NL/W-S/02-10	Primary school construction			211,484,359	1-Apr-11	1-Apr-11	SouKhavong Const.	210,652,600	210,652,600	210,652,600	20-Apr-11	218,191,526		on going
28 29			Tha Keung	Sa Pim	PRF/Add.SDC/LNT-NL/W-S/03-10	Primary school construction			256,578,401	1-Apr-11	1-Apr-11	Maneevanh Shop	254,000,100	254,000,100	254,000,100	20-Apr-11	330,085,402		on going
30		ViengPhoukha	Pak Khan	Nam Kab Neua	PRF/Add.SDC/LNT-VPK/G-S/01-10	Animal fence construction (Provide barbed wire)			13,055,263	31-Mar-11	31-Mar-11	Mithsomphanh Const.	13,770,000	13,770,000	13,770,000	20-Apr-11	15,357,487		on going
31		Sepone		Kok Mak	PRF/Add.SDC/SVNK-SP/W-S/01-10	Provide Eduction Material	Schools	3	1	-	-	Education Printing Enterprise		-	11,942,000	8-Aug-11			
32			10		PRF/Add.SDC/SVNK-SP/W-S/02-10	Provide school furniture			187,803,473	30-Mar-11									on going
33	Savannakhet	Nong	2	Tha Loung	PRF/Add.SDC/SVNK-N/G-S/01-10	Animal fence construction (Provide barbed wire)			121,622,000	28-Mar-11	28-Mar-11	NahPhaHoungHieng Shop	131,400,000	131,400,000	131,400,000	22-Apr-11	138,178,000		on going
34			12	Bok	PRF/Add.SDC/SVNK-P/W-S/01-10	Secondary school construction			165,440,653	30-Mar-11	30-Mar-11	Savanh Const.	183,039,930	183,039,930	183,039,930	6-May-11	191,882,683	6-May-11	on going
35		Phin	15	Pah Ok, Pah Tong, Houay Sing	PRF/Add.SDC/SVNK-P/W-S/02-10	Birth delivery room construction			298,739,317	30-Mar-11	30-Mar-11	Daovone Const.	298,518,840	298,518,840	298,518,840	26-Apr-11	315,056,295	26-Apr-11	on going
36	~		4	Houay Phai	PRF/Add.SDC/CPS-SKM/G-S/01-10	Provide school fumiture			63,535,000	5-Apr-11	5-Apr-11	Somboun Furniture	59,875,000	59,875,000	59,875,000	10-May-11	59,875,000	11-May-11	on going
37	Champasack	Sukuma	6	Dong Nyang	PRF/Add.SDC/CPS-SKM/G-S/02-10	Provide school fumiture			95,011,500	5-Apr-11	5-Apr-11	Somboun Furniture	91,549,800	91,549,800	91,549,800	10-May-11	91,549,800	11-May-11	on going
									4,904,275,681				4,773,826,035	4,774,753,135	4,786,695,135		5,063,239,788		

Annex 27: Sub-projects Procurement Monitoring Report- as of June 2011 (SDC)

				Village		Project Name			Estimated Cost (LAK)	Bidding Process		Contractor/Suplier Contract Community Contra						ty Contract	
Nov ince	Provinc District	District	Khoum Ban		Contract No.		Unit	Size	Bidding	Bid Opening Date	Bid Evaluation Date	Contractor/Supplier's Name	Amount as Submitted	Amount as Corrected	Contract Awarded	Contract Signed	Amount	Contract Signed	Remarks I
													(LAK)	(LAK)	(LAK)	Date	(LAK)		
1		2	2	That Noy - Hang Phou Noy	PRF-GFDRR/W-NCB/Salavan/02-10	Rural road renovation	Kms	13	557,565,808	28-Feb-11	2-Mar-11	Inthasith Const.	452,000,000	510,500,000	510,500,000	28-Mar-11	524,317,832	28-Jan-11	on going
2	1	Salavan		Sa Pon - Chan	PRF-GFDRR/W-S/Salavan/04-10	Rural road renovation	Metres	5	283,558,133	14-Feb-11	15-Feb-11	Sasana Const.	248,600,000	248,600,000	248,600,000	18-Mar-11	262.044.017	28-Jan-11	on going
2	ő	S 9)	Se Node	PRF-GFDRR/W-S/Salavan/09-10	Bridge renovation (Se Node)	Metres	12	65,159,900	14-Feb-11	15-Feb-11	Pee Sa Const.	85,728,770	85,720,613	85,720,613	25-Mar-11	95,912,260	28-Jan-11	on going
4		1	12	Pak Pouy, Kok Ngai	PRF-LUFSIP/W-S/Salavan/12-10	Drill well renovation	Point	2	38,000,000	14-Feb-11 5-Apr-11 (re-bid)	5-Apr-11	VK Const	37,963,000	37,963,000	37,963,000	6-Apr-11	49,510,832	28-Mar-11	on going
						Sub Total (1):			944,283,841				824,291,770	882,783,613	882,783,613		931,784,941		
5	Salavan	K	Kah Leng	Na Hong Ngai	PRF-GFDRR/W-NCB/Toumlan/01-10	School renovation	Classrooms	5	472,071,046	3-Mar-11	3-Mar-11	BTV Const.	426,072,994	426,072,994	426,072,994	20-Mar-11	433,743,728	12-Feb-11	on going
6				Houay Deng - Tah Beng	PRF-GFDRR/W-S/Toumlan/02-10	Drill well renovation	Point	3	63,000,000	17-Feb-11	18-Feb-11	VK Co.	58,759,000	58,759,000	58,759,000	20-Mar-11	67,613,161	12-Feb-11	on going
7		K	Kok Mouang	Nong Daen - Sam Yaek Tah Veey	PRF-GFDRR/W-S/Toumlan/03-10	Rural road - bridge renovation	Kms	8	197,502,780	17-Feb-11 3-Mar-11 4- Apr-11 (re- bid)	4-Apr-11	Lao Chalem Const	172,417,000	172,417,000	172,417,000	7-Apr-11	180,087,734	29-Oct-11	on going
8	uelo	lan		Na Hong Noi - Sah No - Tah Nowa	PRF-GFDRR/W-8/Toumlan/04-10	Drill well renovation	Point	3	63,000,000	17-Feb-11	18-Feb-11	VK Co.	58,624,500	58,624,500	58,624,500	20-Mar-11	67,478,161	13-Feb-11	on going
9	Tom	Toumlan		Tah Yeb, Tah Vey	PRF-GFDRR/W-S/Toumlan/05-10	Drill well constructionh	Point	6	123,000,000	17-Feb-11	18-Feb-11	VK Co.	115,869,000	115,869,000	115,869,000	20-Mar-11	126,381,197	13-Feb-11	on going
10	-	Т	Fah Veuy	Tam Beng - Ha Vang Heua	PRF-GFDRR/W-S/Toumlan/06-10	Rural road renovation	Kms	10	127,889,900	17-Feb-11 3-Mar-11 4 Apr-11 (re- bid)	4-Apr-11	Lao Chalem Const	115,702,770	115,702,770	115,702,770	7-Apr-11	123,214,967	29-Oct-11	on going
11		т	Toum Lan	Kah Tao - Toum Lan	PRF-GFDRR/W-S/Toumlan/07-10	Drill well renovation	Point	8	162,000,000	17-Feb-11	18-Feb-11	VK Co.	150,492,000	151,644,000	151,644,000	20-Mar-11	163,314,734	15-Feb-11	on going
12 13					PRF-GFDRR/W-S/Toumlan/08-10	Patient house construction	Building	1	84,184,495	17-Feb-11		Daovaone Group	54,312,960	68,699,185	68,699,185	20-Mar-11	76,052,846	15-Feb-11	on going
13				Na Vieng Hong	PRF-GFDRR/W-S/Toumlan/09-10	Drill well renovation	Point	6	123,000,000	17-Feb-11	18-Feb-11	VK Co.	110,919,000	110,919,000	110,919,000	20-Mar-11	121,431,197	14-Feb-11	on going
14		P		No Doo - Na Mah Tong	PRF-GFDRR/W-S/Toumlan/10-10	Rural road - bridge renovation	Kms	5	190,117,771	17-Feb-11 3-Mar-11 4 Apr-11 (re- bid)	4-Apr-11	Lao Chalem Const	178,688,600	178,688,600	178,688,600	7-Apr-11	186,200,797	29-Oct-11	on going
						Sub Total (2):			1,605,765,992				1,441,857,824	1,457,396,049	1,457,396,049		1,545,518,522		
									2,550,049,833				2,266,149,594	2,340,179,662	2,340,179,662		2,477,303,463		

Annex 28: Sub-projects Procurement Monitoring Report- as of June 2011 (GFDRR)

Annex 29: PRF II Targetting

No.	Province	District							
1	Dhongcoly	Mai							
2	Phongsaly	Sumphan							
3		Nonghaed							
4	Viewelskewere	Mork							
5	Xiengkhouang	Khoune							
6		Thathome							
7		Huameung							
8		Zamtai							
9	Huanhan	Viengthong							
10	Huaphan	Xiengkhor							
11		Zamneua							
12		Viengxay							
13		Nalae							
14	Luangnamtha	Viengphoukha							
15		Long							
16		Parkbaeng							
17	Oudomxay	Baeng							
18		Namor							
19		Houn							
20		Ngar							
21		Phonexay							
22	Luangprabang	Parksaeng							
23		Phoukhoun							
24		Nambark							
25		Viengkham							
26		Nong							
27		Sepone							
28	Savannakhet	Vilaboury							
29		Phin							
30		Thaparngthong							
31		Lamarm							
32	Sekong	Kaleum							
33		Darkcheung							
34		Sanxay							
35		Sanamxay							
36	Attapeu	ТаОу							
37		Samoi							
38		Tomlan							